

MQS Interconnection for the Automotive Industry

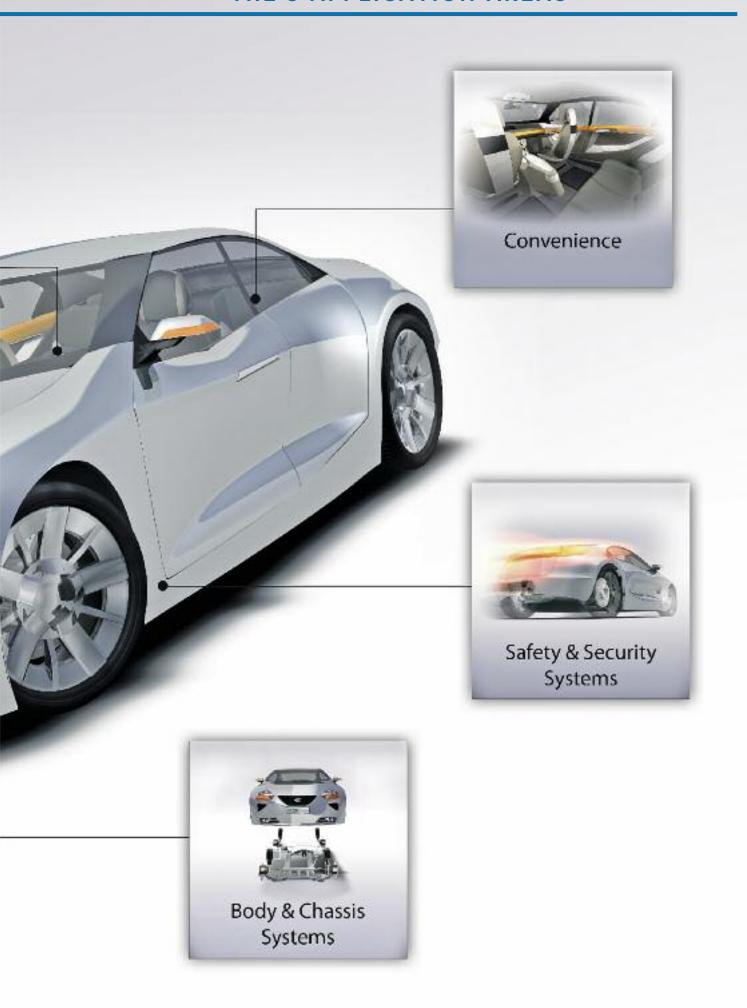




Systems



THE 5 APPLICATION AREAS





INNOVATIVE TECHNOLOGIES

TE Automotive - a business segment of TE Connectivity - follows the globalization goals of our customers, speeds up the integration of new technologies and enables our customers access to our vast product portfolio and services.

TERMINALS & CONNECTORS



TE Automotive offers a broad range of high quality terminals and connectors. Our electrical/electronic interconnection products and solutions are used to electrically and mechanically join wires and cables, printed circuit boards, integrated circuit packages and batteries. TE Automotive expanding capabilities include new copper and fiber-optic connectors, wires, cables/cable management systems that are designed to meet automotive industry demands. Our brands encompass the broadest range of connectors in the world, including high-density, high-speed designs for leading-edge communications equipment.

HYBRID & ELECTRIC MOBILITY SOLUTIONS



Complete the connections you need to safely, and reliably make hybrid and electric mobility a reality for everyone, everyday. With over 50 years experience in automotive, industrial and energy connectivity, TE is an expert in pushing innovation from one industry to the next. Our portfolio of AMP+ high voltage relays, resistors, AMP+ headers, connectors, IPT/APT and cable assemblies and vehicle charging solutions are designed to connect and protect electric distribution inside and outside of the vehicle.

CABLE ASSEMBLY SYSTEMS



TE Automotive is your partner for special cable assemblies.

We offer research and development capabilities, prototyping, samples as well as manufacturing facilities for special cable assemblies. This includes overmold technology, semi/fully automatic manufacturing, testing equipment and appliances for handling of high volume production.



SENSORS



Contact-less measuring eliminates interference effects, wear and tear, and provides increased reliability. TE Automotive, one of the largest technology providers for the automobile industry, offers contact-less sensors for a variety of applications.

As sensor manufacturer and processing partner, TE Automotive also provides project planning support for new sensor applications, assistance in the selection of the appropriate sensor technology for the respective application, and assistance with defining the corresponding mechanical, electrical and magnetic interface.

TE Automotive has a broad electro-mechanical portfolio that includes robust housing technologies, connector systems, and temperature stable designs based on foil and cable networks. This combination of technologies and experience ensures that reliable and cost effective sensor solutions are available for all application types.

INFOTAINMENT



TE Automotive is focused on providing the best in class infotainment technology to support high speed data communication in the automotive industry. Data communication based optical, coaxial as well as shielded electrical physical layers are supported by a wide product portfolio of Automotive grade connector systems.

Through a deep understanding of the technical properties and requirements of signal integrity and combined with our application knowledge both in the vehicle as well as in the logistics chain, TE Automotive is well positioned to offer the right solution for all current and next generation Infotainment Systems.

INDUCTIVE COIL SYSTEMS



TE Automotive is your source for interconnection technologies for automotive, truck and off-highway OEMs and Tier 1 suppliers. With our global design center in Belgium and manufacturing sites in all regions, TE Automotive's Inductive Coil Systems (ICS) group is ready to design your next-generation coil modules and provide local production support.

The ICS group maintains a leading market position in braking modules and other automotive coil applications. Through early involvement with you on your next design, TE Automotive can offer the benefits of miniaturization, design-in of

platform components and optimized process flow for your standard, hybrid and electric vehicle project needs.



"AT YOUR SERVICE"



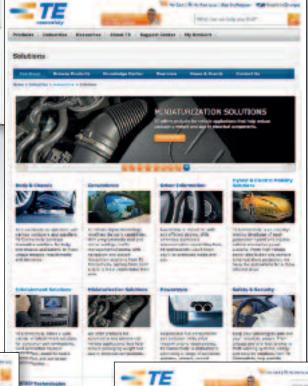
TE Automotive Online

The TE Automotive website is an innovative and interactive source for application information, product updates and technical solutions.

Please contact us at: www.te.com/automotive


TE Products

www.te.com/en/products/product-landing.html









Product and Machine Literature

TE Automotive offers a variety of product specific catalogs, brochures and high impact flyers to help better serve you!

For more information on literature for TE Automotive, please contact your local organization or go to

www.te.com/automotive

Product Information Center (PIC)

You can rely on TE Connectivity's PIC Team to provide you support for answers to your general information or technical questions in an efficient and effective manner.

To reach our PIC staff, please contact your local organization or see our Global Contacts page.

Please contact us at:

www.te.com/support-center/



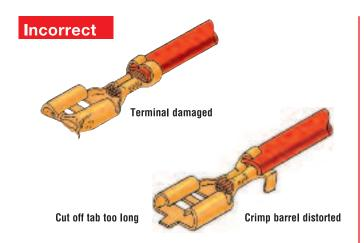
www.te.com

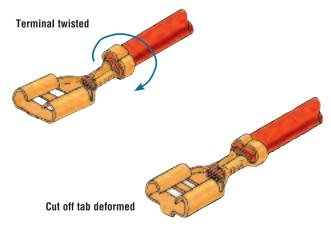
www.te.com/automotive

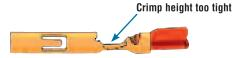
www.te.com/automotive/most



Quality Guidelines



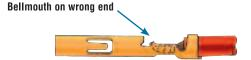








Conductor Brush protruding into terminal body



INSULATION CRIMP











securely held



Insulation is pierced and could damage conductor





Insulation legs are not closed

Insulation material is pierced





Insulation is not securely held Legs do not overlap

Insulation is over crimped

WIRE CRIMP

Incorrect applicator adjustment

Asymmetric crimp





Terminal feed incorrectly adjusted

Unacceptable formation excessive flash and/or cracks



Anvil and crimper not aligned or worn

Incorrect terminal/wire selection

Wire size too large



Crimp barrel does not close

Wire size too small



Legs too close to bottom of crimp. Insufficient deformation of strands, showing voids

Incorrect crimp height adjustment

Crimp height too loose



Insufficient deformation, showing voids

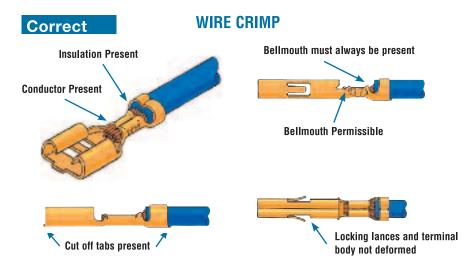
Crimp height too tight



Flash at under side of crimp, due to over crimping



Quality Guidelines



Correct selection of wire, terminal and applicator






Crimp barrel is closed, legs support each other

Sufficient gap between legs and bottom of crimp

All strands are equally distributed and deformed

INSULATION CRIMP

Correct Insulation Diameter, Applicator and Terminal







Insulation is securely held Crimp barrel closed

For double wire applications with different size wires always place wire with smallest outer diameter in the bottom







Insulation is securely held Legs overlap

/RAP OVER CRIMP

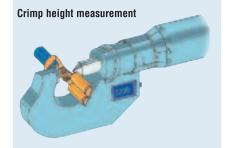




Insulation securely held Legs must pass each other

Test

WIRE CRIMP



Crimp heights and tolerances

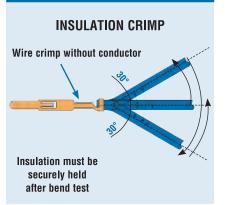
For crimp height tolerances for any given contact, please refer to the relevant application specification.

Examples:

Con- tact	Part No.	Wire Range (mm²)	Toler- ance (mm)	Appli- cation Spec.
MQS	962885 962886	0.2-0.5	±0.03	114-18025
JPT	927775	0.5-1.0	±0.05	114-18050
JPT	927773	1.5-2.5	±0.05	114-18050

Digital Crimp Height Micrometer (0.001 mm increments) acc. to DIN ISO 9001 Part No. 547203-1







IP Code (Elements and Significance acc. to IEC 60529 and DIN 40050)

1st Digit

Against Foreign Objects (incl. Dust)

1st Digit

Against Foreign Objects (incl. Dust)

0



Not protected.

5K



Dust protected.

1



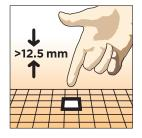
Protected against solid objects greater than 50 mm (ex. back of hand).

6K



Dust tight.

2



Protected against solid objects greater than 12.5 mm (ex. finger).

3



Protected against solid objects greater than 2.5 mm (ex. tool).

4



Protected against solid objects greater than 1.0 mm (ex. wire).



IP Code (Elements and Significance acc. to IEC 60529 and DIN 40050)

2nd Digit	Agair	nst Water	2nd Digit	Agair	st Water
0		Not protected.	5		Protected against jetting water.
1		Protected against vertically dripping water.	6	Part of the second of the seco	Protected against powerfully jetting water.
2	15°	Protected against dripping water when tilted up to 15°.	6K	The state of the s	Protected against powerfully jetting water with increased pressure (Automotive).
3	60°	Protected against spraying water (up to 60° inclination).	7		Protected against the temporary effects of immersion up to 1 meter.
4		Protected against splashing water.	8		Protected against continuous submersion agreed with customer, but more severe than code 7.
417		Protected against	017	ica	Protected against

high-pressure/

(Automotive).

steam-jet cleaning

Protected against

splashing water with

increased pressure.



Restriction on the use of Hazardous Substances (RoHS)

Restriction on the use of Hazardous Substances (RoHS)

At TE Connectivity, we're ready to support your RoHS requirements. We've assessed more than 1.5 million end items/components for RoHS compliance, and issued new part numbers where any change was required to eliminate the restricted materials. Part numbers in this catalog are identified as:

RoHS Compliant

Part numbers in this catalog are RoHS Compliant, unless marked otherwise.

These products comply with European Union Directive 2002/95/EC as amended 1 January 2006 that restricts the use of lead, mercury, cadmium, hexavalent chromium, PBB, and PBDE in certain electrical and electronic products sold into the EU as of 1 July 2006.

Note: For purposes of this Catalog, included within the definition of RoHS Compliant are products that are clearly "Out of Scope" of the RoHS Directive such as hand tools and other non-electrical accessories.

Non-RoHS Compliant

These part numbers are identified with a "♠" symbol. These products do not comply with the material restrictions of the European Union Directive 2002/95/EC.

5 of 6 Compliant

A "•" symbol identifies these part numbers. These products do not fully comply with the European Union Directive 2002/95/EC because they contain lead in solderable interfaces (they do not contain any of the other five restricted substances above allowable limits). However, these products may be suitable for use in RoHS applications where there is an application-based exception for lead in solders, such as the server, storage, or networking infrastructure exemption.

Note: Information regarding RoHS compliance is provided based on reasonable inquiry of our suppliers and represents our current actual knowledge based on the information provided by our suppliers. This information is subject to change. For latest compliance status, refer to our website referenced below.

Getting the information you need

Our comprehensive on-line RoHS Customer Support Center provides a forum to answer your questions and support your RoHS needs. A RoHS FAQ (Frequently Asked Questions) is available with links to more detailed information. You can also submit RoHS questions and receive a response within 24 hours during a normal work week. The Support Center also provides:

- Cross-Reference from Non-compliant to Compliant Products
- Ability to browse RoHS Compliant Products in our on-line catalog: http://www.te.com/commerce/alt/RohsAltHome.do
- Downloadable Technical Data Customer Information Presentation
- More detailed information regarding the definitions used above

So whatever your questions when it comes to RoHS, we've got the answers at http://www.te.com/customersupport/rohssupportcenter/





AWG Conversion Table (Average Value)

Conversion Tables

Most of the wire size ranges are mentioned in mm², as well as the insulation diameters which are in many cases only in mm's.

We therefore included the conversion tables on page X and page XI.

Please note that wire and insulation sizes are for guidance only.

Consult the customer drawing for precise detail.

AWG Code	Diameter (Inch)	Diameter (mm)	F (mm²)
000000	0.5800	14.733	170.0
00000	0.5165	13.13	135.0
0000	0.4600	11.684	103.8
000	0.4096	10.40	79.0
00	0.3648	9.27	67.5
0	0.3249 0.2893	8.25 7.34	53.4 42.2
1 2	0.2576	7.34 6.55	33.7
3	0.2294	5.82	26.6
4	0.2043	5.18	21.0
5	0.1819	4.62	16.9
6	0.1620	4.115	13.25
7	0.1443	3.66	10.25
8	0.1285	3.26	8.34
9	0.1144	2.90	6.6
10	0.1019	2.59	5.27
11	0.0907	2.30	4.15
12	0.0808	2.05	3.3
13	0.0720	1.83	2.63
14	0.0641	1.63	2.08
15	0.0571	1.45	1.65
16	0.0508	1.29	1.305
17	0.0453	1.14	1.01
18	0.0403	1.02	0.79
19	0.0359	0.91	0.65
20	0.0320	0.81	0.51
21	0.0285	0.72	0.407
22 23	0.0253 0.0226	0.64 0.57	0.32 0.255
23	0.0226	0.57 0.51	0.205 0.205
25	0.0201	0.455	0.203
26	0.0179	0.40	0.102
27	0.0142	0.36	0.102
28	0.0126	0.320	0.08
29	0.0113	0.287	0.0646
30	0.0100	0.254	0.0516
31	0.0089	0.226	0.04
32	0.0080	0.203	0.0324
33	0.0071	0.180	0.0255
34	0.0063	0.160	0.02
35	0.0056	0.142	0.0158
36	0.0050	0.127	0.0127
37	0.0045	0.114	0.01
38	0.0040	0.101	800.0
39	0.0035	0.089	0.0062
40	0.0031	0.079	0.0049
41 42	0.0028 0.0025	0.071 0.064	0.00395 0.00321
42 43	0.0025 0.0022	0.064 0.056	0.00321
44	0.0022	0.050	0.00246
45	0.00198	0.030	0.00180
46	0.00176	0.040	
47	0.00137	0.036	
48	0.00124	0.031	
49	0.00110	0.028	
50	0.00099	0.025	

FLK/FLR Cable

FLK and FLR stand for German DIN (72551) abbreviations.

FLK means:

In German:

- Fahrzeug Leitung Kunststoff In English:
- Vehicle Cable Plastic

FLR means:

In German:

- Fahrzeug Leitung Reduziert
- In English:
 Thin Walled Cable
- Thin walled Gable (reduced insulation thickness)

Remark: Starting from 0.03 mm² (AWG 32) a wire can be crimped.



Conversion Table - Inch/mm

Inch	0	0.001	0.002	0.003	0.004	0.005	0.006	0.007	0.008	0.009
0	0	0.0254	0.0508	0.0762	0.1016	0.1270	0.1524	0.1778	0.2032	0.2286
0.010	0.2540	0.2794	0.3048	0.3302	0.3556	0.3810	0.4064	0.4318	0.4572	0.4826
0.020	0.5080	0.5334	0.5588	0.5842	0.6096	0.6350	0.6604	0.6858	0.7112	0.7366
0.030	0.7620	0.7874	0.8128	0.8382	0.8636	0.8890	0.9144	0.9398	0.9652	0.9906
0.040	1.0160	1.0414	1.0668	1.0922	1.1176	1.1430	1.1684	1.1938	1.2192	1.2446
0.050	1.2700	1.2954	1.3208	1.3462	1.3716	1.3970	1.4224	1.4478	1.4732	1.4986
0.060	1.5240	1.5494	1.5748	1.6002	1.6256	1.6510	1.6764	1.7018	1.7272	1.7526 2.0066
0.070	1.7780	1.8034	1.8288	1.8542	1.8796	1.9050	1.9304	1.9558	1.9812	l
0.080	2.0320	2.0574	2.0828	2.1062	2.1336	2.1590	2.1844	2.2098	2.2352	2.2606
0.090	2.2860	2.3114	2.3368	2.3622	2.3876	2.4130	2.4384	2.4638	2.4892	2.5146
0.100	2.5400	2.5654	2.5908	2.6162	2.6416	2.6670	2.6924	2.7178	2.7432	2.7686
0.110	2.7940	2.8194	2.8448	2.8702	2.8956	2.9210	2.9464	2.9718	2.9972	3.0226
0.120	3.0480	3.0734	3.0988	3.1242	3.1496	3.1750	3.2004	3.2258	3.2512	3.2766
0.130	3.3020	3.3274	3.3528	3.3782	3.4036	3.4290	3.4544	3.4798	3.5052	3.5306
0.140	3.5560	3.5814	3.6068	3.6322	3.6576	3.6830	3.7084	3.7338	3.7592	3.7846
0.150	3.8100	3.8354	3.8608	3.8862	3.9116	3.9370	3.9624	3.9878	4.0132	4.0386
0.160	4.0640	4.0894	4.1148	4.1402	4.1656	4.1910	4.2164	4.2418	4.2672	4.2926
0.170	4.3180	4.3434	4.3688	4.3942	4.4196	4.4450	4.4704	4.4958	4.5212	4.5466
0.180	4.5720	4.5974	4.6228	4.6482	4.6736	4.6990	4.7244	4.7498	4.7752	4.8006
0.190	4.8260	4.8514	4.8768	4.9022	4.9276	4.9530	4.9784	5.0038	5.0292	5.0546
0.200	5.0800	5.1054	5.1308	5.1562	5.1816	5.2070	5.2324	5.2578	5.2832	5.3086
0.210	5.3340	5.3594	5.3848	5.4102	5.4356	5.4610	5.4864	5.5118	5.5372	5.5626
0.220	5.5880	5.6134	5.6388	5.6642	5.6896	5.7150	5.7404	5.7658	5.7912	5.8166
0.230	5.8420	5.8674	5.8928	5.9182	5.9436	5.9690	5.9944	6.0198	6.0452	6.0706
0.240	6.0960	6.1214	6.1468	6.1722	6.1976	6.2230	6.2484	6.2738	6.2992	6.3246
0.250	6.3500	6.3754	6.4008	6.4262	6.4516	6.4770	6.5024	6.5278	6.5532	6.5786
0.260	6.6040	6.6294	6.6548	6.6802	6.7056	6.7310	6.7564	6.7818	6.8072	6.8326
0.270	6.8580	6.8834	6.9088	6.9342	6.9596	6.9850	7.0104	7.0358	7.0612	7.0866
0.280	7.1120	7.1374	7.1628	7.1882	7.2136	7.2390	7.2644	7.2898	7.3152	7.3406
0.290	7.3660	7.3914	7.4168	7.4422	7.4676	7.4930	7.5184	7.5438	7.5692	7.5946
0.300	7.6200	7.6454	7.6708	7.6962	7.7216	7.7470	7.7724	7.7978	7.8232	7.8486
0.310	7.8740	7.8994	7.9248	7.9502	7.9756	8.0010	8.0264	8.0518	8.0772	8.1026
0.320	8.1280	8.1534	8.1788	8.2042	8.2296	8.2550	8.2804	8.3058	8.3312	8.3566
0.330	8.3820	8.4074	8.4328	8.4582	8.4836	8.5090	8.5344	8.5598	8.5852	8.6106
0.340	8.6360	8.6614	8.6868	8.7122	8.7376	8.7630	8.7884	8.8138	8.8392	8.8646
0.350	8.8900	8.9154	8.9408	8.9662	8.9916	9.0170	9.0424	9.0678	9.0932	9.1186
0.360	9.1440	9.1694	9.1948	9.2202	9.2456	9.2710	9.2964	9.3218	9.3472	9.3726
0.370	9.3980	9.4234	9.4488	9.4742	9.4996	9.5250	9.5504	9.5758	9.6012	9.6266
0.380	9.6520	9.6774	9.7028	9.7282	9.7536	9.7790	9.8044	9.8298	9.8552	9.8806
0.390	9.9060 10.1600	9.9314	9.9568	9.9822	10.0076	10.0330	10.0584	10.0838	10.1092	10.1346
0.400		10.1854	10.2108	10.2362	10.2616	10.2870	10.3124	10.3378	10.3632	10.3886
0.410	10.4140	10.4394	10.4648	10.4902	10.5156	10.5410	10.5664	10.5918	10.6172	10.6426
0.420	10.6680	10.6934	10.7188	10.7442	10.7696	10.7950	10.8204	10.8458	10.8712	10.8966
0.430	10.9220	10.9474	10.9728	10.9982	11.0236	11.0490	11.0744	11.0998	11.1252	11.1506
0.440	11.1760	11.2014	11.2268	11.2522	11.2776	11.3030	11.3284	11.3538	11.3792	11.4046
0.450	11.4300	11.4554	11.4808	11.5062	11.5316	11.5510	11.5824	11.6078	11.6332	11.6586
0.460	11.6840	11.7094	11.7348	11.7602	11.7856	11.8110	11.8364	11.8618	11.8872	11.9126
0.470 0.480	11.9380 12.1920	11.9634 12.2174	11.9888	12.0142 12.2682	12.0396 12.2936	12.0650 12.3190	12.0904 12.3444	12.1158 12.3698	12.1412 12.3952	12.1666 12.4206
0.480	12.1920	12.2174	12.2428 12.4968	12.2082	12.2936	12.5730	12.3444	12.3698	12.3952	12.4206
0.490	12.4460	12.4/14	12.4300	12.3222	12.34/0	12.3730	12.3304	12.0230	12.0432	12.0740
		0.001	0.002	0.003	0.004	0.005	0.006	0.007	0.008	0.009
Inch	0	0.001	0.002	0.003	0.004	0.000	0.000	0.007	0.000	0.009



Conversion Table – Inch/mm (continued)

Inch	0	0.001	0.002	0.003	0.004	0.005	0.006	0.007	0.008	0.009
0.500	12.7000	12.7254	12.7508	12.7762	12.8016	12.8270	12.8524	12.8778	12.9032	12.9286
0.510	12.9540	12.9794	13.0048	13.0302	13.0556	13.0810	13.1064	13.1318	13.1572	13.1826
0.520	13.2080	13.2334	13.2588	13.2842	13.3096	13.3350	13.3604	13.3858	13.4112	13.4366
0.530	13.4620	13.4874	13.5128	15.5382	13.5636	13.5890	13.6144	13.6398	13.6652	13.6906
0.540	13.7160	13.7414	13.7668	13.7922	13.8176	13.8430	13.8684	13.8938	13.9192	13.9446
0.550	13.9700	13.9954	14.0208	14.0462	14.0716	14.0970	14.1224	14.1478	14.1732	14.1986
0.560	14.2240	14.2494	14.2748	14.3002	14.3256	14.3510	14.3764	14.4018	14.4272	14.4526
0.570	14.4780	14.5034	14.5288	14.5542	14.5796	14.6050	14.6304	14.6558	14.6812	14.7066
0.580	14.7320	14.7574	14.7828	14.8082	14.8336	14.8590	14.8844	14.9098	14.9352	14.9606
0.590	14.9860	15.0114	15.0368	15.0622	15.0876	15.1130	15.1384	15.1638	15.1892	15.2146
0.600	15.2400	15.2654	15.2908	15.3162	15.3416	15.3670	15.3924	15.4178	15.4432	15.4686
0.610	15.4940	15.5194	15.5448	15.5702	15.5956	15.6210	15.6464	15.6718	15.6972	15.7226
0.620	15.7480	15.7734	15.7988	15.8242	15.8496	15.8750	15.9004	15.9258	15.9512	15.9766
0.630	16.0020	16.0274	16.0528	16.0782	16.1036	16.1290	16.1544	16.1798	16.2052	16.2306
0.640	16.2560	16.2814	16.3068	16.3322	16.3576	16.3830	16.4084	16.4338	16.4592	16.4846
0.650	16.5100	16.5354	16.5608	16.5862	16.6116	16.6370	16.6624	16.6878	16.7132	16.7386
0.660	16.7640	16.7894	16.8148	16.8402	16.8656	16.8910	16.9164	16.9418	16.9672	16.9926
0.670	17.0180	17.0434	17.0688	17.0942	17.1196	17.1450	17.1704	17.1958	17.2212	17.2466
0.680	17.2720	17.2974	17.3228	17.3482	17.3736	17.3990	17.4244	17.4498	17.4752	17.5006
0.690	17.5260	17.5514	17.5768	17.6022	17.6276	17.6530	17.6784	17.7038	17.7292	17.7546
0.700	17.7800	17.8054	17.8308	17.8562	17.8816	17.9070	17.9324	17.9528	17.9832	18.0086
0.710	18.0340	18.0594	18.0848	18.1102	18.1356	18.1610	18.1864	18.2118	18.2372	18.2626
0.720	18.2880	18.3134	18.3388	18.3642	18.3896	18.4150	18.4404	18.4658	18.4912	19.5166
0.730	18.5420	18.5674	18.5928	18.6182	18.6436	18.6690	18.6944	18.7198	18.7452	18.7706
0.740	18.7960	18.8214	18.8468	18.8722	18.8976	18.9230	18.9484	18.9738	18.9992	19.0246
0.750	19.0500	19.0754	19.1008	19.1262	19.1516	19.1170	19.2024	19.2278	19.2532	19.0240
0.760	19.3040	19.0734	19.3548	19.3802	19.4056	19.4310	19.4564	19.4818	19.5072	19.5326
0.770	19.5580	19.5834	19.6088	19.6342	19.6596	19.6850	19.7104	19.7358	19.7612	19.7886
0.770	19.8120	19.8374	19.8628	19.8882	19.9136	19.9390	19.9644	19.7336	20.0152	20.0406
0.790	20.0660	20.0914	20.1168	20.1422	20.1676	20.1930	20.2184	20.2438	20.2692	20.0400
0.800	20.3200	20.0314	20.1100	20.1422	20.1070	20.1930	20.4724	20.4978	20.5232	20.2340
0.810	20.5740	20.5994	20.6248	20.6502	20.6756	20.7010	20.7264	20.7518	20.7772	20.8026
0.820	20.3740	20.3994	20.0248	20.0302	20.0730	20.7010	20.7204	21.0058	21.0312	21.0566
0.830	21.0820	1	21.1328	21.1582	21.1836	21.2090	21.2344	21.2598	21.2852	21.3106
0.840	21.3360	21.1074 21.3614	21.1326	21.1302	21.4376	21.4630	21.4884	21.5138	21.5392	21.5646
1	21.5900			21.6662		21.7170	21.7424	21.7678	21.7932	l
0.850 0.860	21.8440	21.6154 21.8694	21.6408 21.8948	21.0002	21.6916 21.9456	21.7170	21.7424	22.0218	21.7932	21.8186 22.0726
0.870	21.8440	21.0094	21.0946	21.9202	21.9456	22.2250	21.9964	22.0218	22.0472	22.0726
0.870	22.0980	22.1234	22.1488	22.1742	22.1996	22.2250	22.2504	22.2758	22.5552	22.3266
1	l					l	l	l		l
0.890 0.900	22.6060 22.8600	22.6314 22.8854	22.6568 22.9108	22.6822 22.9362	22.7076 22.9616	22.7330 22.9870	22.7584 23.0124	22.7838 23.0378	22.8092 23.0632	22.8346 23.0886
0.910	23.1140	23.1394	23.1648	23.1902	23.2156	23.2410	23.2664	23.2918	23.3172	23.3426
0.920	23.3680	23.3934	23.4188	23.4442	23.4696	23.4950	23.5204	23.5458	23.5712	23.5966
0.930	23.6220	23.6474	23.6728	23.6982	23.7236	23.7490	23.7744	23.7998	23.8252	23.8506
0.940	23.8760	23.9014	23.9268	23.9522	23.9776	24.0030	24.0284	24.0538	24.0792	24.1046
0.950	24.1300	24.1554	24.1808	24.2062	24.2316	24.2570	24.2824	24.3078	24.3332	24.3586
0.960	24.3840	24.4094	24.4348	24.4602	24.4856	24.5110	24.5364	24.5618	24.5812	24.6126
0.970	24.6380	24.6634	24.6888	24.7142	24.7396	24.7650	24.7904	24.8158	24.8412	24.8666
0.980	24.8920	24.9174	24.9428	24.9682	24.9936	25.0190	25.0444	25.0698	25.0952	25.1206
0.990 1.000	25.1460 25.4000	25.1714	25.1968	25.2222	25.2476	25.2730	25.2984	25.3228	25.3492	25.3746
-		0.001	0.002	0 003	0.004	0.005	0 006	0.007	n nno	0.000
Inch	0	0.001	0.002	0.003	0.004	0.005	0.006	0.007	0.008	0.009





Page

MQS Interconnection		
Introduction	1-1	
Contact Systems		
Introduction	1-3	
NanoMQS		
Receptacle Contacts	1-4	
MQS		
Receptacle Contacts	1-5–1-9	
Pin Contacts	1-10	
Single Wire Seals and Sealing Plugs	1-11	54
MQS 1.5 mm		
Introduction	1-13	P
Receptacle Contacts	1-14	1.
Pin Contacts	1-15	
Single Wire Seals and Sealing Plugs	1-16	
		18-31110
Micro Power Quadlok		
Introduction	1-17	ETE
Receptacle Contacts	1-18	
Pin Contacts	1-19	
Single Wire Seals and Sealing Plugs	1-20	
Power Quadlok		
Receptacle Contacts	1-21	
Pin Contacts	1-22	
Single Wire Seals and Sealing Plugs	1-23	

THE PRODUCTS











✓	✓	✓	✓	√
✓	✓	/	✓	✓
		The state of the s		
✓	/	/	/	/
	/ /			
at the same of the				A HATT
1	✓	/	√	√
√	/	√	/	√
1	/	✓	√	1
				1
1	/	1	1	✓
1	✓	✓	1	√
1	/		1	✓
1	✓	1	✓	✓
	5	200		
1	√	/	/	√
1	✓	/	✓	✓
/		1	✓	✓
1	1	1	✓	✓
✓	✓	✓	✓	✓
✓	✓	✓	✓	✓
/	✓	✓	✓	✓



	Receptacle Housings	Pin Housings	Printed Circuit Board Headers
MQS Interconnection			
Introduction		2-1	
NanoMQS Top Latch Unsealed			
8 Positions Vertical / Right Angle	2-10	_	2-2/2-6
12 Positions Vertical / Right Angle	2-11	_	2-3/2-7
20 Positions Vertical / Right Angle	2-12	_	2-4/2-8
32 Positions Vertical / Right Angle	2-13	_	2-5/2-9
Unsealed MQS Housings			
2 Positions	3-2	3-3 – 3-4	_
3 Positions	3-5 – 3-8	3-9 – 3-10	3-11 – 3-15
4 Positions	3-16 – 3-20	3-21 – 3-24	3-25 – 3-28
5 Positions	3-29 – 3-30	3-31	-
6 Positions	3-32 – 3-39	3-40 – 3-43	3-44 – 3-53
8 Positions	3-54 – 3-57	3-58 – 3-59	3-60 – 3-62
9 Positions	-	3-63	-
10 Positions	3-64 – 3-67	_	3-68
12 Positions	4-1 – 4-6	4-7 / 4-14 /	4-8-4-13/4-15-4-20
14 Positions	4-21	4-22	-
16 Positions	4-23 - 4-24	4-25	4-26 - 4-28
18 Positions	4-29 – 4-32	4-33	4-34 - 4-46
20 Positions	4-47	4-48 – 4-50	4-51 – 4-52
22 Positions	5-1	- 1	300
24 Positions	5-2 – 5-4	-	5-5
26 Positions	5-6 – 5-10	5-11	5-12 - 5-17
28 Positions	5-18	- /	5-19 - 5-20
30 Positions	_	-	5-19 - 5-20
32 Positions	5-21 – 5-26	-	5-27 - 5-32
34 Positions	5-33	_	_
36 Positions	5-34	_	5-35 – 5-37
40 Positions	5-38 – 5-39	_	5-40 - 5-43
42 Positions	5-44	_	-
48 Positions	-	_	5-45
50 Positions	5-48	_	_

THE PRODUCTS











✓	✓	✓	✓	✓
/	√	√	✓	✓
√	✓	√	✓	√
✓	✓	/	/	✓
✓	1	/	1	1
	1	2		
1	1	1	1	1
1	/	/	1	1
1	/	1	1	✓
√	√	√	✓	✓
✓	✓	1	✓	1
✓	√	1	√	/
✓	√	1	✓	/
1	✓	/	✓	1
1	✓	1	1	√
1	✓			✓
/	✓	✓	✓	✓
1	1		1	✓
1	1	1	√	✓
✓	✓	✓	√	✓
✓	✓	✓	✓	✓
/		1	✓	✓
/	✓	√	✓	✓
/	✓	√	✓	✓
1	✓	✓	✓	✓
1	✓	✓	✓	✓
✓	✓	✓	✓	✓
✓	✓	✓	✓	✓
✓	✓	✓	✓	✓
✓	✓	✓	✓	✓
✓	✓	✓	✓	✓



		Receptacle Housings	Pin Housings	Printed Circuit Board Headers
MQS Interconnection				
Unsealed MQS Housings (continued)				
52 Positions		5-47	_	5-48
56 Positions		_	-	5-49 – 5-50
75 Positions		5-51	-	5-52
94 Positions		_	-	5-53
115 Positions		-	-	5-54
121 Positions		5-55	-	5-56
NanoMQS Sealed Housings				
2 Positions		6-1	_	_
4 Positions		6-2	_	_
2-6 Positions		6-3	_	_
8 Positions		6-4	_	-
Sealed MQS Housings				
2 Positions		6-5 - 6-8	6-9	
3 Positions		6-10 – 6-13	- 1	f
4 Positions		6-14 – 6-15	6-16 – 6-17	6-18 – 6-19
6 Positions		6-20 – 6-21	6-22	The same of the sa
8 Positions		6-23	- 10	700, -91103
30 Positions		7-1	- 1	
40 Positions		7-2 – 7-7	- 1	ESTE
60 Positions		7-5 – 7-7	- 1	
64 Positions		7-8 - 7-9	- 18	-
81 Positions		7-10 – 7-13	-	-
94 Positions		7-14 – 7-15	-	-
Application and Tooling	8-1 – 8-36			
Numerical Index	9-1 – 9–7			
Disclaimer and Trademarks	10-1			

THE PRODUCTS












<u>/</u>	✓ ✓	<i>J</i>	✓ ✓	<i>\</i>
✓	√	<i>y</i>	√	/
✓	√	/	/	✓
✓	/	/	/	/
√	1	1	/	1
5				
	1996			
1	√	/	1	1
1	/	/	/	/
/	1	<i>J</i>	/	/
1	1	√	/	1
/	1	/	/	/
1	1	1	1	1
1	1	✓	1	✓
/	1	/	√	✓
1	1		1	√
1	1	1	1	√
✓	/	/	/	/
/	1	<i>J</i>	1	√
/	/	1	<i></i>	/
✓	J	<i>J</i>	√	✓ ✓
V	V	V	V	V
	,			
✓	√	√	√	✓
		l .		



Engineering Notes





Introduction











MQS Interconnection offers high packing density, robust construction and highest functional requirements.



Product Description

The MQS interconnection combines the features of high packing density, robust construction and high functional requirements.

In spite of its miniaturized design, it fulfills all requirements for a contact system suitable for use in automobiles and covers a wide range of application sectors in both waterproof and non-waterproof areas.

The electrical contact is made by a square pin with an edge length of 0.63 mm. The receptacle contact has four contact points and the electrical contact is made with all four surfaces of the pin.


The special feature of the MQS contact is the separation of the main functions; the internal contact body provides all electrical and electromechanical functions, while the superimposed steel cantilever spring protects and retains the contact.

Application

The MQS contact is designed for electronic and electrical applications in motor vehicles, where vibration and mechanical stress can, in the long-term, affect the quality of conventional contact systems.



Engineering Notes





Introduction














With the design of the MQS interconnection in the centerline 2.54 mm, we developed a new automobile suitable contact system. The positive features of existing contact systems - high packing density and at the same time high load of current carrying capacity, robust design and safe handling - were consistently implemented. Consequently, the receptacle contact and pin contact are able to be inserted safely into the contact cavity and latch in with a clear click.

The receptacle contacts with four contact points on a 0.63 x 0.63 mm pin contact and reaches at this point a max. load of current carrying capacity of up to 7.5 A at 80 °C.

Based on the plug uniform base centerline of 2.54 mm, the MQS interconnection ranges from MQS and Micro Power Quadlok to Power Quadlok which can be subjected to more stress. With the whole number multiplication of the centerline from 2.54 mm, the circuit board designer achieves a high level of freedom on designing the layout.



Receptacle Contacts

Technical Features

Contact Material:

CuNiSi/CuSn

Surface Contact Area:

Tin plated: 0.8–2.2 μm Sn Silver plated: 1.8–5 μm Ag

Wire Size Range:

0.13-0.35 mm²

Current Carrying Capacity:

Up to 3 A at 90 °C

Temperature Range:

 $-40~^{\circ}\text{C}$... +105 $^{\circ}\text{C}$ (tin plated) -40 $^{\circ}\text{C}$... +170 $^{\circ}\text{C}$ (silver plated)

Cycles:

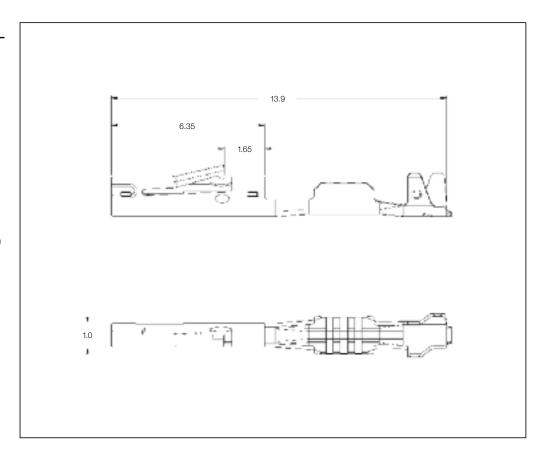
20 tin plated 50 silver plated

Application Specification:

114-18858

Product Specification:

108-94099



Receptacle Contacts

Wire Size	Insulation	Makadal				Part Numb	ers	
Range (mm²)	Diameter (mm)	Material and Finish	Strip Form	Package Quantity	Loose- Piece	Package Quantity	Applicator	Hand Tool with Die Set
	(mm)							
0.13-0.22	may 1.0	CuNiSi, silver plated	1-1703930-2	-	1-2112449-2	-		1976156-1
0.13-0.22	22 max 1.2 -	CuSn, tin plated	1-1703930-1	30-1 – 1-2112449-1 –	-	1970130-1		
0.35		CuNiSi, silver plated	2-1703930-2	-	2-2112449-2	- See Application	See Application	1070157.1
0.35	max 1.4	CuSn, tin plated	2-1703930-1	1 – 2-2112449-1	-	Specification	1976157-1	



Receptacle Contacts

Technical Features

Material

Contact: CuNiSi Pin Contact: Copper-Alloy Cantilever Spring: Stainless Steel

Contact Finish:

Pre-tin plated, silver plated, gold plated

Conductor Binding:

Crimp Technology/FFC

Wire Size Range:

0.08-0.75 mm² Single Wires (FLR)/AWG 18-22

Current Carrying Capacity:

Up to 7.5 A at 80 °C

Temperature Range:

- -40 °C ... +120 °C (tin plated) -40 °C ... +130 °C (silver plated)
- -40 °C ... +140 °C (gold plated)

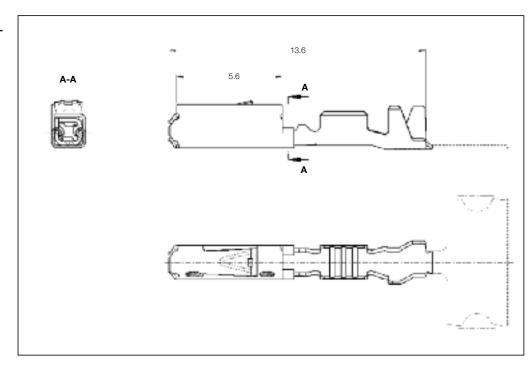
Centerline:

2.54 x 2.54 mm Standard 4.0 x 4.0 mm SWS Standard 4.0 x 3.5 mm SWS Staggered

Mating Cycles:

20 tin plated 20 silver plated

100 gold plated



Special Applications:

Inmoldable Pin Contact, Receptacle Contact, Receptacle Contact with Short Circuit Area

Table Drawings:

929454 (Receptacle Contact) 929453 (Pin Contact)

Application Specification:

114-18021 Standard 114-18025 SWS System

Product Specification:

108-18030

Extraction Tools:

Part No. **6-1579007-0** Clean Body Part No. 6-1579007-1 Standard

Standard Receptacle Contacts

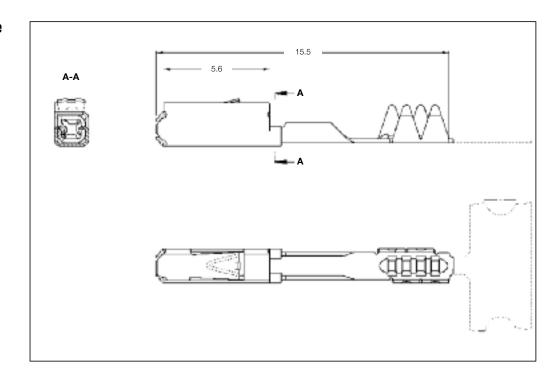
Wire Size	Insulatio	n Diameter				Part Numbers		
Range (mm²)	FLK (mm)	FLR (mm)	Material and Finish	Strip Form	Package Quantity	Applicator	Hand Tool	Die Set
0.14.0.00		0010	pre-tin plated	1355717-1	13,000	0454005	E0000E 1	F 4F70001 0
0.14–0.22	_	0.9–1.2	gold plated	1355717-5	13,000	2151265	539635-1	5-1578001-2
			pre-tin plated	5-928999-1	13,000			
0.25-0.35	-	0.9-1.6	gold plated	5-928999-5	13,000	2151493	539635-1	539682-2
			silver plated	5-928999-6	13,000			
			pre-tin plated	5-963715-1	10,000			
0.50-0.75	-	1.4-1.9	gold plated	5-963715-5	10,000	2151491	539635-1	3-1579001-5
			silver plated	5-963715-6	10,000			

Single Wire Sealing System

Wire Size	Insulation	n Diameter				Part Numbers		
Range (mm²)	FLK (mm)	FLR (mm)	Material and Finish	Strip Form	Package Quantity	Applicator	Hand Tool	Die Set
			pre-tin plated	5-962885-1	9,000			
0.25-0.35	-	0.9-1.6	gold plated	5-962885-5	9,000	2151104	539635-1	539685-2
			silver plated	5-962885-6	9,000			
			pre-tin plated	5-965906-1	9,000			
0.50-0.75	-	1.4-1.9	gold plated	5-965906-5	9,000	2151038	539635-1	5-1579001-1
			silver plated	5-965906-6	9,000			



MQS Flexible Flat Cable (FFC) Receptacle **Contacts**



MQS Flexible Flat Cable (FFC) Receptacle Contacts

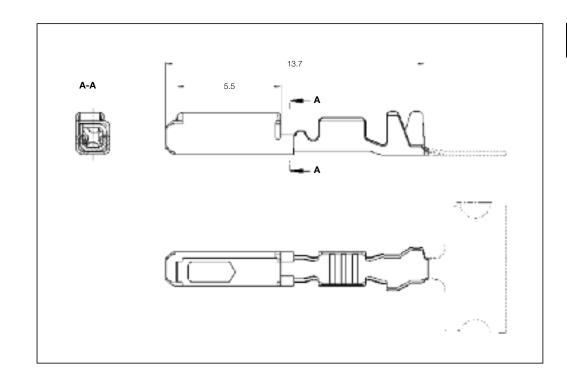
Wire Size	Insulation	Diameter			Part Numbers		
Range (mm²)	FLK (mm)	FLR (mm)	Material and Finish	Strip Form	Package Quantity	Applicator	Hand Tool with Die Set
-	-	-	pre-tin plated	929387-1	12,500	_	1579001-4
_	-	-	pre-tin plated	968987-1 **	14,000	_	1379001-4

Insertion and Extraction Tools are available upon request. They depend on the number of positions and the housing version.

^{*)} Depending on Foil **) Special Application: Short Components



MQS Clean Body Receptacle Contacts

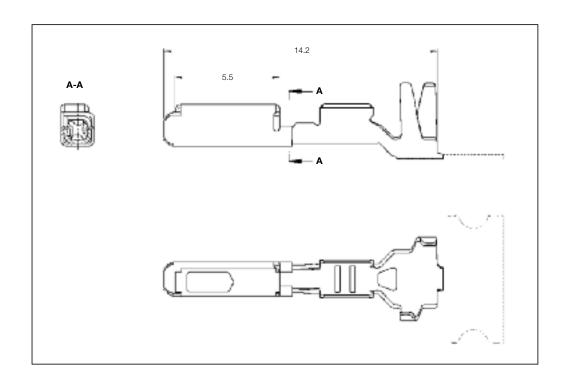


MQS Clean Body Receptacle Contacts

Wire Size	Insulatio	n Diameter				Part Numbers		
Range (mm²)	FLK (mm)	FLR (mm)	Material and Finish	Strip Form	Package Quantity	Applicator	Hand Tool	Die Set
			pre-tin plated	5-968220-1	12,000			
0.20-0.35	-	0.9-1.6	gold plated	5-968220-5	12,000	2151493	539635-1	539682-2
			silver plated	968220-6	12,000			
			pre-tin plated	5-968221-1	10,000			
0.50-0.75	-	1.4-1.9	gold plated	5-968221-5	10,000	2151491	539635-1	3-1579001-5
			silver plated	968221-6	10,000			



MQS Clean Body Receptacle Contacts



MQS Clean Body Receptacle Contacts with Single Wire Sealing System

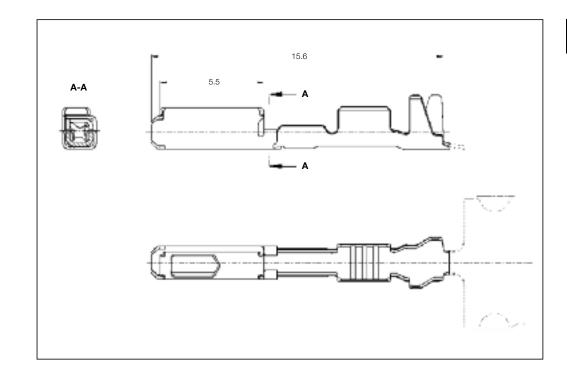
Wire Size	Wire Size Range		Insulation		Part Numbers				
(mm²)	(AWG)	Diameter (mm)	Material and Finish	Strip Form	Package Quantity	Applicator	Hand Tool		
0.50-0.75	_	1.4–2.0	pre-tin plated	1703032-1	8,500	on request	_		
0.30-0.73	_	1.4-2.0	gold plated	1703032-5	8,500	orriequest			

MQS Clean Body Receptacle Contacts for AWG

Wire Size	Wire Size Range		Insulation		Part Numbers				
(mm²)	(AWG)	Diameter (mm)	Material and Finish	Strip Form	Package Quantity	Applicator	Hand Tool		
0.79–1.00	18	1.4–2.0	pre-tin plated	1719532-1	10,000		2151775		
0.79-1.00	10	1.4-2.0	gold plated	1719532-5	10,000	-	2151775		
0.20.0.50	20 . 22	1.50–1.85	pre-tin plated	1719545-1	10,000		2151776		
0.32-0.32	0.32-0.52 20+22		gold plated	1719545-5	10,000	_	2131776		



MQS Clean Body Receptacle Contacts with Short Circuit Area



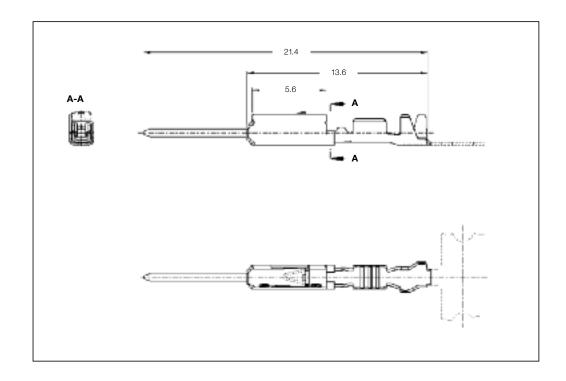
MQS Clean Body Receptacle Contacts with Short Circuit Area

Wire Size	Insulation	n Diameter	Makadal	Part Numbers				
Range (mm²)	FLK (mm)	FLR (mm)	Material and Finish	Strip Form	Package Quantity	Applicator	Hand Tool	Die Set
0.20-0.35	-	0.9–1.6	gold plated	5-1241918-1	13,000	2151493	539635-1	539682-2
0.50-0.75	-	1.4–1.9	gold plated	5-1241920-1	10,000	2151491	339033-1	559062-2



Pin Contacts

Pin 0.63 x 0.63 mm, Mates with MQS



Standard Pin Contacts

Wire Size	Wire Size Insulation Dia					Part Numbers		
(mm-)	FLK (mm)	FLR (mm)	Material and Finish	Strip Form	Package Quantity	Applicator	Hand Tool	Die Set
0.14-0.22		0.9–1.2	pre-tin plated	1355719-1	13,000	0151005	539635-1	5-1579001-2
0.14-0.22	_	0.9-1.2	gold plated	1355719-2	13,000	2151265	559655-1	3-13/9001-2
0.25-0.35		0.9–1.6	pre-tin plated	6-928918-1	13,000	2151493	539635-1	539682-2
0.25-0.55	_	0.9-1.0	gold plated	6-928918-2	13,000	2131493	539635-1	539682-2
0.50-0.75		1.6–1.9	pre-tin plated	5-963716-1	10,000	2151491		
0.50-0.75	_	1.0-1.9	gold plated	5-963716-2	10,000	2131491	_	_

Single Wire Sealing System

Wire Size	Wire Size Insulation I		Matadal			Part Numbers		
(mm²)	FLK (mm)	FLR (mm)	Material and Finish	Strip Form	Package Quantity	Applicator	Hand Tool	Die Set
0.25-0.35		0.9–1.6	pre-tin plated	5-962886-1	10,000	2151104	539635-1	539685-2
0.25-0.35	_	0.9-1.6	gold plated	5-962886-2	10,000	2151104	539635-1	339063-2
0.50-0.75		1.6–1.9	pre-tin plated	5-965908-1	10,000	2151038	539635-1	5-1579001-1
0.50-0.75 -		1.0-1.9	gold plated	5-965908-2	10,000	2131030	339033-1	J-137 9001-1

MQS Flexible Flat Cable (FFC) Pin Contacts

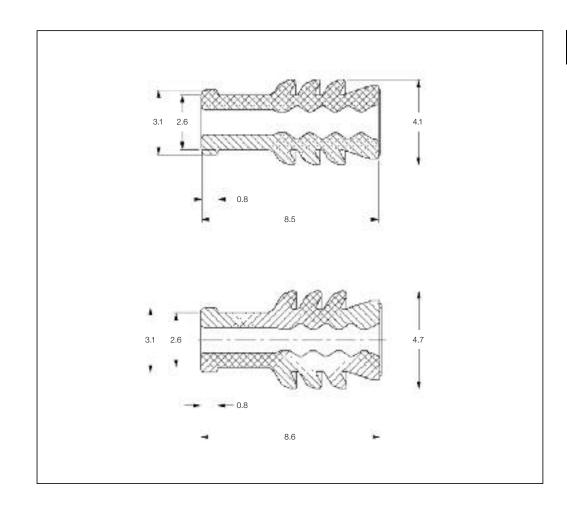
Wire Size	Insulation	Diameter				Part Number	s	
Range (mm²)	FLK (mm)	FLR (mm)	Material and Finish	Strip Form	Package Quantity	Applicator	Hand Tool	
_	-	-	pre-tin plated	1452128-1	13,000	-	**	

^{**)} Part No. **2-1579004-9** Copper 35–100 μ m, Foil 130–260 μ m Part No. **3-1579004-0** Copper 100–200 μ m, Foil 270–380 μ m



Single Wire Seals and Sealing Plugs

Single Wire Seals and Sealing Plugs for MQS



Cavity Diameter 3.45 mm


Insulatio	n Diameter			Davidson.
FLK (mm)	FLR (mm)	Color	Part Number	Package Quantity
-	0.9–1.3	Yellow	967067-2	20,000
_	1.4–1.9	Green	967067-1	20,000
Sealir	ng Plug	Blue	967056-1	5,000

Cavity Diameter 4.0 mm

Insulation Diameter				Deelsess	
FLK (mm)	FLR (mm)	Color	Part Number	Package Quantity	
-	0.9–1.3	Gray	963142-2	20,000	
-	1.4–1.9	Black	963142-1	20,000	
Sealir	ng Plug	White	963143-1	20,000	



Engineering Notes





Introduction

Technical Features

Material

Contact: CuNiSi Pin Contact: Copper-Alloy Cantilever Spring: Stainless Steel

Contact Finish: Tin plated

Conductor Binding: Crimp Technology

Wire Size Range: 0.35 mm² up to 0.5 mm² 0.75 mm² up to 1.5 mm²

Current Carrying Capacity: Up to 10 A at 80 °C

Temperature Range:

-40 °C ... +120 °C (tin plated)

Centerline:

- 3.5 x 2.54 mm (unsealed)
- 4.0 x 4.0 mm (wire size equal or less than 0.75 mm², sealed)
- 4.5 x 4.5 mm (wire size 1.0-1.5 mm², sealed)

Mating Cycles: 20 tin plated

Special Applications:

Receptacle Contact Clean Body

Extraction Tool:
Part No. 6-1579007-2

Table Drawings: 1241611 1241612 (Clean Body)

1452079

Product Specification: 108-18030

Application Specification: 114-18286














Product Description

Next to the well known MQS contact, we offer an additional MQS 1.5 mm contact.

Available as male and female receptacle. The new terminal absolutely supplements the product range. All the advantages are designed in.

It is suitable for sealed and unsealed applications. Single wire sealing or the clean body version can give you high ability on the connector design.

In combination with the MQS, Micro Power Quadlok and Power Quadlok you have the benefit to have the secondary locking on a common level.

Mounting and dismountig of the terminals still ensures the retention function. On the pin header side you can use a pin with higher rigidity.

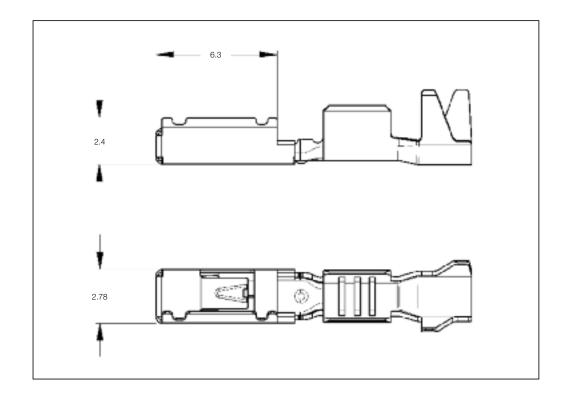
With the two piece design electrical and mechanical functions are separated. Polarization and the two independent lockings bring together a safe and easy handling at the harness maker.

The normal contact force achieves without assisting cantilever spring. Four independent contact points assure a perfect current carry which you can use to contact stamped lead frames.



Receptacle Contacts

Receptacle 1.5 x 0.63 mm, Mates with MQS 1.5



Standard Receptacle Contacts

Wire Size Range (mm²)	Insulation Diameter				Part Numbers					
	FLK (mm)	FLR (mm)	Material and Finish	Strip Form	Package Quantity	Applicator	Hand Tool	Die Set		
0.35-0.50	-	1.1–1.6	tin plated	1355556-1	11,000	2151252	539635-1	539692-2		
0.75-1.50	_	1.7–2.4	tin plated	1355553-1	8,500	2151066				

Single Wire Sealing System

Wire Size Range (mm²)	Insulation Diameter			Part Numbers					
	FLK (mm)	FLR (mm)	Material and Finish	Strip Form	Package Quantity	Applicator	Hand Tool	Die Set	
0.35-0.50	-	1.1–1.6	tin plated	1241603-1	8,500	2151035	539635-1	539693-2	
0.75-1.50	-	1.7-2.4	tin plated	1241605-1	8,500	2151575			

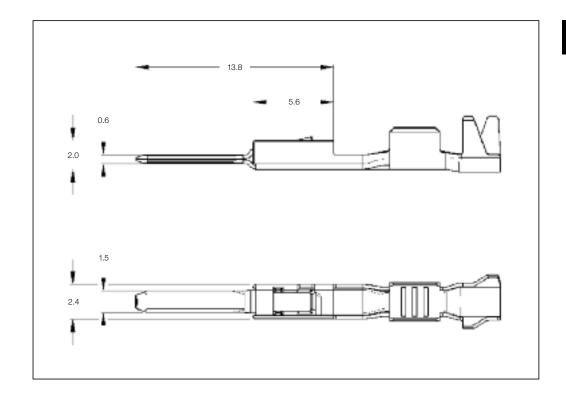
Clean Body

Wire Size Range (mm²)	Insulation Diameter			Part Numbers					
	FLK (mm)	FLR (mm)	Material and Finish	Strip Form	Package Quantity	Applicator	Hand Tool	Die Set	
0.35-0.50	-	1.1–1.6	tin plated	1452158-1	12,000	2151252	539635-1	539692-2	
0.75-1.50	-	1.7-2.4	tin plated	1241608-1	8,500	2151066			



Pin Contacts

Pin 1.5 x 0.63 mm, Mates with MQS 1.5



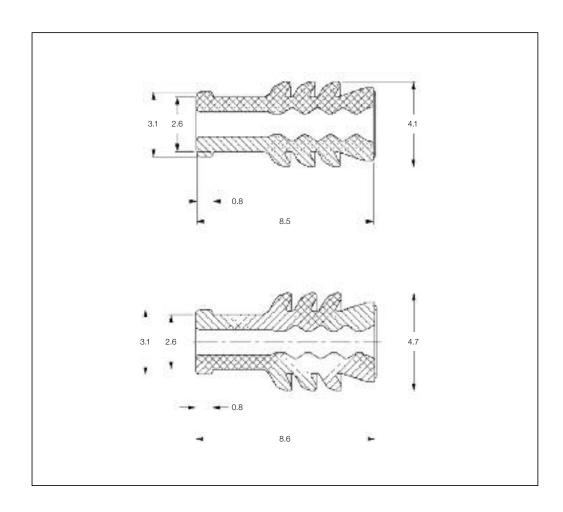
Standard Pin Contacts

Wire Size	Insulation Diameter				Part Numbers						
Range (mm²)	FLK (mm)	FLR (mm)	Material and Finish	Strip Form	Package Quantity	Applicator	Hand Tool	Die Set			
0.35-0.50	-	1.1–1.6	tin plated	1-1452350-1	13,000	2151252	339635-1	539692-2			
0.75-1.50	-	1.7–2.4	tin plated	1-1452058-1	8,000	2151066	339035-T	009092-2			



Single Wire Seals and Sealing Plugs

Single Wire Seals and Sealing Plugs for MQS 1.5



Cavity Diameter 3.6 mm

Insulatio	n Diameter			Dookogo	
FLK (mm)	FLR (mm)	Color	Part Number	Package Quantity	
-	1.1–1.3	Yellow	967067-2	20,000	
-	1.4–1.9	Green	967067-1	20,000	
Sealir	ng Plug	Blue	967056-1	5,000	

Cavity Diameter 4.0 mm

Insulation Diameter				Package	
FLK (mm)	FLR (mm)	Color	Part Number	Quantity	
-	1.1–1.3	Gray	963142-2	20,000	
-	1.4–1.9	Black	963142-1	20,000	
-	1.9–2.4	Black	963142-1	20,000	
Sealing Plug		White	963143-1	20,000	



Introduction











The contact system is designed for electronic and electrical applications in motor vehicles, where vibration and mechanical stress can, in the long-term, affect the quality of conventional contact systems.



Product Description

Resting upon the standard centerline 2.54 mm Micro Power Quadlok enlarges the MQS contact family in the centreline 5.08 of average and Power Quadlok in the centerline 7.62 of the high capacity. The product family allows a space saving combination of signal- and high current contacts and provides through the standard contact size for a flexible system structure.

The contact system is designed for electronic and electrical applications in motor vehicles, where vibration and mechanical stress can, in the long-term, affect the quality of conventional contact systems.



Receptacle Contacts

Technical Features

Material

Receptacle Contact: CuNiSi Tab Contact: CuSn

Cantilever Spring: Stainless Steel

Contact Finish:

Tin plated, selective gold plated, Paladium Nickel plated

Wire Size Range:

- $> 0.35 0.5 \text{ mm}^2$
- $>0.5-1.0 \text{ mm}^2$
- $>1.0-2.5 \ mm^2$ stranded cable (FLR)

Current Carrying Capacity:

34 A (20 °C) 25 A (80 °C)

Temperature Range:

-40 °C ... +130 °C (tin plated) -40 °C ... +150 °C (gold plated)

Centerline

Standard: 5.08 x 5.08 mm Single Wire Sealing System: 7.0 x 7.0 mm

Extraction Tool:

Part No. 6-1579007-3

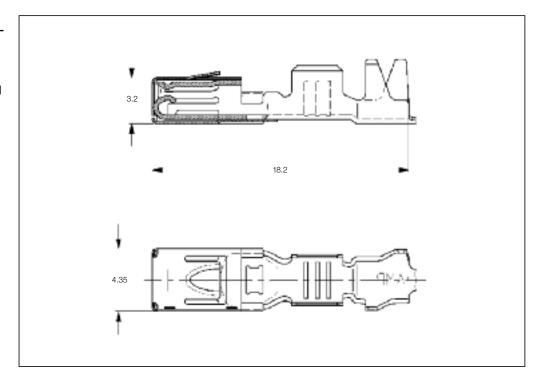


Chart Drawings

Receptacle Contact: 1355934 1355933 Tab Contact:

Product Specification:

108-18476-1

Application Specification:

114-18141-1

Standard Receptacle Contacts

Wire Size	Insulation Diameter				P	art Numbers		
Range (mm²)	FLK (mm)	FLR (mm)	Material and Finish	Strip Form	Package Quantity	Applicator	Hand Tool	
0.35–0.5		1.2–1.6	tin plated	968678-2	5,000	2151045	539711-1	
	_	1.2-1.0	gold plated	968678-5	5,000	2151045		
>0.5–1.0		1.7–2.1	tin plated	968074-2	5,000	2151039	58589-1	
>0.5-1.0	_	1.7-2.1	gold plated	968074-5	5,000			
. 1 0 0 5		0.0.00	tin plated	968075-2	4,000	0151067	E0E00 1	
>1.0–2.5	_	2.2–3.0	gold plated	968075-5	4,000	2151067	58590-1	
4.0	_	3.4-3.7	tin plated	1355950-2	3,000	2151051	_	

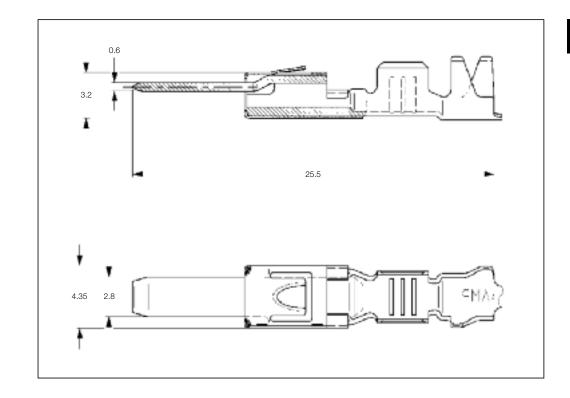
Single Wire Sealing System

Wire Size	Insulation Diameter			Part Numbers				
Range (mm²)	FLK (mm)	FLR (mm)	Material and Finish	Strip Form	Package Quantity	Applicator	Hand Tool	
0.35–0.5 –		1.2–1.6	tin plated	968680-2	3,300	2151692	539712-1	
	_	1.2-1.0	gold plated	968680-5	3,300	2151692	JJ971Z-1	
		- 1.7–2.1	tin plated	968119-2	3,000	2151556	58591-1	
>0.5–1.0	-		gold plated	968119-5	3,000			
			Paladium nickel plated	968119-4	_			
1005		0000	tin plated	968120-2	3,000	2151577		
>1.0–2.5	_	2.2–3.0	gold plated	968120-5	3,000	21010//	_	



Pin Contacts

Pin 2.8 x 0.63 mm, Mates with Micro Power Quadlok



Standard Pin Contacts

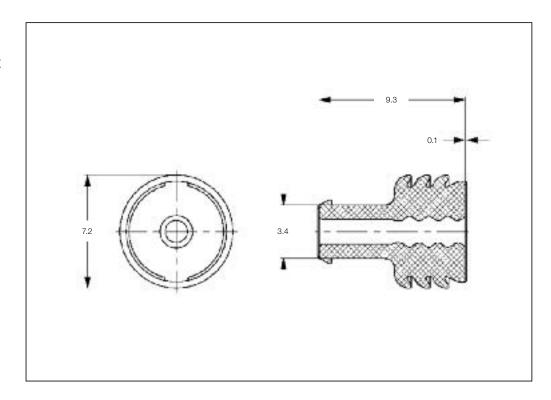
Wire Size	Insulation Diameter					Part Numbers		
Range (mm²)		FLR	Material and Finish	Strip	Package	Applicator		Hand Tool
	(mm)	(mm)	and i mish	Form	Quantity	Standard	Fine Adjust	
0.05.0.5	0.35–0.5 –	1.2–1.6	tin plated	968679-2	5,000		2151045	539711-1
0.35-0.5	_	1.2-1.0	gold plated	968679-5	5,000	_		539711-1
>0.5-1.0	_	1.7–2.1	tin plated	968136-2	5,000		2151039	58589-1
>0.0-1.0	_	1.7-2.1	gold plated	968136-5	5,000	_		36369-1
>1.0-2.5		2.2–3.0	tin plated	968137-2	4,000	1426259	2151067	E0500 1
>1.0-2.5	_	2.2-3.0	gold plated	968137-5	4,000	1420259	2151067	58590-1
4.0	-	3.4-3.7	tin plated	1355964-2	3,000	-	2151051	-

Single Wire Sealing System

Wire Size Range (mm²)	Insulation Diameter			Part Numbers				
	FLK (mm)	FLR (mm)	Material and Finish	Strip Form	Package Quantity	Applicator	Hand Tool	
0.05.0.5	-	1.2–1.6	tin plated	968681-2	3,500	2151692	539712-1	
0.35–0.5		1.2-1.0	gold plated	968681-5	3,500	2131092		
05.10		1.7–2.1	tin plated	968138-2	3,000	2151556	58591-1	
>0.5–1.0	_	1.7-2.1	gold plated	968138-5	3,000	2151556		
>1.0-2.5		0000	tin plated	968139-2	3,000	0151577	50504.4	
	_	2.2–3.0	gold plated	968139-5	3,000	2151577	58591-1	

Single Wire Seals and Sealing Plugs

Single Wire Seals and Sealing Plugs for Micro Power Quadlok



Insulation Diameter				Danie -	
FLK (mm)	FLR (mm)	Color	Part Number	Package Quantity	
-	1.2–2.1	Gray	967610-1	5,000	
-	2.2-3.0	Yellow	967609-1	5,000	
Sealing Plug		Transparent	967653-1	5,000	



Receptacle Contacts

Technical Features

Material

Receptacle Contact: CuNiSi Tab Contact: CuSn

Cantilever Spring: Stainless Steel

Contact Finish:

Pre-tin plated, Paladium Nickel plated

Wire Size Range:

>1.0-6.0 mm² Single Wires (Single Wire Sealing System)

Current Carrying Capacity:

4.0 mm² (free in air/RT) 45 A (20 °C) 30 A (80 °C)

Temperature Range:

-40 °C to +130 °C (tin plated)

Centerline:

"Pitch 7" Version: 7.62 x 7.0 mm (Standard) "Pitch 6" Version: 7.62 x 6.0 mm (Standard) 9.1 x 9.1 mm (Single Wire Sealing System)

Extraction Tool:

Part No. **6-1579007-4**

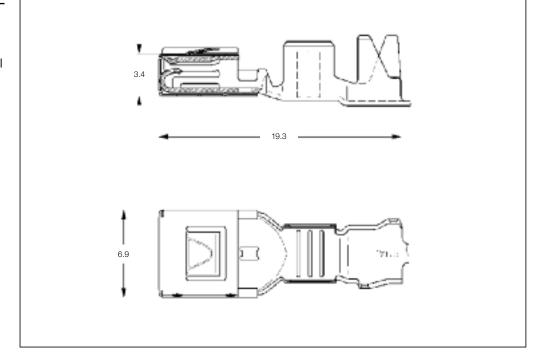


Chart Drawings:

Receptacle Contact: 1241638 Tab Contact: 1241639

Product Specification:

108-18476-1

Application Specification:

114-18141-1

Standard Receptacle Contacts

Wire Size Range (mm²)	Insulation Diameter			Part Numbers				
	FLK (mm)	FLR (mm)	Material and Finish	Strip Form	Package Quantity	Applicator	Hand Tool	
>1.0-2.5	-	2.2–3.0	are tip ploted	968072-2 *	2,800	2151047	58593-1	
>1.0-2.5		2.2-3.0	pre-tin plated	1241601-2**	2,500		20293-1	
>2.5-4.0	-	3.4–3.7	pre-tin plated	968073-2*	2,300	2151579	58594-1	
>2.5-4.0				1241602-2**	2,400		56594-1	

^{* &}quot;Pitch 7" Version

Single Wire Sealing System

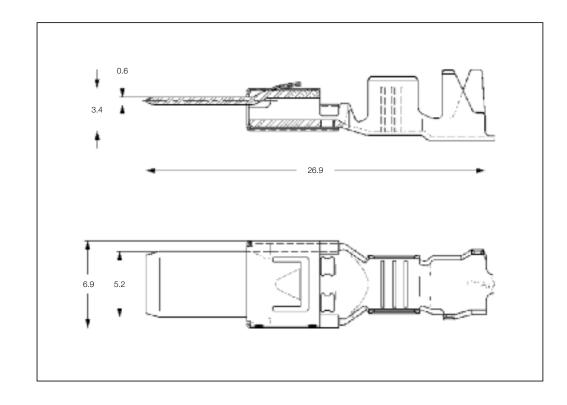
Wire Size Range (mm²)	Insulation Diameter			Part Numbers				
	FLK (mm)	FLR (mm)	Material and Finish	Strip Form	Package Quantity	Applicator	Hand Tool	
		- 2.2–3.0	pre-tin plated	968121-2	1,800	2151576	58595-1	
>1.0–2.5	_		Paladium nickel plated	968121-4	_	2131376		
>2.5-4.0		3.4–3.7	pre-tin plated	968122-2	1,800	2151574	58596-1	
>2.5-4.0	_	3.4-3.7	Paladium nickel plated	968122-4		2101074	30390-1	

^{** &}quot;Pitch 6" Version



Pin Contacts

Pin 5,2 x 0.63 mm, **Mates with Power Quadlok**



Standard Pin Contacts

Wire Size	Insulation Diameter			Part Numbers				
Range (mm²)	FLK (mm)	FLR (mm)	Material and Finish	Strip Form	Package Quantity	Applicator	Hand Tool	
>1.0-2.5	-	2.2–3.0	pre-tin plated	968131-2 *	3,000	2151047	58593-1	
>1.0-2.0				1241614-2**	3,000		30393-1	
> 2.5.4.0	-	3.4–3.7	pre-tin plated	968132-2*	2,300	2151579	58594-1	
>2.5–4.0				1241615-2**	2,300		00094-T	

Single Wire Sealing System

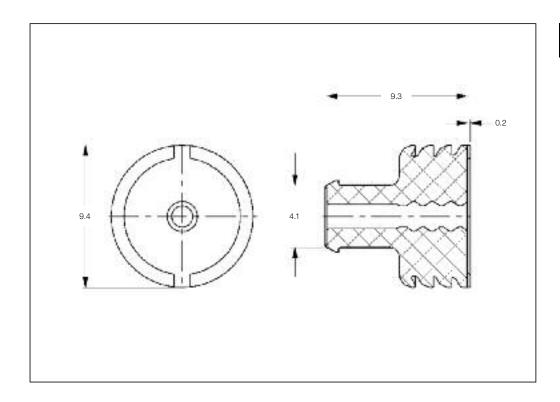
Wire Size	Insulation Diameter				Part Numbers				
Range (mm²)	FLK (mm)	FLR (mm)	Material and Finish	Strip Form	Package Quantity	Applicator	Hand Tool		
>1.0-2.5	-	2.2–3.0	pre-tin plated	968133-2	2,000	2151576	58595-1		
>2.5-4.0	-	3.4–3.7	pre-tin plated	968134-2	2,000	2151574	58596-1		

^{* &}quot;Pitch 7" Version ** "Pitch 6" Version



Single Wire Seals and Sealing Plugs


Single Wire Seals and Sealing Plugs for Power Quadlok



Insulation Diameter				Package	
FLK (mm)	FLR (mm)	Color	Part Number	Quantity	
-	2.2–3.0	Yellow	967607-1	3,000	
-	3.4–3.7	Green	967608-1	3,000	
Sealin	ıg Plug	Transparent	967652-1	20,000	



Engineering Notes





Introduction














The MQS interconnection offers one of the most compact packages available today with capability for waterproofing and resistance to conditions of extreme vibration.

Waterproofing is achieved with individual wire seals that can be automatically applied during the crimping process. Interfacial sealing is achieved by radial sealing of a multiple ridge design.

Vibration resistance is achieved with a four beam, four contact point system.

A high primary terminal locking force, for such a small size system, is achieved by the use of a stainless steel metal locking lance.

The stainless steel jacket also helps to prevent damage to the small contacts and allows selection of a more optimal material for electromechanical performance of the contact beams.

Secondary locking is provided by a pre-assembled plastic device.



Printed Circuit Board Headers

Technical Features

No. of Positions: 8 Positions

Housing Material:

LCP, Glas fibre reinforced

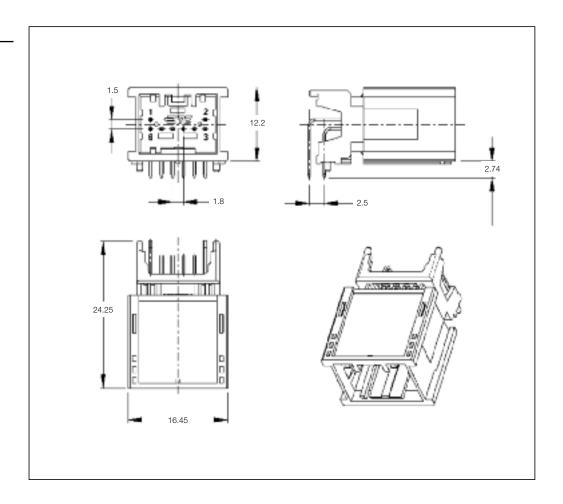
Material and Finish:

CuMg01, Sn over Ni

Product Specification:

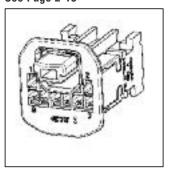
108-94313

Application Specification: 114-94160



Printed Circuit Board Headers

				Part Numbers							
No. of Positions	Keying Options	Housing Color	PCB Header Right Angle	Cover	Lever	Retainer Housings	Mating Receptacle Housings				
8 pos.	Coding A	Black	0-2177372-3	N/A	N/A	N/A	2177586-1				
8 pos.	Coding B	Black	1-2177372-3	N/A	N/A	N/A	2177586-2				
8 pos.	Coding C	Black	2-2177372-3	N/A	N/A	N/A	2177586-3				
8 pos.	Coding D	Black	3-2177372-3	N/A	N/A	N/A	2177586-4				





Technical Features

 $\label{eq:No. of Positions:} \textbf{No. of Positions:}$

12 Positions

Housing Material:

LCP, Glas fibre reinforced

Material and Finish:

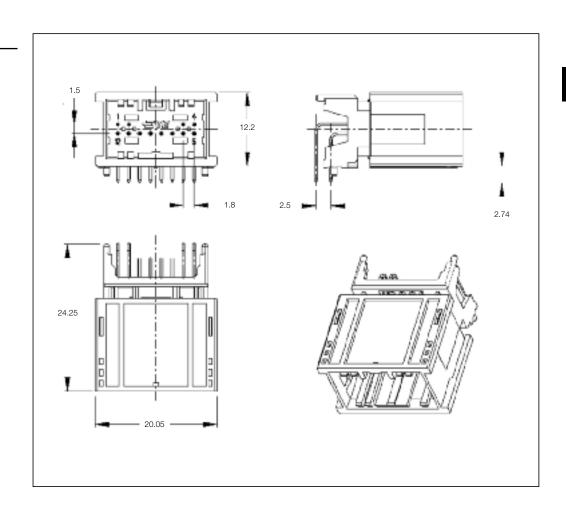
CuMg01, Sn over Ni

Product Specification:

108-94313

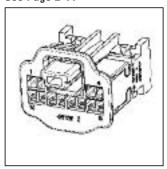
 ${\bf Application\ Specification:}$

114-94160



Printed Circuit Board Headers

		Housing Color		Part Numbers							
No. of Positions	Keying Options		PCB Header Right Angle	Cover	Lever	Retainer Housings	Mating Receptacle Housings				
12 pos.	Coding A	Black	0-2177370-3	N/A	N/A	N/A	2177587-1				
12 pos.	Coding B	Black	1-2177370-3	N/A	N/A	N/A	2177587-2				
12 pos.	Coding C	Black	2-2177370-3	N/A	N/A	N/A	2177587-3				
12 pos.	Coding D	Black	3-2177370-3	N/A	N/A	N/A	2177587-4				





Technical Features

No. of Positions: 20 Positions

Housing Material: LCP, Glas fibre reinforced

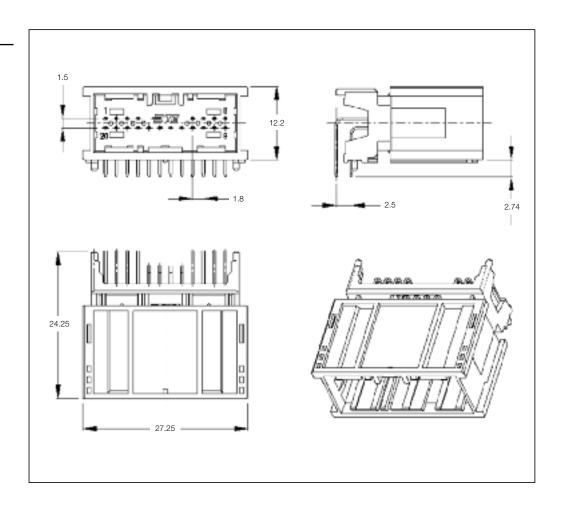
LUF, GIAS HIDTE TEHNOTOR

Material and Finish:

CuMg01, Sn over Ni

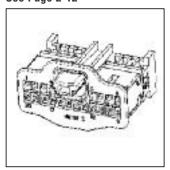
Product Specification: 108-94313

Application Specification: 114-94160



Printed Circuit Board Headers

				Part Numbers							
No. of Positions	Keying Options	Housing Color	PCB Header Right Angle	Cover	Lever	Retainer Housings	Mating Receptacle Housings				
20 pos.	Coding A	Black	0-2177367-3	N/A	N/A	N/A	2177588-1				
20 pos.	Coding B	Black	1-2177367-3	N/A	N/A	N/A	2177588-2				
20 pos.	Coding C	Black	2-2177367-3	N/A	N/A	N/A	2177588-3				
20 pos.	Coding D	Black	3-2177367-3	N/A	N/A	N/A	2177588-4				





Technical Features

 $\label{eq:No. of Positions:} \textbf{No. of Positions:}$

32 Positions

Housing Material:

LCP, Glas fibre reinforced

Material and Finish:

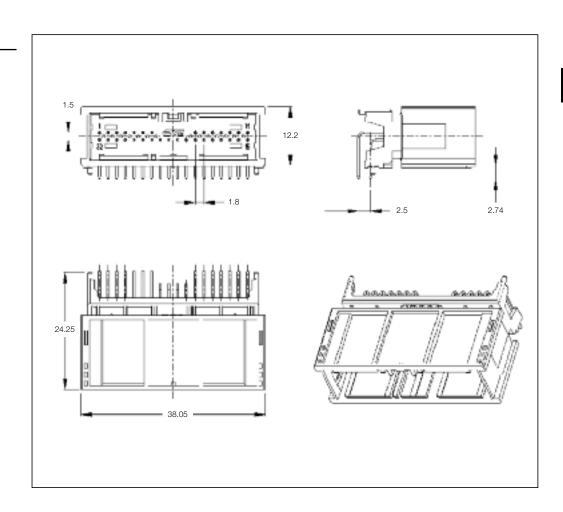
CuMg01, Sn over Ni

Product Specification:

108-94313


Application Specification:

114-94160



Printed Circuit Board Headers

		Housing Color		Part Numbers							
No. of Positions	Keying Options		PCB Header Right Angle	Cover	Lever	Retainer Housings	Mating Receptacle Housings				
32 pos.	Coding A	Black	0-2177419-3	N/A	N/A	N/A	2141576-1				
32 pos.	Coding B	Black	1-2177419-3	N/A	N/A	N/A	2141576-2				
32 pos.	Coding C	Black	2-2177419-3	N/A	N/A	N/A	2141576-3				
32 pos.	Coding D	Black	3-2177419-3	N/A	N/A	N/A	2141576-4				





Technical Features

No. of Positions: 8 Positions

Housing Material: LCP, Glas fibre reinforced

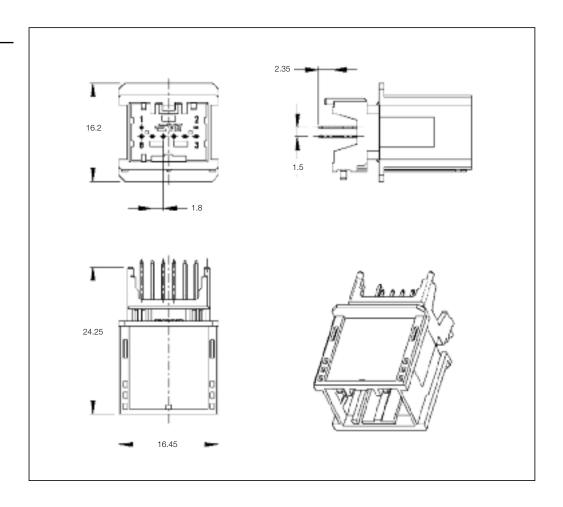
Material and Finish:

CuMg01, Sn over Ni

Product Specification:

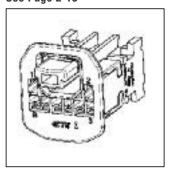
108-94313

Application Specification: 114-94160



Printed Circuit Board Headers

				Part Numbers							
No. of Positions	Keying Options	Housing Color	PCB Header Vertical	Cover	Lever	Retainer Housings	Mating Receptacle Housings				
8 pos.	Coding A	Black	0-2177768-3	N/A	N/A	N/A	2177586-1				
8 pos.	Coding B	Black	1-2177768-3	N/A	N/A	N/A	2177586-2				
8 pos.	Coding C	Black	2-2177768-3	N/A	N/A	N/A	2177586-3				
8 pos.	Coding D	Black	3-2177768-3	N/A	N/A	N/A	2177586-4				





Technical Features

No. of Positions:

12 Positions

Housing Material:

LCP, Glas fibre reinforced

Material and Finish:

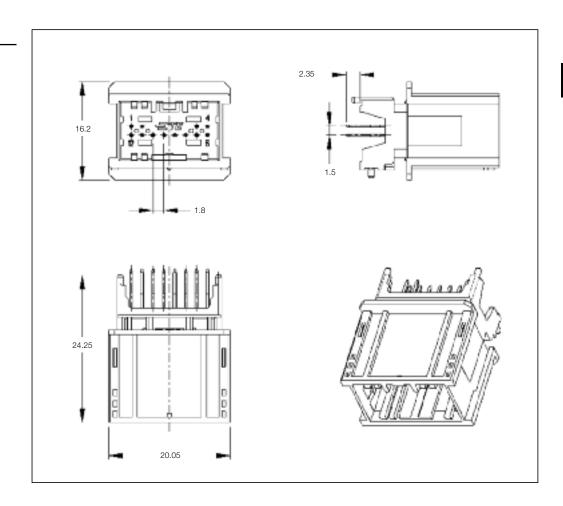
CuMg01, Sn over Ni

Product Specification:

108-94313

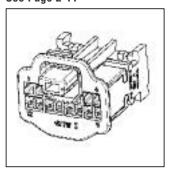
Application Specification:

114-94160



Printed Circuit Board Headers

				Part Numbers							
No. of Positions	Keying Options	Housing Color	PCB Header Vertical	Cover	Lever	Retainer Housings	Mating Receptacle Housings				
12 pos.	Coding A	Black	0-2177767-3	N/A	N/A	N/A	2177587-1				
12 pos.	Coding B	Black	1-2177767-3	N/A	N/A	N/A	2177587-2				
12 pos.	Coding C	Black	2-2177767-3	N/A	N/A	N/A	2177587-3				
12 pos.	Coding D	Black	3-2177767-3	N/A	N/A	N/A	2177587-4				





Technical Features

No. of Positions: 20 Positions

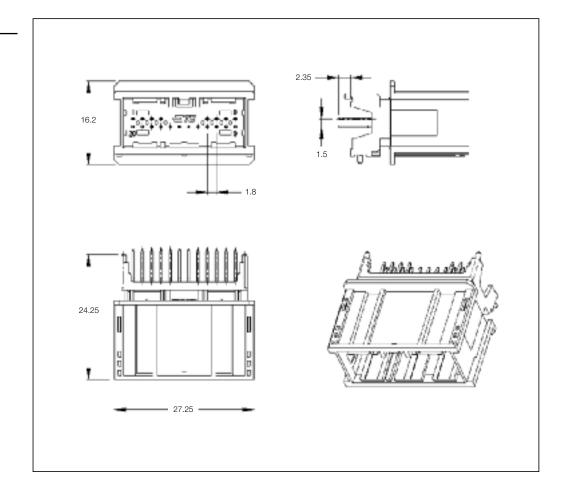
Housing Material: LCP, Glas fibre reinforced

Material and Finish:

CuMg01, Sn over Ni

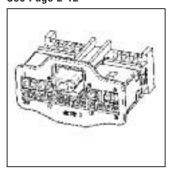
Product Specification: 108-94313

Application Specification: 114-94160



Printed Circuit Board Headers

				Part Numbers							
No. of Positions	Keying Options	Housing Color	PCB Header Vertical	Cover	Lever	Retainer Housings	Mating Receptacle Housings				
20 pos.	Coding A	Black	0-2177766-3	N/A	N/A	N/A	2177588-1				
20 pos.	Coding B	Black	1-2177766-3	N/A	N/A	N/A	2177588-2				
20 pos.	Coding C	Black	2-2177766-3	N/A	N/A	N/A	2177588-3				
20 pos.	Coding D	Black	3-2177766-3	N/A	N/A	N/A	2177588-4				





Technical Features

 $\label{eq:No. of Positions:} \textbf{No. of Positions:}$

32 Positions

Housing Material:

LCP-GF30 / LCP-GF35

Material and Finish:

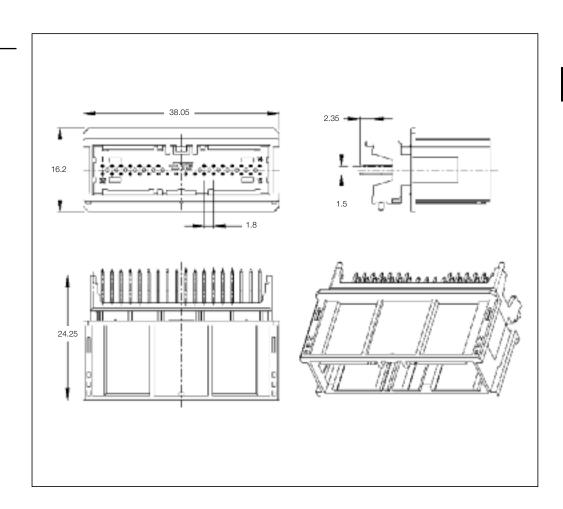
CuMg01, Sn over NiMating

Product Specification:

108-94313

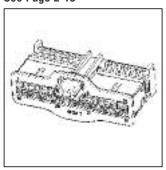
Application Specification:

114-94160



Printed Circuit Board Headers

				Part Numbers							
No. of Positions	Keying Options	Housing Color	PCB Header Vertical	Cover	Lever	Retainer Housings	Mating Receptacle Housings				
32 pos.	Coding A	Black	0-2177748-3	N/A	N/A	N/A	2141576-1				
32 pos.	Coding B	Black	1-2177748-3	N/A	N/A	N/A	2141576-2				
32 pos.	Coding C	Black	2-2177748-3	N/A	N/A	N/A	2141576-3				
32 pos.	Coding D	Black	3-2177748-3	N/A	N/A	N/A	2141576-4				





Technical Features

No. of Positions: 8 Positions

Housing Material:

PBT Glas fibre reinforced

Wire Size Range:

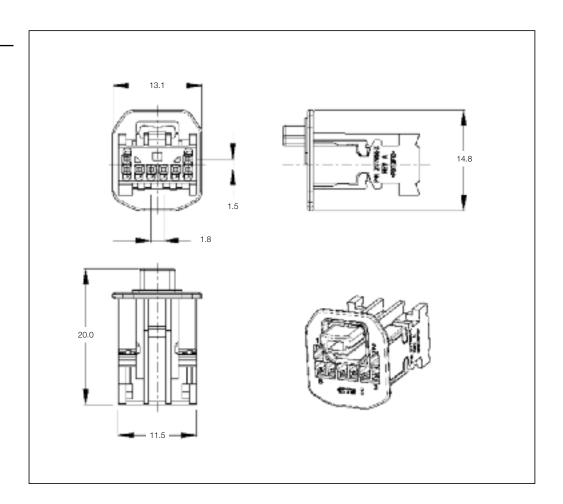
0.13-0.35 mm²

Product Specification:

108-94315

Application Specification:

114-94160



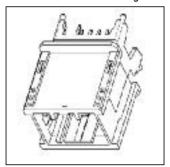
Receptacle Housings

				Part Numbers							
No. of Keyir Positions Optio	Keying Options	Housing Color	Receptacle Housing	Cover	Locking	Cover	Mating Tab	Mating PCB Headers			
				0010.	Device	Lever	Housing	Right Angle	Vertical		
8 pos.	Coding A	Black	2177586-1	N/A	N/A	N/A	N/A	0-2177372-3	0-2177768-3		
8 pos.	Coding B	Black	2177586-2	N/A	N/A	N/A	N/A	1-2177372-3	1-2177768-3		
8 pos.	Coding C	Black	2177586-3	N/A	N/A	N/A	N/A	2-2177372-3	2-2177768-3		
8 pos.	Coding D	Black	2177586-4	N/A	N/A	N/A	N/A	3-2177372-3	3-2177768-3		

Mating Receptacle Housing Right Angle See Page 2-2



Mating Receptacle Housing Vertical See Page 2-6





Receptacle Housings (continued)

Technical Features

No. of Positions:

12 Positions

Housing Material:

PBT Glas fibre reinforced

Wire Size Range:

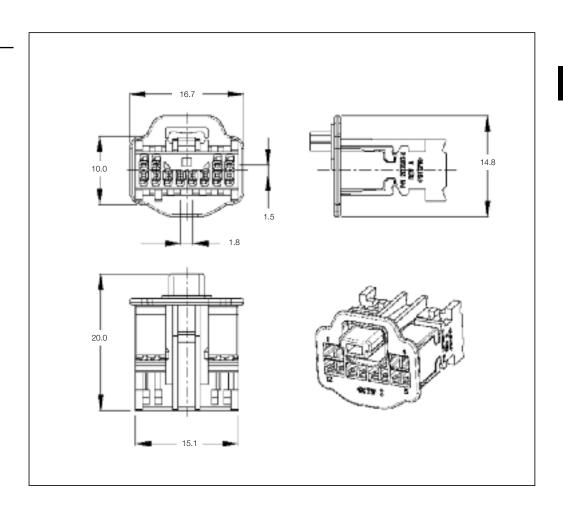
0.13-0.35 mm²

Product Specification:

108-94315

Application Specification:

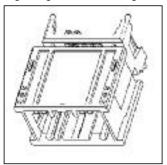
114-94160



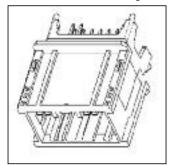
Receptacle Housings

				Part Numbers							
No. of Keyir Positions Optio	Keying Options	Housing Color	Receptacle	Cover	Locking Device	Cover	Mating Tab	Mating PC	ting PCB Headers		
			Housing			Lever	Housing	Right Angle Vertical			
12 pos.	Coding A	Black	2177587-1	N/A	N/A	N/A	N/A	0-2177370-3	0-2177767-3		
12 pos.	Coding B	Black	2177587-2	N/A	N/A	N/A	N/A	1-2177370-3	1-2177767-3		
12 pos.	Coding C	Black	2177587-3	N/A	N/A	N/A	N/A	2-2177370-3	2-2177767-3		
12 pos.	Coding D	Black	2177587-4	N/A	N/A	N/A	N/A	3-2177370-3	3-2177767-3		

Mating Receptacle Housing Right Angle See Page 2-3



Mating Receptacle Housing Vertical See Page 2-9





Receptacle Housings (continued)

Technical Features

No. of Positions: 20 Positions

Housing Material:

PBT Glas fibre reinforced

Material and Finish:

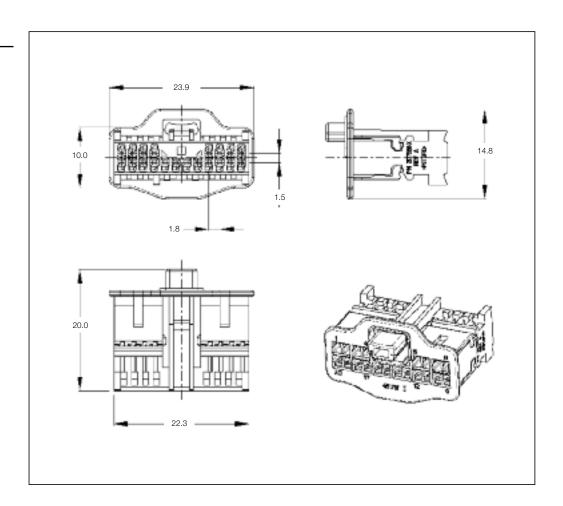
CuMg01, Sn over NiMating

Product Specification:

108-94313

 ${\bf Application\ Specification:}$

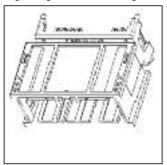
114-94160



Receptacle Housings

			Part Numbers						
No. of Keying Positions Options		Housing Color	Receptacle	Cover	Locking	Cover	Mating Tab	Mating PCB Headers	
		Housing `	0010.	Device	Lever	Housing	Right Angle Vertica		
20 pos.	Coding A	Black	2177588-1	N/A	N/A	N/A	N/A	0-2177367-3	0-2177766-3
20 pos.	Coding B	Black	2177588-2	N/A	N/A	N/A	N/A	1-2177367-3	1-2177766-3
20 pos.	Coding C	Black	2177588-3	N/A	N/A	N/A	N/A	2-2177367-3	2-2177766-3
20 pos.	Coding D	Black	2177588-4	N/A	N/A	N/A	N/A	3-2177367-3	3-2177766-3

Mating Receptacle Housing Right Angle See Page 2-4



Mating Receptacle Housing Vertical See Page 2-8





Receptacle Housings (continued)

Technical Features

No. of Positions: 32 Positions

2 1 001110110

Housing Material:PBT Glas fibre reinforced

Material and Finish:

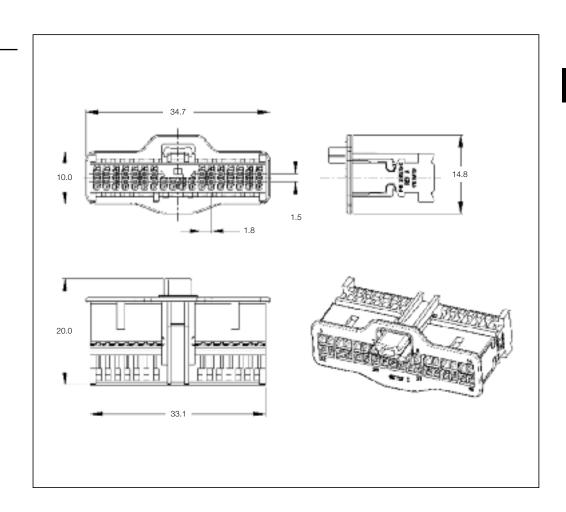
CuMg01, Sn over NiMating

Product Specification:

108-94313

 ${\bf Application\ Specification:}$

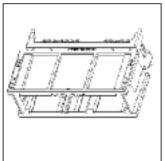
114-94160



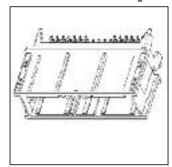
Receptacle Housings

						Part Nu	ımbers		
No. of Positions	Keying Options	Housing Color	Receptacle	Cover	Locking	Cover	Mating Tab	Mating PC	B Headers
			Housing	0010.	Device	Lever	Housing	Right Angle	Vertical
32 pos.	Coding A	Black	2141576-1	N/A	N/A	N/A	N/A	0-2177419-3	0-2177748-3
32 pos.	Coding B	Black	2141576-2	N/A	N/A	N/A	N/A	1-2177419-3	1-2177748-3
32 pos.	Coding C	Black	2141576-3	N/A	N/A	N/A	N/A	2-2177419-3	2-2177748-3
32 pos.	Coding D	Black	2141576-4	N/A	N/A	N/A	N/A	3-2177419-3	3-2177748-3


Mating Receptacle Housing Right Angle See Page 2-5



Mating Receptacle Housing Vertical See Page 2-9



Engineering Notes





Technical Features

No. of Positions: 2 Positions

Housing Material:

PBT GF10

Wire Size Range:

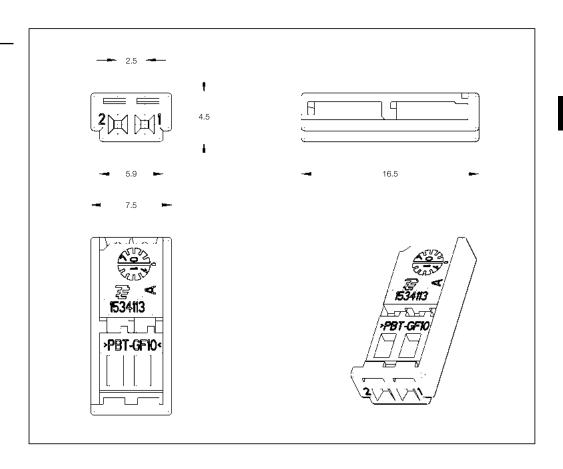
0.14-0.75 mm²

Product Specification:

118-18924

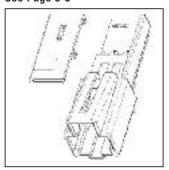
Application Specification:

114-18630



2 Position Receptacle Housings

No. of	Keying Options	Housing Color		Part Numbers								
Pos.			Receptacle Housing	Cover	Locking Device	Cover and Lever	Retainer Housing	Mating Pin Housing	Mating PCB Right-Angle	Header Vertical		
2	-	Black	1-1534113-1	-	-	-	1534112-1	1-1534155-1 & 1534027-1	-	-		





Technical Features

No. of Positions: 2 Positions

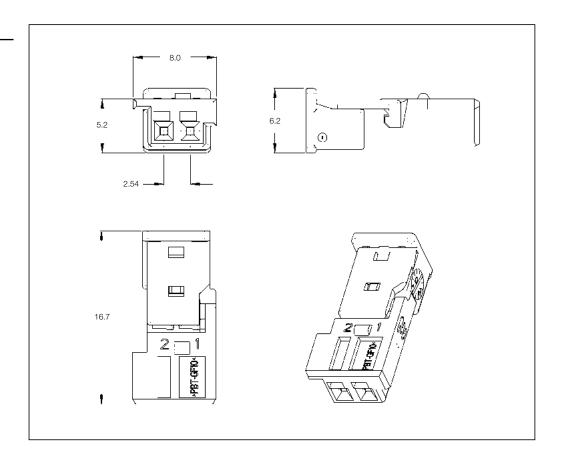
Housing Material:

PBT GF10

Wire Size Range: 0.20-0.75 mm²

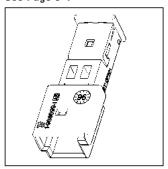
 $\label{lem:product Specification:} \textbf{Product Specification:}$

Application Specification:



2 Position Receptacle Housings

No. of	Varian	Housing -		Part Numbers									
Pos.	Keying Options	Color	Receptacle Housing	Cover	Lever	Retainer Housing	Mating Pin Housing	Mating PC Right-Angle	B Header Vertical				
	А	Black	1-1718333-1										
	В	Natural	2-1718333-1				1-968699-1						
2	С	Blue	3-1718333-1	-	-	-	2-968699-1	-	-				
	D	Claret Violet	4-1718333-1										
	Z	Water Blue	9-1718333-1										





Pin Housings

Technical Features

No. of Positions: 2 Positions

Housing Material:

PBT GF

Wire Size Range:

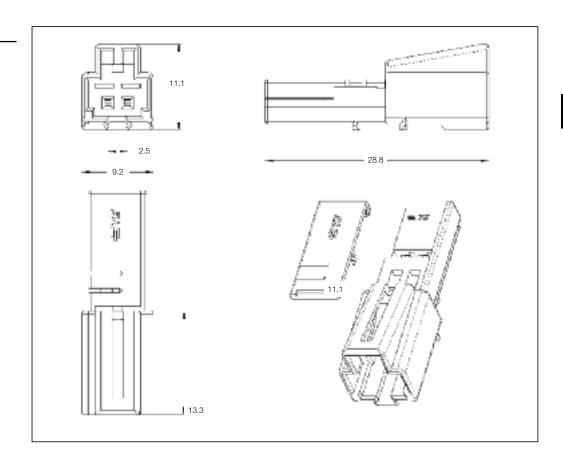
0.14-0.75 mm²

Product Specification:

108-18924

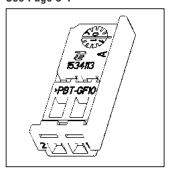
Application Specification:

114-18630



2 Position Pin Housing

N	. Kardan	Housing Color		Part Numbers							
No. o Pos.	., .		Pin Housing	Cover	Locking Device	Cover and Lever	Retainer Housing	Mating Receptacle Housing			
2	-	Black	1-1534155-1	-	-	-	1534027-1	1-1534113-1 & 1534112-1			





Pin Housings

Technical Features

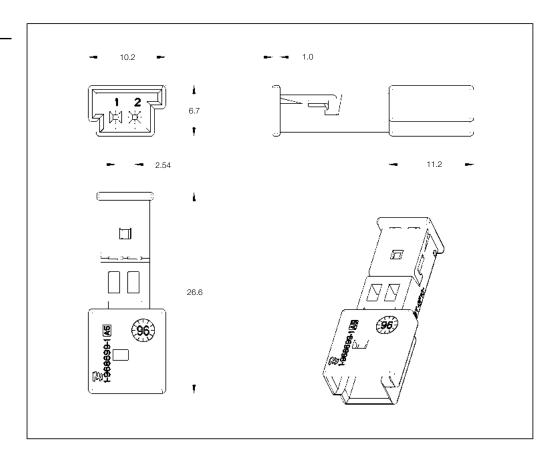
No. of Positions: 2 Positions

Housing Material: PBT GF10

Wire Size Range: 0.2-0.75 mm²

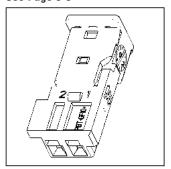
Product Specification: 108-18590-0

Application Specification: 114-18225



2 Position Pin Housings

No. of	Vandaa	Housing Color	Part Numbers							
No. of Pos.	Keying Options		Pin Housing	Cover	Locking Device	Cover and Lever	Retainer Housing	Mating Receptacle Housing		
2	Α	Black	1-968699-1	_	_	_	_	1-1718333-1		
	В	Natural	2-968699-1			_		2-1718333-1		





Technical Features

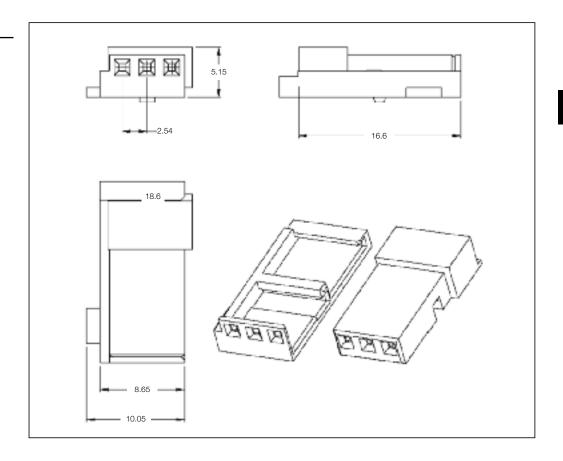
No. of Positions: 3 Positions

Housing Material: PBT GF15

Wire Size Range: 0.20-0.60 mm²

Product Specification: 108-15132

Application Specification: 411-15553



3 Position Receptacle Housings

No of	Keying	Housing -		Part Numbers								
No. of Pos.	Options	Color	Receptacle Housing	Cover	Locking Device	Cover and Lever	Retainer Housing	Mating Pin Housing	Mating PCE Right-Angle	B Header Vertical		
		Black	185309-1	185308-1	-	-	-	-	-	185730-1		
3		Natural	-	185308-2								
3	_	Blue	-	185308-3	- -	-	-	_	_	-		
		Yellow	-	185308-4	•							





Technical Features

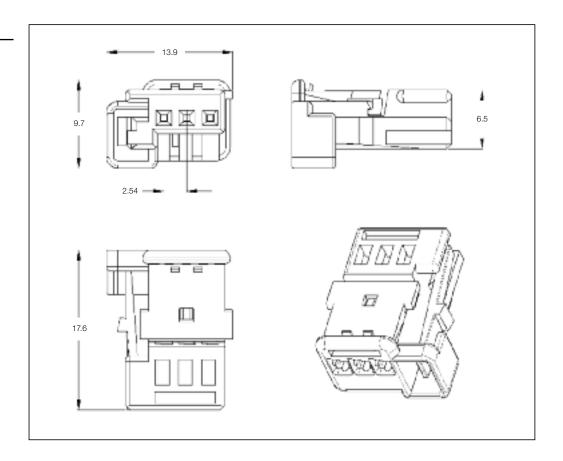
No. of Positions: 3 Positions (Positive Mate Locking)

Housing Material: PBT GF20

Wire Size Range: 0.35-0.75 mm²

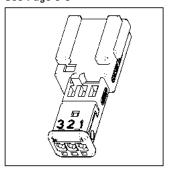
Product Specification: 108-15236

Application Specification: 411-15526



3 Position Receptacle Housings

No of	Keying	Housing -				Part Nu	ımbers			
No. of Pos.	Options	Color	Receptacle Housing	Cover	Locking Device	Cover and Lever	Retainer Housing	Mating Pin Housing	Mating PCB Right-Angle	Header Vertical
		Black	953697-1					953698-1		
		White	953697-2					953698-2		
3	_	Blue	953697-3		_			953698-3		
3	_	Yellow	953697-4	-	_	_	_	953698-4	_	_
		Gray	953697-5					953698-5		
		Brown	953697-6					953698-6		





Technical Features

No. of Positions: 3 Positions

Housing Material:

PBT GF10

Wire Size Range:

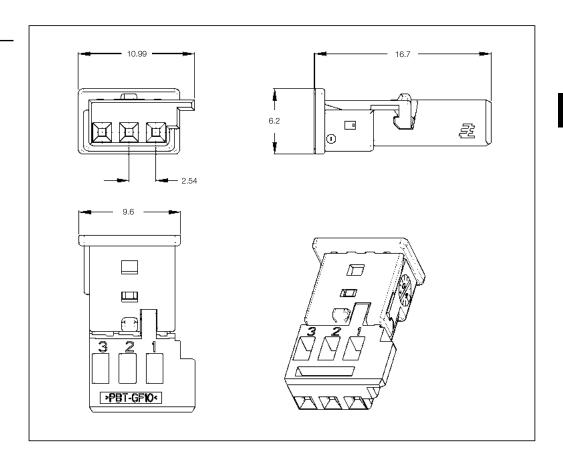
 $0.20 - 0.75 \; mm^2$

 ${\bf Product\ Specification:}$

108-18590-0


Application Specification:

114-18225

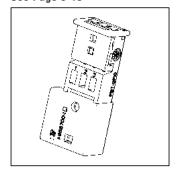


3 Position Receptacle Housings

N 4	V	Housing -				Part Numbers			
No. of Pos.	Keying Options	Color	Receptacle Housing	Cover	Lever	Retainer Housing	Mating Pin Housing	Mating PC Right-Angle	3 Header Vertical
	А	Black	1-1718346-1				1-968700-1	967279-1	
	В	Natural	2-1718346-1				2-968700-1	-	
0	С	Light Blue	3-1718346-1				3-968700-1	-	
3	D	Violet	4-1718346-1	_	_	_	_	967279-4	_
	Z	Water Blue	9-1718346-1				-	-	
	A	lvory	1-1718346-3				_	_	



Mating Header See Page 3-10





Technical Features

No. of Positions: 3 Positions

Housing Material:

PBT GF10

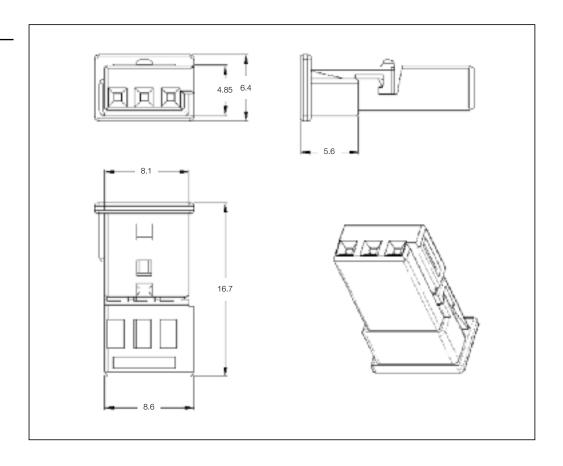
Wire Size Range: 0.20-0.75 mm²

Product Specification:

_

Application Specification:

—



3 Position Receptacle Housings

No. of	Varian	Housing	Part Numbers									
Pos.	Keying Options	Color	Receptacle Housing	Cover	Lever	Retainer Housing	Mating Pin Housing	Mating PC Right-Angle	B Header Vertical			
2	Α	Natural	1743164-1	_				_	_			
3	В	Black	1743164-2	_	_	_	_	_	_			



Pin Housings

Technical Features

 $\label{eq:No. of Positions:} \textbf{No. of Positions:}$

3 Positions

Housing Material:

PBT GF20

Wire Size Range:

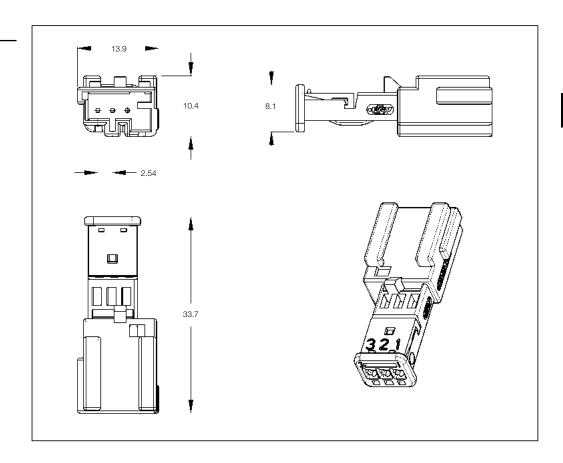
0.20-0.75 mm²

Product Specification:

108-15236

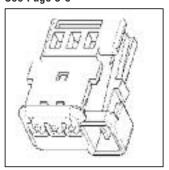
Application Specification:

411-15526



3 Position Pin Housings

N4	W	Housing	Part Numbers								
No. of Pos.	Keying Options	Color	Pin Housing	Cover	Locking Device	Cover and Lever	Retainer Housing	Mating Receptacle Housing			
		Black	953698-1					953697-1			
		White	953698-2					953697-2			
3		Blue	953698-3					953697-3			
3	_	Yellow	953698-4	_	_	_	_	953697-4			
		Gray	953698-5					953697-5			
		Brown	953698-6					953697-6			





Pin Housings

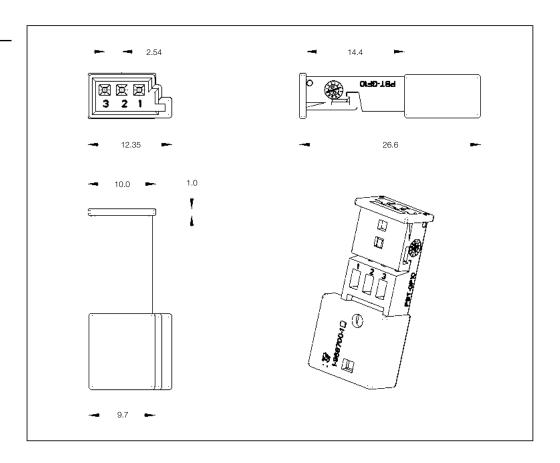
Technical Features

No. of Positions: 3 Positions Housing Material:

PBT GF10
Wire Size Range: 0.20-0.75 mm²

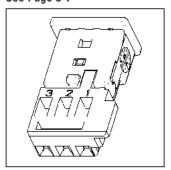
Product Specification: 108-18590-0

Application Specification: 114-18225



3 Position Pin Housings

No. of	Keying	Housing	Part Numbers								
No. of Pos.	Options Options	Color	Pin Housing	Cover	Locking Device	Cover and Lever	Retainer Housing	Mating Receptacle Housing			
	А	Black	1-968700-1					1-1718346-1			
3	В	Natural	2-968700-1	_	-	-	-	2-1718346-1			
	С	Blue	3-968700-1	_				3-1718346-1			





Printed Circuit Board Headers

Technical Features

No. of Positions:

3 Positions

Housing Material:

PA66 GF15

Material and Finish:

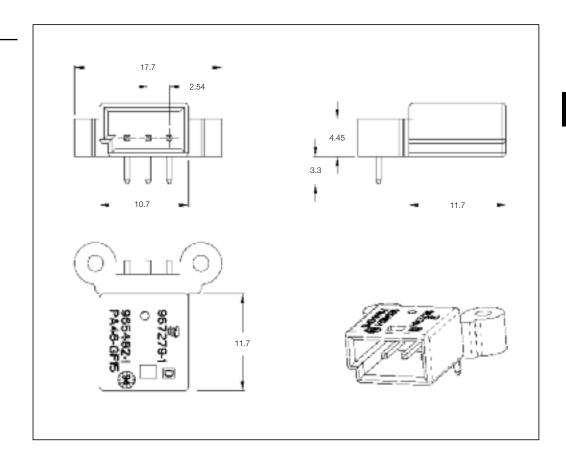
CuFe2, tin plated

Product Specification:

_

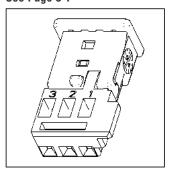
Application Specification:

—



3 Position PCB Header

No of	Keying	Housing Color		Part Numbers							
No. of Pos.	Options		PCB He Right-Angle	eader Vertical	Cover	Cover and Lever	Retainer Housing	Mating Receptacle Housing			
9	А	Black	967279-1	-	-	-	-	1-1718346-1			
3	D	Black	967279-4	-	-	-	_	4-1718346-1			





Printed Circuit Board Headers

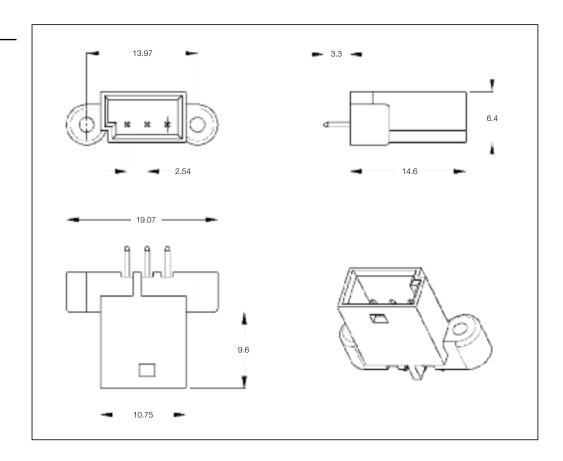
Technical Features

No. of Positions: 3 Positions Housing Material: PBT CV 15%

Material and Finish: CuSn, post tin plated

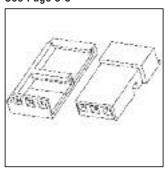
Product Specification: 108-15156

Application Specification: 411-15579



3 Position PCB Header

No. of Pos.	Keying Options	Housing Color	Part Numbers						
			PCB H	eader Vertical	Cover	Cover and Lever	Retainer Housing	Mating Counter Part	
3	-	Black	-	185730-1	-	-	-	185309-1	_





Technical Features

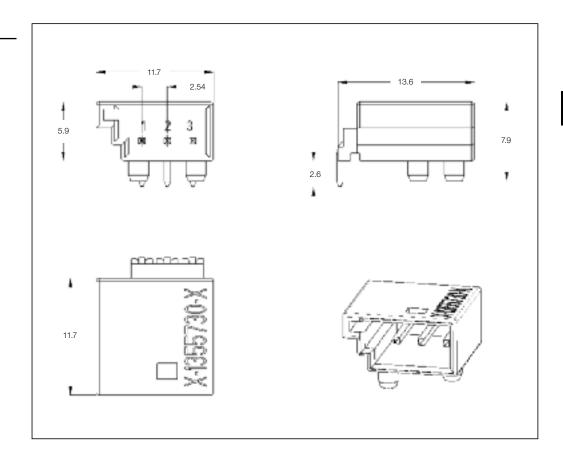
No. of Positions: 3 Position Assembly

Housing Material: PBT GF20

Material and Finish: CuSn, pre-tin plated

Product Specification: 108-18030

Application Specification: 114-18021



No of	Varian	Housing Color		Part Numbers							
No. of Pos.	Keying Options		PCB He Right-Angle	eader Vertical	Cover	Cover and Lever	Retainer Housing	Mating Receptacle Housing			
3	E	Black	5-1355730-1	-	-	-	-	-			



Technical Features

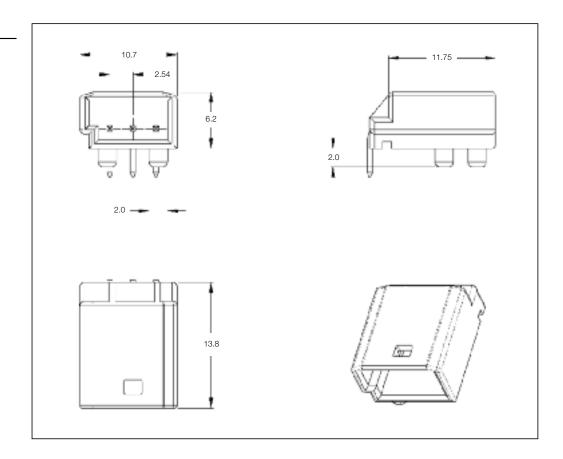
No. of Positions: 3 Position Assembly

Housing Material: PBT GF15

Material and Finish: CuSn, tin plated

Product Specification: 108-61038

Application Specification: 114-18021



No of	V avrina	Housing		Part Numbers								
No. of Pos.	Keying Options	Color	PCB He Right-Angle	eader Vertical	Cover	Cover and Lever	Retainer Housing	Mating Receptacle Housing				
3	-	Black	368312-1	-	-	-	-	-				



Technical Features

 $\label{eq:No. of Positions:} \textbf{No. of Positions:}$

3 Positions

Housing Material:

PBT GF15

Material and Finish:

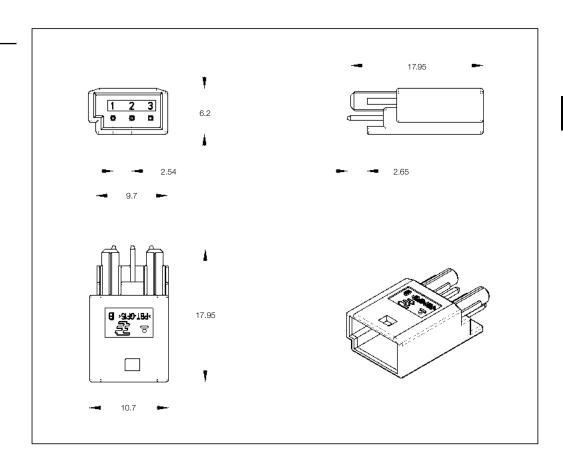
Bronze, tinned

Product Specification:

108-15267

Application Specification:

411-15635



No. of	Vandaa	Housing Color			Pa	rt Numbers		
Pos.	Keying Options		PCB H Right-Angle	eader Vertical	Cover	Lever	Retainer Housing	Mating Receptacle Housing
2		Natural	-	1743156-1	_			
3	_	Black	_	1743156-2	_	_	_	_



Technical Features

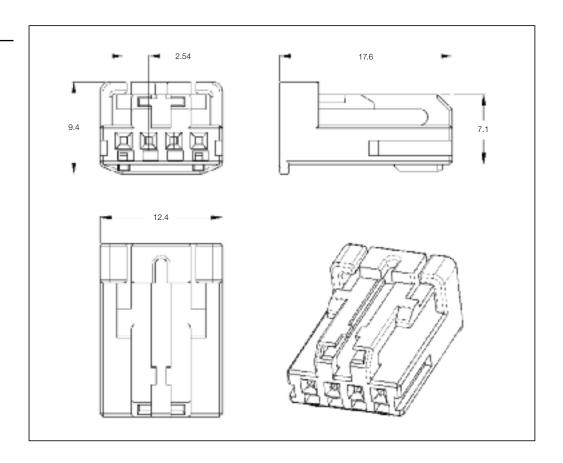
No. of Positions: 4 Position Assembly

Housing Material: PBT GF15

Wire Size Range: 0.20-0.75 mm²

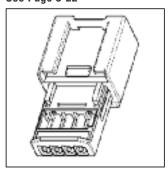
Product Specification: 108-18030

Application Specification: 114-18021

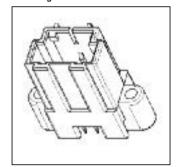


No of	Keying Options	Housing Color		Part Numbers								
No. of Pos.			Receptacle Housing	Cover	Locking Device	Cover and Lever	Retainer Housing	Mating Pin Housing	Mating PCB Right-Angle	Header Vertical		
4	-		Black	936119-1	-	-	-	-	936121-1	-	936399-1	
4		Yellow	936119-2	-	-	-	-	936121-2	-	936399-5		

Mating Pin Housing See Page 3-22



Mating Header See Page 3-25





Technical Features

No. of Positions:

4 Positions

Housing Material:

PBT GF10

Wire Size Range:

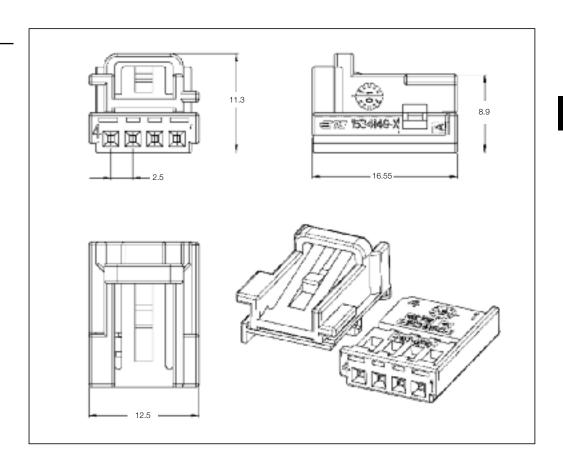
0.14-0.75 mm²

Product Specification:

108-18924

Application Specification:

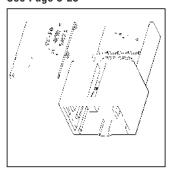
114-18630



4 Position Receptacle Housings

No of	Keying Options	Housing Color		Part Numbers									
No. of Pos.			Receptacle Housing	Cover	Locking Device	Cover and Lever	Retainer Housing	Mating Pin Housing	Mating PCB Right-Angle	Header Vertical			
4	-	Black	1-1534150-1	-	-	-	1534149-1	1-1534157-1 & 1534131-1	-	-			

Mating Pin Housing See Page 3-23





Technical Features

No. of Positions: 4 Positions

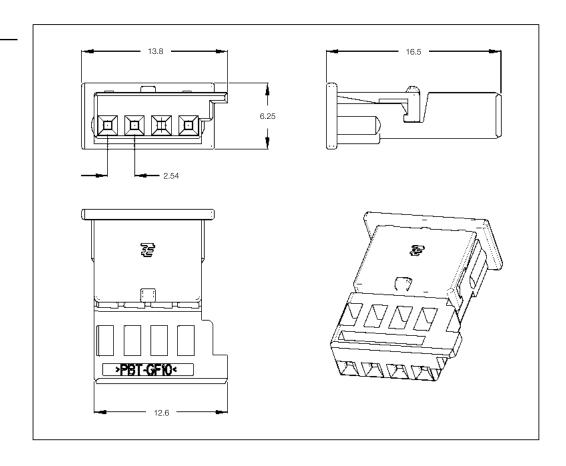
Housing Material:

PBT GF10

Wire Size Range: 0.20-0.75 mm²

Product Specification:

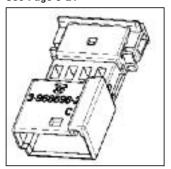
Application Specification:



4 Position Receptacle Housings

No of	Variana	Housing	Part Numbers									
No. of Pos.	Keying Options	Color	Receptacle Housing	Cover	Lever	Retainer Housing	Mating Pin Housing	Mating PC Right-Angle	B Header Vertical			
4	С	Blue	3-1355397-3			_	3-968696-2	_	_			
4	Е	Green	5-1355397-3	_	_	_	4-968696-3	_	_			

Mating Pin Housing See Page 3-21





Technical Features

No. of Positions:

4 Positions

Housing Material:

PA66

Wire Size Range:

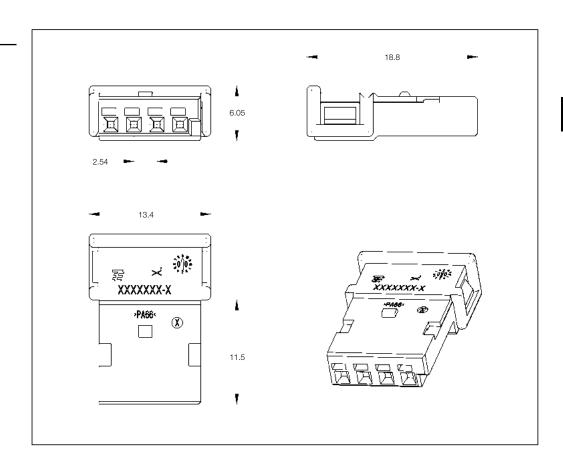
0.20-0.75 mm²

Product Specification:

108-18597-1

Application Specification:

114-18223-1



N4	Keying	Housing Color	Part Numbers								
No. of Pos.	Options		Receptacle Housing	Cover	Locking Device	Cover and Lever	Retainer Housing	Mating Pin Housing	Mating PCB Right-Angle	Header Vertical	
	Z	Black	1241634-1								
4	В	Black	1241634-2	-	-	-	-	_	-	-	
	С	Black	1241634-3								



Technical Features

No. of Positions:

4 Positions (Positive Mate Locking)

Housing Material:

PBT GF20

Wire Size Range:

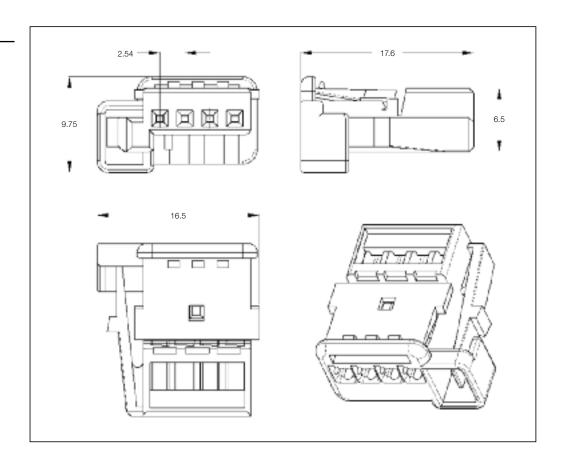
0.35-0.75 mm²

Product Specification:

108-15236

Application Specification:

411-15635



No of	Varian	Housing		Part Numbers									
No. of Pos.	Keying Options	Color	Receptacle Housing	Cover	Locking Device	Cover and Lever	Retainer Housing	Mating Pin Housing	Mating PCE Right-Angle	Header Vertical			
		Black	1379029-1										
		White	1379029-2										
4		Blue	1379029-3										
4	_	Yellow	1379029-4	_	-	_	_	_	_	_			
		Gray	1379029-5										
		Brown	1379029-6										



Technical Features

No. of Positions:

4 Positions

Housing Material:

PBT GF10

Wire Size Range:

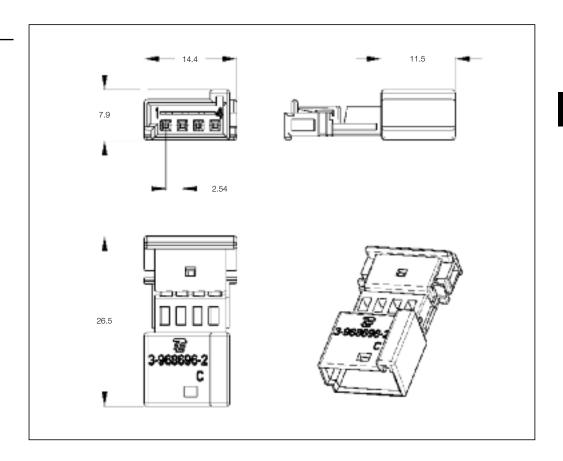
 $0.20 - 0.75 \; mm^2$

Product Specification:

108-18510-1

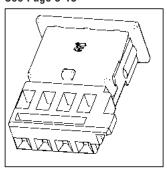
Application Specification:

114-18166-1



4 Position Pin Housing

N4	Keying Options				Part Numbers		
No. of Pos.		Housing - Color	Pin Housing	Cover	Lever	Retainer Housing	Mating Receptacle Housing
4	А	Black	1-968696-3	-	-	_	-
4	В	Nature	2-968696-3	-	_	-	-
4	С	Blue	3-968696-2	-	_	-	3-1355397-3
4	D	Violet	4-968696-3	-	-	-	-
4	E	Green	5-968696-3	_	_	_	5-1355397-3





Technical Features

No. of Positions: 4 Positions

Housing Material:

PBT GF15

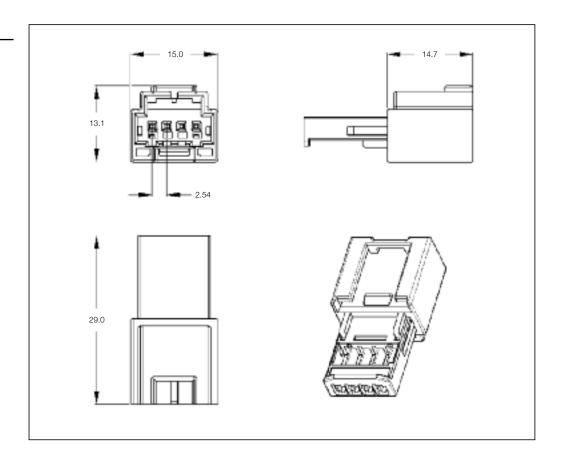
Wire Size Range:

0.25-0.75 mm²

Product Specification: 108-18030

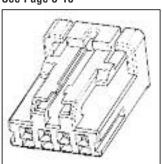
Application Specification:

114-18021



4 Position Pin Housings

No of	V av den er	Uavaina			Par	t Numbers		
No. of Pos.	Keying Options	Housing Color	Pin Housing	Cover	Locking Device	Cover and Lever	Retainer Housing	Mating Receptacle Housing
1		Black	936121-1	-	-	-	-	936119-1
4	_	Yellow	936121-2	-	-	-	-	936119-2





Technical Features

No. of Positions:

4 Positions

Housing Material:

PBT GF10

Wire Size Range:

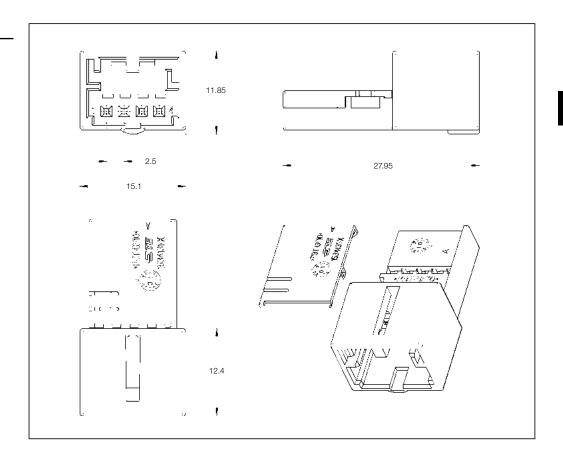
0.14-0.75 mm²

Product Specification:

108-18924

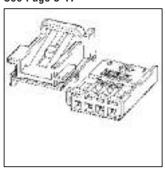
Application Specification:

114-18630



4 Position Pin Housing

N4	V i	Housing Color		Part Numbers							
No. of Pos.	Keying Options		Pin Housing	Cover	Locking Device	Cover and Lever	Retainer Housing	Mating Receptacle Housing			
4	-	Black	1-1534157-1	-	-	-	1534131-1	1-1534150-1 & 1534149-1			





Technical Features

No. of Positions:

4 Positions

Housing Material:

PBT GF15

Wire Size Range:

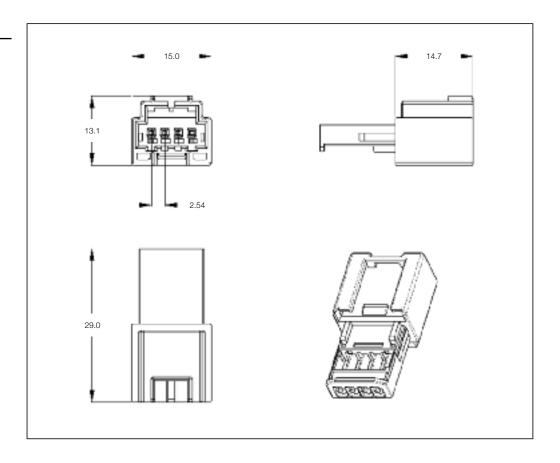
0.20-0.75 mm²

Product Specification:

__

Application Specification:

__



4 Position Pin Housings

No. of	V arrima	Uavaina			Part Numbers		
No. of Pos.	Keying Options	Housing Color	Pin Housing	Cover	Lever	Retainer Housing	Mating Receptacle Housing
1		Black	936121-1				
4	_	Yellow	936121-2		_	_	-



Technical Features

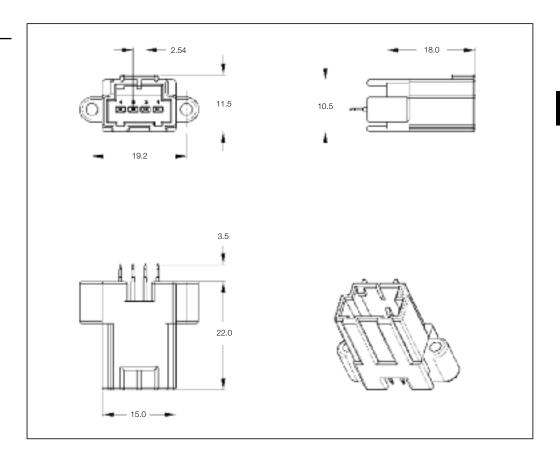
No. of Positions: 4 Position Assembly

Housing Material: PBT GF20

Material and Finish: CuZn, tin plated

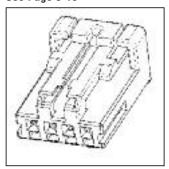
Product Specification: 108-18030

Application Specification: 114-18021



4 Position PCB Header

N4	Vi	Housing	Part Numbers								
No. of Pos.	Keying Options	Color	PCB H Right-Angle	eader Vertical	Cover	Cover and Lever	Retainer Housing	Mating Receptacle Housing			
4		Natural	-	936399-1	-	-	-	936119-1			
4	-	- Yellow			936399-5	-	-	-	936119-2 1-936119-2		





Technical Features

No. of Positions:

4 Positions

Housing Material:

PBT GF15

Wire Size Range:

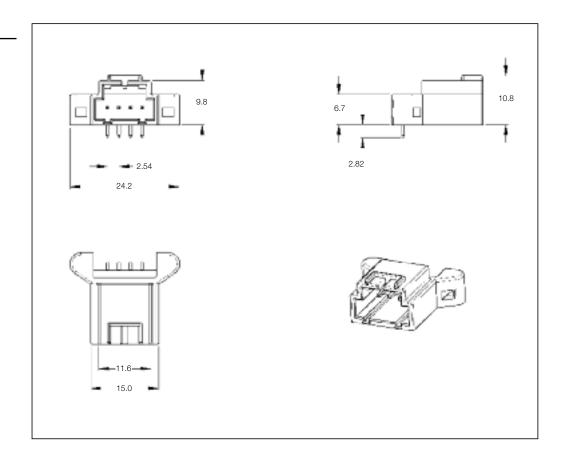
0.20-0.75 mm²

Product Specification:

__

Application Specification:

__



4 Position Pin Housings

No of	Varian	Uavaina			Part Numbers		
No. of Pos.	Keying Options	Housing Color	Pin Housing	Cover	Lever	Retainer Housing	Mating Receptacle Housing
1		Yellow	1743218-5				
4	_	Dark Gray	1-1743218-3	_	_	_	_



Technical Features

No. of Positions:

4 Positions

Housing Material:

PCT GF30

Material and Finish:

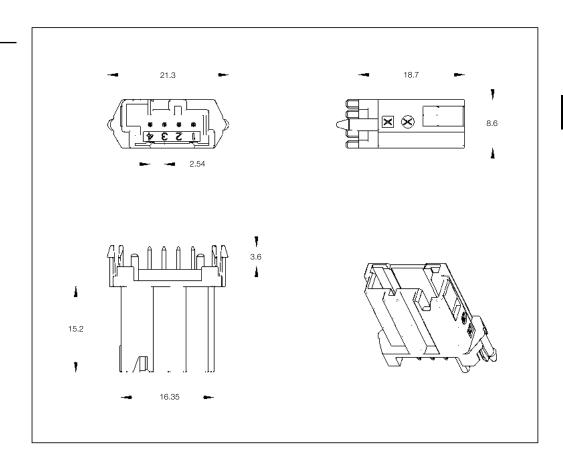
CuSn6

Product Specification:

108-15267

Application Specification:

411-15635



No of	Keying	Housing	Part Numbers								
No. of Pos.	Options	Color	PCB Right-Angle	Header Vertical	Cover	Lever	Retainer Housing	Mating Receptacle Housing			
			-	1379165-1							
		See	_	1379165-3/-7							
4	-	customer	_	1-1379165-3	-	-	-	-			
		drawing	_	1-1379165-5							
			_	1-1379165-6							



Technical Features

No. of Positions:

4 Positions

Housing Material:

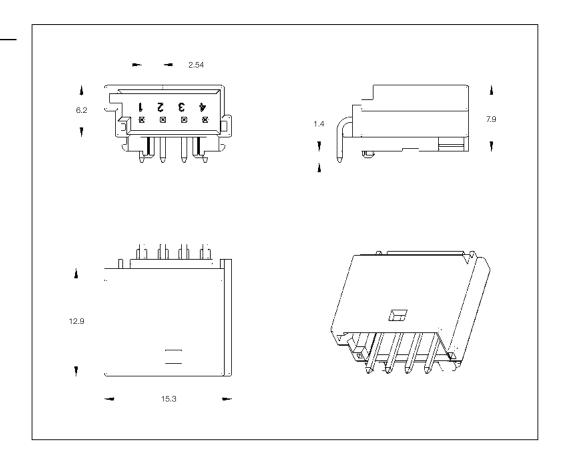
PA66 GF25

Material and Finish:

CuMg 0.1

Product Specification:

Application Specification:



No of	Vandaa	Ususina		Part Numbers								
No. of Pos.	Keying Options	Housing Color	PCB He Right-Angle	eader Vertical	Cover	Lever	Retainer Housing	Mating Receptacle Housing				
4	-	Black	1-1355897-1	-	-	-	-	-				



Technical Features

No. of Positions:

5 Positions

(3 Pos. MQS + 2 Pos. MPQ)

Housing Material:

PBT GF10

Wire Size Range:

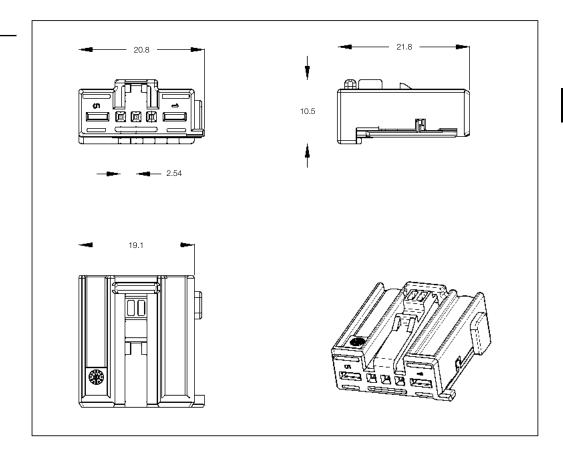
0.20-0.75 mm²

 ${\bf Product\ Specification:}$

108-15315

Application Specification:

_



No. of	Keying	Housing				Part Numbers			
Pos.	Options	Color	Receptacle Housing	Cover	Lever	Retainer Housing	Mating Pin Housing	Mating PC Right-Angle	B Header Vertical
	Z	Black	1438992-1						
	Z	White	1438992-2					-	_
5	А	Black	1438992-3	-	-	-	-		
	В	White	1438992-4						
	С	Blue	1438992-5						



Technical Features

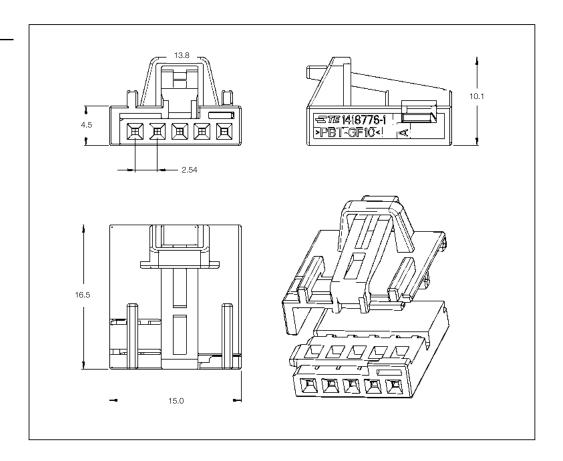
No. of Positions: 5 Positions

Housing Material: PBT GF10

Wire Size Range: 0.20-0.75 mm²

Product Specification: 108-18924

Application Specification: 114-18630



No. of	Varian	Housing Color	Part Numbers								
No. of Pos.	Keying Options		Receptacle Housing	Cover	Lever	Retainer Housing	Mating Pin Housing	Mating PCI Right-Angle	B Header Vertical		
5	_	Proun	Brown	Brown	1-1418775-1	1418776-1	_	_	_	_	_
5	_	DIOWII	1-1410775-1	1418776-2	_	_	_	_	_		



Technical Features

No. of Positions: 5 Positions

Housing Material:

PBT GF10

Wire Size Range:

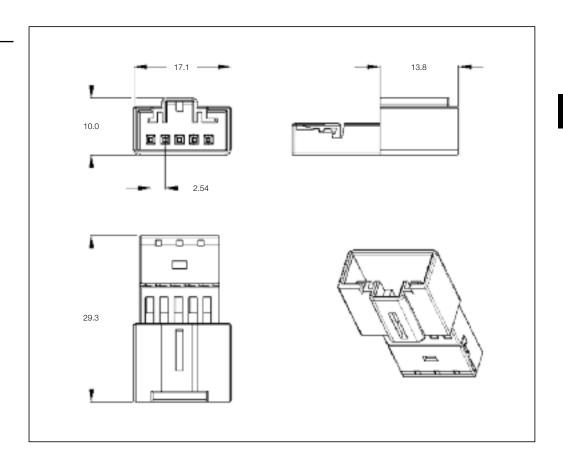
0.20-0.75 mm²

Product Specification:

108-18294

Application Specification:

114-18630



5 Position Pin Housing

No. of	V avriana	Ususina			Part Numbers		
No. of Pos.	Keying Options	Housing Color	Pin Housing	Cover	Lever	Retainer Housing	Mating Receptacle Housing
5	А	Brown	1-1418778-1	-	-	-	-



Technical Features

No. of Positions: 6 Positions

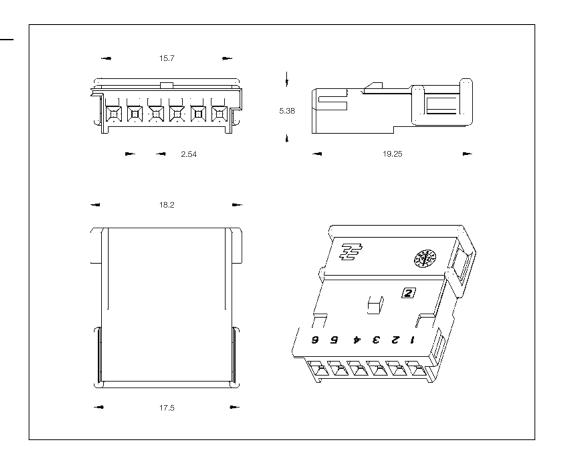
Housing Material:

PBT

Wire Size Range: 0.20-0.75 mm²

Product Specification: 108-61030

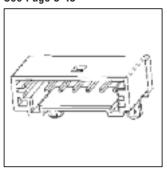
Application Specification: 114-18030



6 Position Receptacle Housings

No. of	Variana	Uavaina		Part Numbers									
No. of Pos.	Keying Options	Housing Color	Receptacle Housing	Cover	Locking Device	Cover and Lever	Retainer Housing	Mating Pin Housing	Mating PCB Right-Angle	Header Vertical			
6	7	Black	936289-2	_	_	_	_	_	936287-2				
U	Ζ -	Natural	936289-5	_	_	_	_	_	930201-2	_			

Mating Header See Page 3-43





Technical Features

No. of Positions: 6 Positions

Housing Material:

PBT GF20

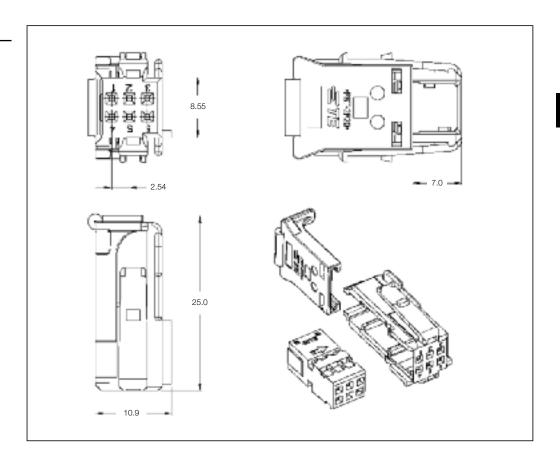
Wire Size Range: 0.35-0.75 mm²

Product Specifications:

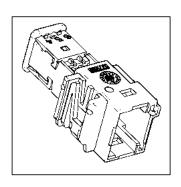
108-15142 Receptacle Housing 108-15192 Cover and Locking

Application Specifications:

411-15567 Receptacle Housing 411-15608 Cover and Locking



			Part Numbers								
No. of Pos.	Keying Options	Housing Color	Receptacle Housing	Cover	Locking Device	Cover and Lever	Retainer Housing	Mating Pin Housing	Mating PCE Right-Angle	Header Vertical	
		Black	185311-1	953382-1	953381-1	_	_	1379118-1	953440-1 953442-1	953363-1	
									953444-1	1379816-1	
		White	_	953382-2	_		_	1379118-2	953440-2		
6		vviille	_	900002-2	_	_	_	13/9116-2	953442-2	_	
О	_	Green		953382-3				1379118-3	953440-4	1070016.0	
		Green	-	900002-0	-	_	_	13/9116-3	953442-4	1379816-3	
									953440-3	050000	
		Brown	-	953382-4	-	_		1379118-4	953442-3	953363-3	
										1379816-4	



Mating Header See Page 3-44-3-49



Technical Features

No. of Positions: 6 Position Kit

Housing Material:

PBT GF/PA66 GF

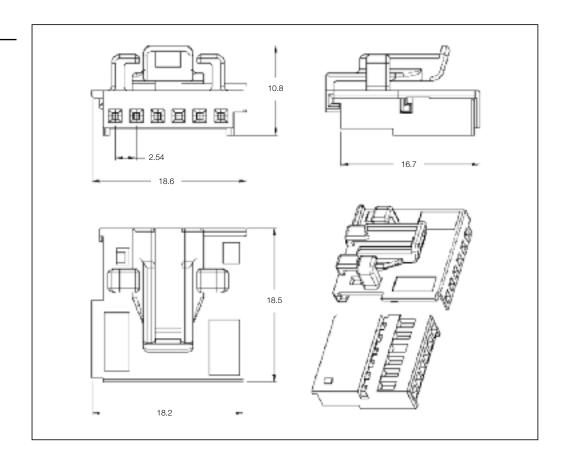
Wire Size Range: 0.35-0.75 mm²

Product Specification:

—

Application Specification:

—



No. of	Variana	Uassaina		Part Numbers									
No. of Pos.	Keying Options	Housing Color	Receptacle Housing	Cover	Locking Device	Cover and Lever	Retainer Housing	Mating Pin Housing	Mating PCB Right-Angle	Header Vertical			
6	А	Black	284802-1										
0	В	Brown	284802-2	_	_	_	_	_	_	_			



Technical Features

No. of Positions: 6 Positions (2×3)

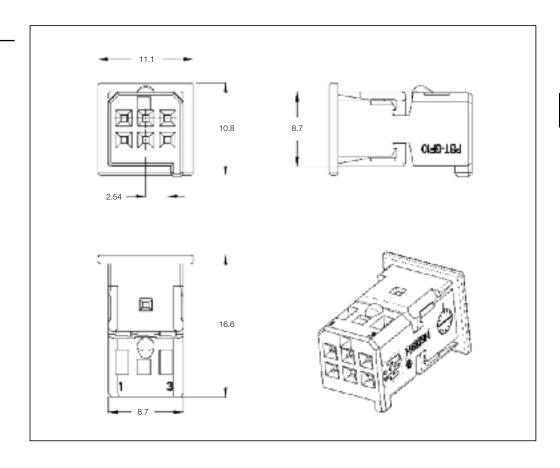
Housing Material: PBT GF10

Wire Size Range: 0.35-0.75 mm²

Product Specification: 108-18507-0

Application Specification:

—



No of	Varian			Part Numbers								
No. of Pos.	Keying Options		Receptacle Housing	Cover	Locking Device	Cover and Lever	Retainer Housing	Mating Pin Housing	Mating PCB Right-Angle	Header Vertical		
6	А	Black	1-968291-2									
O	В	Natural	2-968291-2	_	_	_	_	_	_	_		



Technical Features

No. of Positions: 6 Positions

Housing Material:

PBT GF10

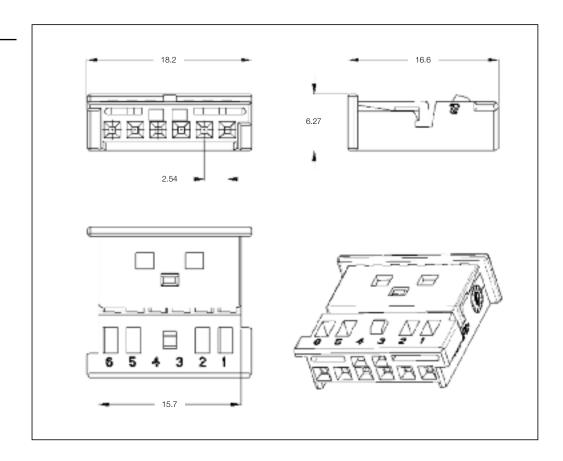
Wire Size Range: 0.20-0.75 mm²

Product Specification:

—

Application Specification:

—



No of	Varian	eying Housing		Part Numbers									
No. of Pos.	Options	Color	Receptacle Housing	Cover	Lever	Retainer Housing	Mating Pin Housing	Mating PC Right-Angle	B Header Vertical				
6	А	Black	1-1241370-3	_			_	_	_				
Ü	В	Natural	2-1241370-3	_	-	_	_	_	_				



Technical Features

No. of Positions: 6 Positions

Housing Material:

PBT GF20

Wire Size Range:

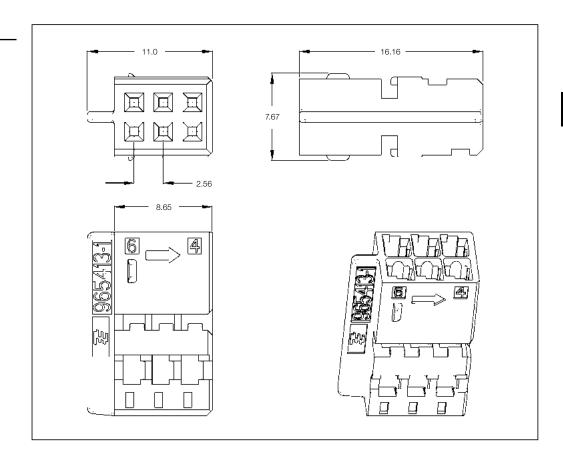
0.20-0.75 mm²

Product Specification:

—

Application Specification:

—



No of	Vardaa	Uaualaa				Part Numbers			
No. of Pos.	Keying Options	Housing Color	Receptacle Housing	Cover	Lever	Retainer Housing	Mating Pin Housing	Mating PC Right-Angle	3 Header Vertical
6	-	Black	965413-1	-	-	-	-	-	-



Technical Features

No. of Positions: 6 Positions (2×3)

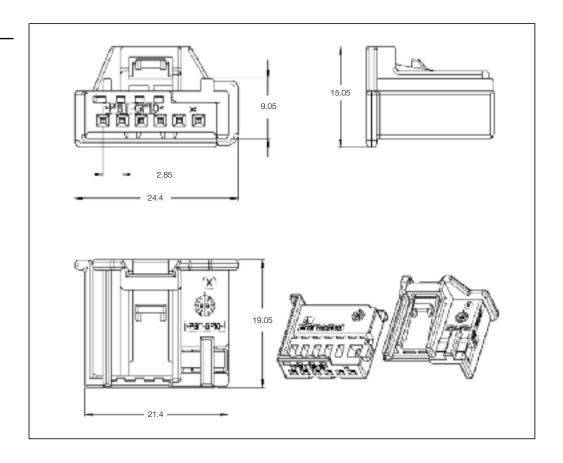
Housing Material: PBT GF10

Wire Size Range: 0.20-0.75 mm²

Product Specification:

Application Specification:

_



No. of	Vardaa	Ususina				Part Numbers							
No. of Pos.	Keying Options	Housing Color	Receptacle Housing	Cover	Lever	Retainer Housing	Mating Pin Housing	Mating PC Right-Angle	B Header Vertical				
		Black	1355082-1			1355081-1							
		Brown	1355082-2			1355081-2	_						
6	Α	White	1355082-3	-	-	1355081-3	-	-	-				
		Blue	1355082-4			1355081-4	_						
		White	1355082-5			_	_						



Technical Features

No. of Positions: 6 Positions kit

Housing Material:

PBT GF

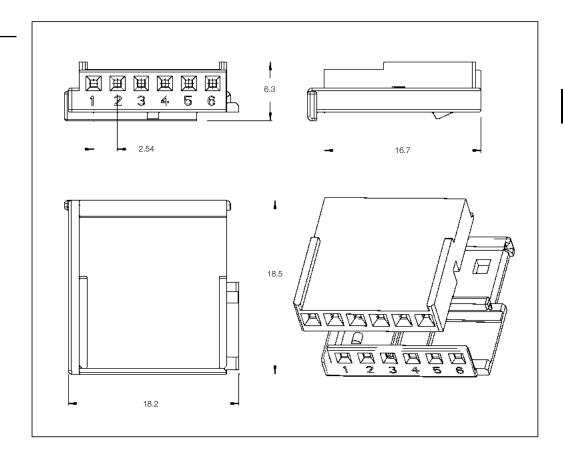
Wire Size Range: 0.20-0.75 mm²

Product Specification:

—

Application Specification:

—



No. of	Variana	Uassalma				Part Numbers			
No. of Pos.	Keying Options	Housing Color	Receptacle Housing	Cover	Lever	Retainer Housing	Mating Pin Housing	Mating PC Right-Angle	B Header Vertical
6	А	Black	1394005-1	-	-	-	-	-	-



Technical Features

No. of Positions: 6 Positions (2 \times 3)

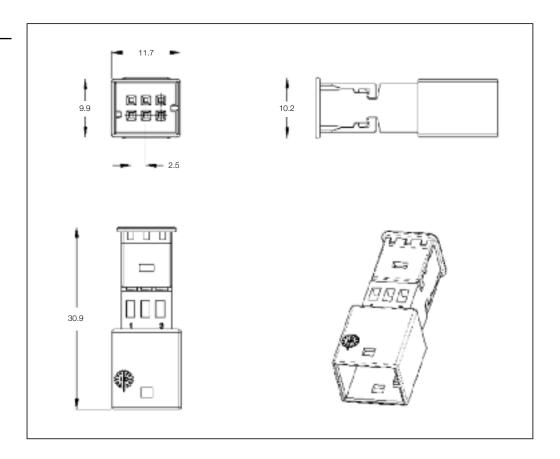
Housing Material:

PBT GF10

Wire Size Range: 0.20-0.75 mm²

Product Specification:

Application Specification:



6 Position Pin Housing

No. of	V audina	Uassaina			Part Numbers		Animou Matinou					
No. of Pos.	Keying Options	Housing Color	Pin Housing	Cover	Lever	Retainer Housing	Mating Receptacle Housing					
6	-	Gray	1-1418784-1	-	-	-	-					



Technical Features

No. of Positions: 6 Positions for Flex Foil Application

Housing Material:

PBT GF10

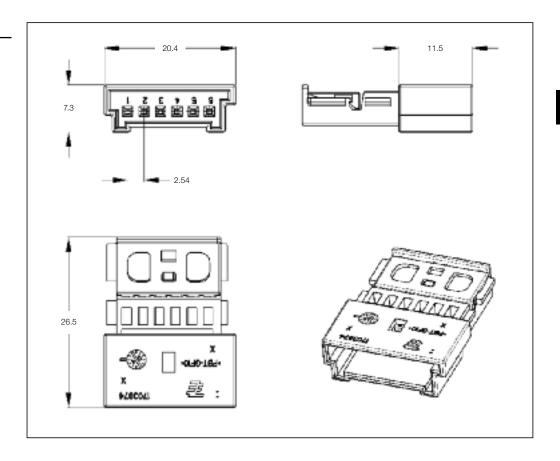
Wire Size Range: 0.20-0.75 mm²

Product Specification:

108-18620

Application Specification:

__



6 Position Pin Housing

No. of	V avriana	Ususias			Part Numbers		Mating Receptacle Housing				
No. of Pos.	Keying Options	Housing Color	Pin Housing	Cover	Lever	Retainer Housing					
6	А	Black	1703874-1	-	-	-	-				



Technical Features

No. of Positions: 6 Positions for Flex Foil Application

Housing Material:

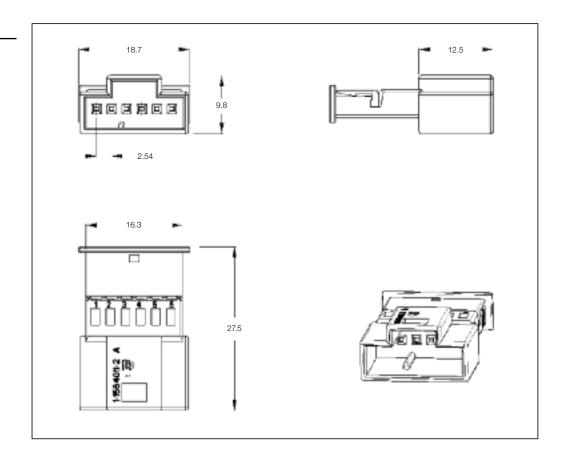
PBT GF10

Wire Size Range: 0.20-0.75 mm²

Product Specification: 108-18620

Application Specification:

__



6 Position Pin Housings

No. of	Kardan	Uassaina					
No. of Pos.	Keying Options	Housing Color	Pin Housing	Cover	Lever	Retainer Housing	Mating Receptacle Housing
6	А	Black	1-1564011-2	-	-	_	_
0	В	Natural	2-1564011-2	-	-	-	_



Technical Features

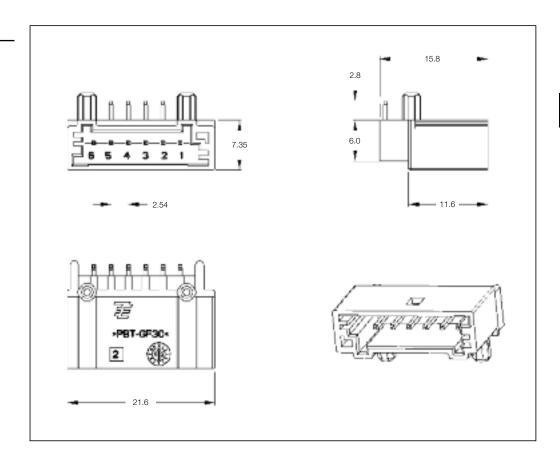
No. of Positions: 6 Position Assembly

Housing Material: PBT GF20

Material and Finish: CuSn, tin-lead plated

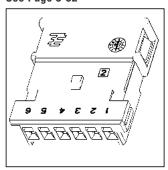
Product Specification: 108-18030

Application Specification: 114-18021



6 Position PCB Header

No. of	Varian	Uassaina			P	art Numbers		
Pos.	Keying Options	Housing Color	PCB He Right-Angle	eader Vertical	Cover	Cover and Lever	Retainer Housing	Mating Receptacle Housing
6	В	Natural	936287-2	-	-	-	-	936289-5





Technical Features

No. of Positions: 6 Positions

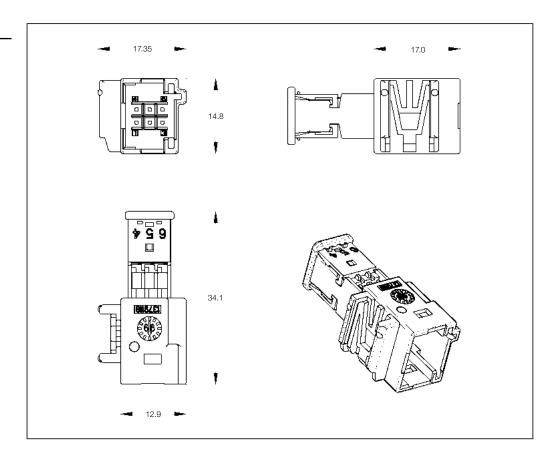
Housing Material: PBT GF20

Wire Size Range:

0.20-0.75 mm²

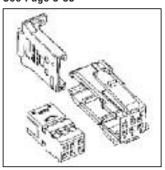
Product Specification: 108-15311

Application Specification: 411-15526



6 Position Pin Housings

No. of	Vania a	Uavaina			Par	t Numbers					
No. of Pos.	Keying Options	Housing Color	Pin Housing	Cover	Locking Device	Cover and Lever	Retainer Housing	Mating Counter Part			
		Black	1379118-1	-	-	-	-	185311-1			
6		White	1379118-2								
U	-	Green	1379118-3	-	-	-	-	-			
		Brown	1379118-4								





Technical Features

No. of Positions: 6 Positions with Board Locks

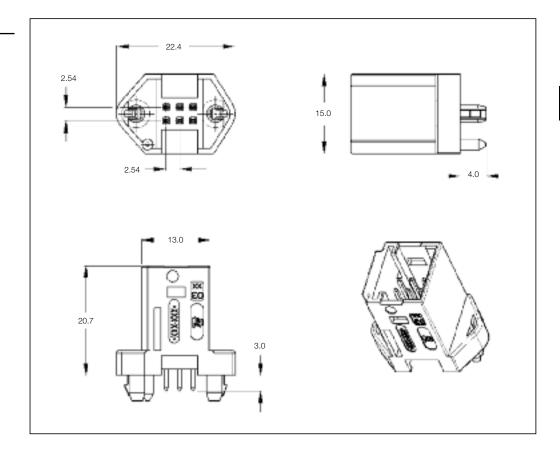
Housing Material: SPS GF20

Material and Finish: CuSn6, pre-tin plated

Product Specification: 108-15329

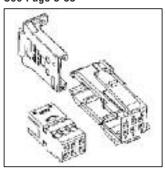
Application Specification:

__



6 Position PCB Header

N4	W				P	art Numbers		
No. of Pos.	Keying Options	Housing Color	PCB H Right-Angle	leader Vertical	Cover	Cover and Lever	Retainer Housing	Mating Counter Part
		Black	-	1379816-1				
6	-	Green	-	1379816-3	-	-	-	185311-1 and 953382
		Brown	-	1379816-4				





Technical Features

No. of Positions: 6 Positions with Ears

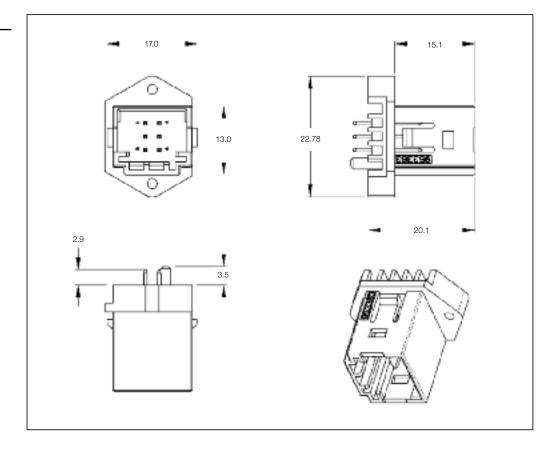
Housing Material: PBT GF20

Material and Finish: CuSn, post tin plated

Product Specification: 108-15199

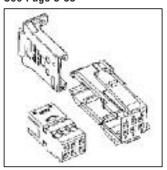
Application Specification:

__



6 Position PCB Header

No. of	V as sim m	Part Numbers						
No. of Pos.	Keying Options	Housing Color	PCB H	eader Vertical	Cover	Cover and Lever	Retainer Housing	Mating Counter Part
		Black	-	953363-1				
6		White		185311-1 and				
O	_	Brown	-	953363-3	_	_	-	953382
	-	Green	-	953363-4				





Technical Features

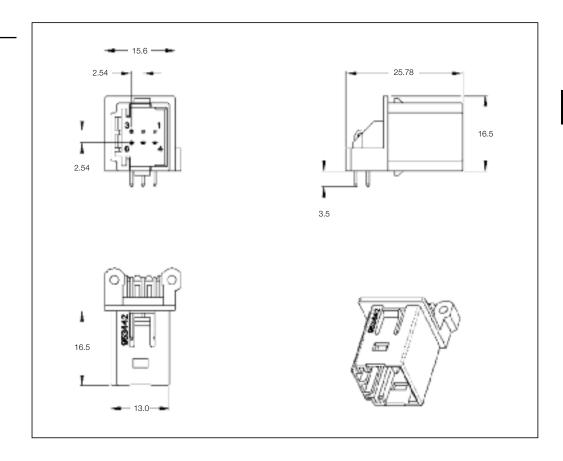
No. of Positions: 6 Positions with Ears

Housing Material: PBT GF20

Material and Finish: CuSn6, tin plated

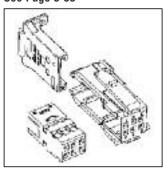
Product Specification: 108-15150

Application Specification:



6 Position PCB Header

N4	V d		Part Numbers					
No. of Pos.	Keying Options	Housing Color	PCB He Right-Angle	eader Vertical	Cover	Cover and Lever	Retainer Housing	Mating Counter Part
		Black	953442-1	-				
6		White	953442-2	-				
O	_	Brown	953442-3	-	_	_	_	953382
		Green	953442-4	-				





Technical Features

No. of Positions: 6 Positions with 1 Pin

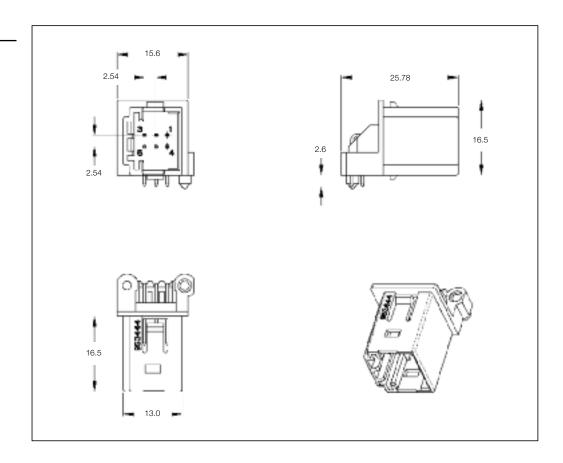
Housing Material: PBT GF20

Material and Finish: CuSn6, post tin plated

Product Specification: 108-15150

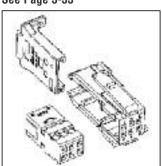
Application Specification:

__



6 Position PCB Header

No of	Varian	Uavaina	Part Numbers						
No. of Pos.	Keying Options	Housing Color	PCB He Right-Angle	eader Vertical	Cover	Cover and Lever	Retainer Housing	Mating Counter Part	
6	_	Black	953444-1	-	_	_		185311-1 and	
6	_	Brown	953444-2	-	_	_	_	953382	





Technical Features

No. of Positions: 6 Positions with 2 Pins

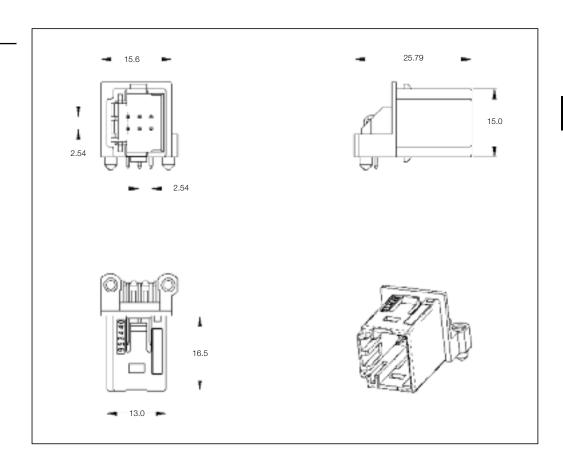
Housing Material: PBT GF20

Material and Finish: CuSn6, post tin plated

Product Specification: 108-15150


Application Specification:

__



6 Position PCB Header

N4	Keying Options	Housing Color	Part Numbers							
No. of Pos.			PCB He Right-Angle	eader Vertical	Cover	Cover and Lever	Retainer Housing	Mating Counter Part		
	- -	Black	953440-1	-	- 					
6		White	953440-2	-				185311-1 and		
O		Brown	953440-3	-		_	_	953382		
		Green	953440-4	-						





Technical Features

No. of Positions: 6 Positions

Housing Material: PBT GF15

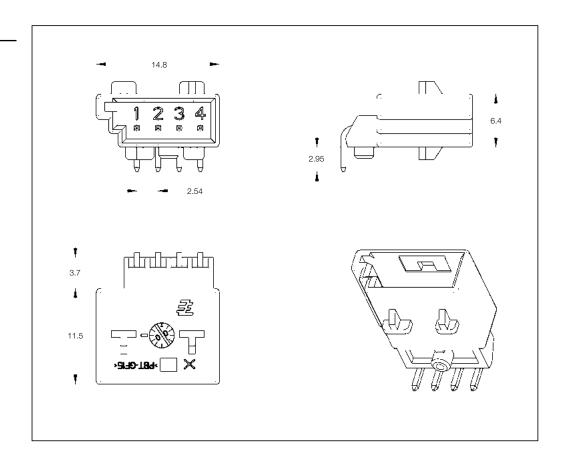
Material and Finish: CuMg 0.1, pre tinned

Product Specification:

__

Application Specification:

--



No. of	Keying	Uavaina	Part Numbers								
No. of Pos.	Options	Housing Color	PCB He Right-Angle	eader Vertical	Cover	Lever	Retainer Housing	Mating Receptacle Housing			
6	-	Black	1-1394172-1	-	-	-	-	-			



Technical Features

No. of Positions: 6 Positions

Housing Material: PBT GF15

Material and Finish:

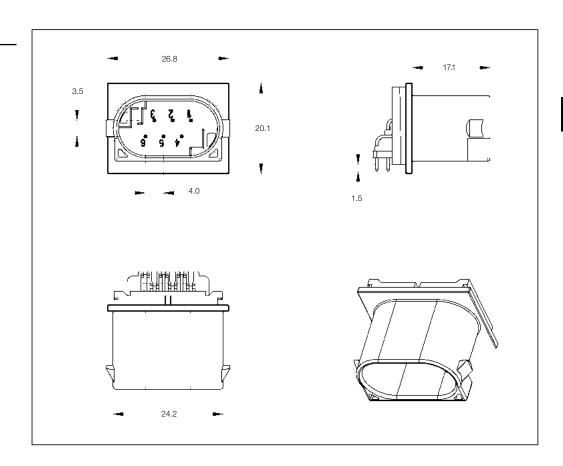
CuMg 0.1, pre tinned

Product Specification:

--

Application Specification:

--



No of	Vovina	Housing Color		Part Numbers								
No. of Pos.	Keying Options		PCB He Right-Angle	eader Vertical	Cover	Lever	Retainer Housing	Mating Receptacle Housing				
		Black	1241637-1	-	_		_	_				
O		Black	1241637-2	-	_	_	_	-				



Technical Features

No. of Positions: 6 Positions

Housing Material:

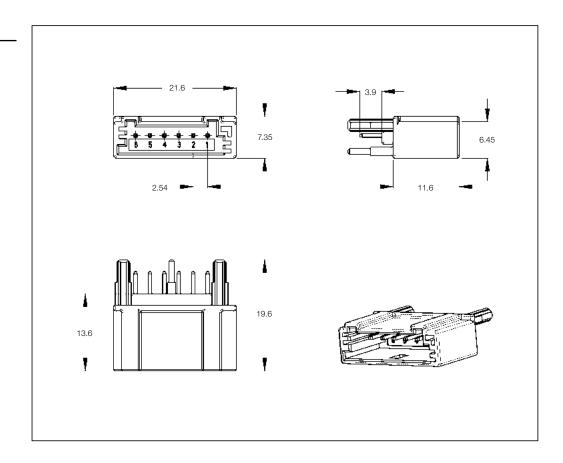
PBT GF20

Material and Finish: Bronze, tinned

Product Specification:

Application Specification:

--



No of	Keying Options	Housing Color		Part Numbers								
No. of Pos.			PCB He Right-Angle	eader Vertical	Cover	Lever	Retainer Housing	Mating Receptacle Housing				
6	-	Black	-	936640-2								
Ü		Gray	-	936640-3	· <u> </u>	_	_	-				



Technical Features

No. of Positions: 6 Position SMT

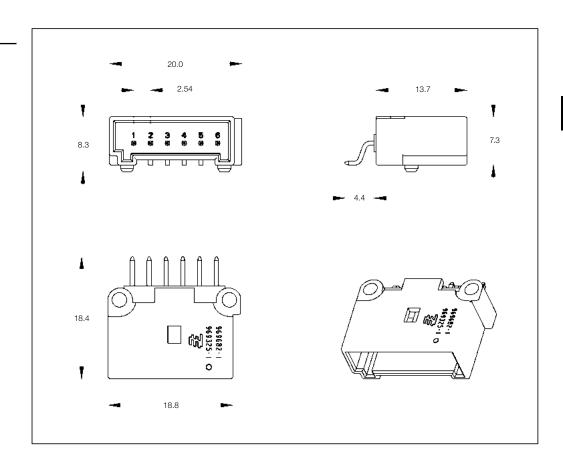
Housing Material: PCT GF20

Material and Finish: CuFe2, tinned

 $\label{lem:product_specification:} \textbf{Product Specification:}$

—

Application Specification:



	No. of	Keying	Hausina	Part Numbers								
_	No. of Pos.	Options	Housing Color	PCB Ho Right-Angle	eader Vertical	Cover	Lever	Retainer Housing	Mating Receptacle Housing			
	6	-	Black	-	969682-1	-	-	-	-			



Technical Features

No. of Positions: 8 Position Kit

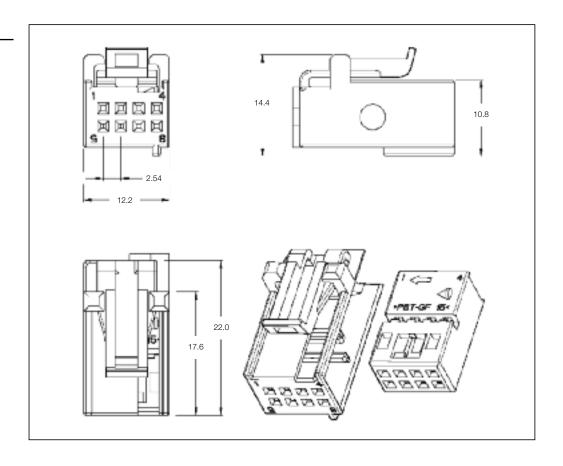
Housing Material: PA66 GF/PBT GF

Wire Size Range: 0.20-0.75 mm²

Product Specification: 108-20245

Application Specification:

—



8 Position Receptacle Housings

No. of	Variana	Housing Color		Part Numbers									
No. of Pos.	Keying Options		Receptacle Housing	Cover	Locking Device	Cover and Lever	Retainer Housing	Mating Pin Housing	Mating PCB Right-Angle	Header Vertical			
8	-	Black	1745000-3 1745000-4	-	-	-	-	284869-1	-	-			

Mating Pin Housing See Page 3-58





Technical Features

No. of Positions: 8 Positions

Housing Material:

PBT GF15

Wire Size Range:

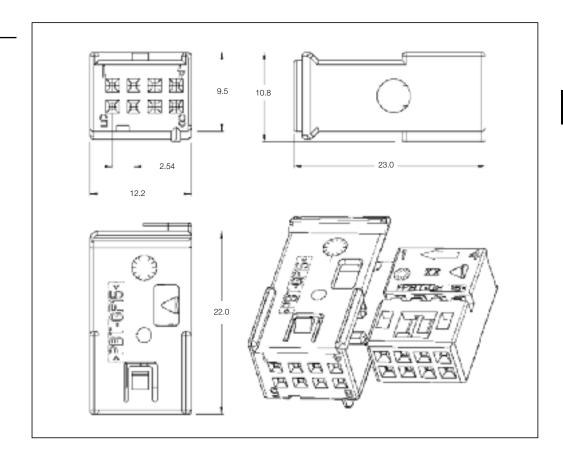
0.20-0.75 mm²

Product Specification:

_

Application Specification:

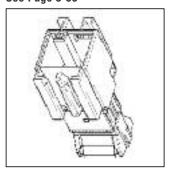
_



8 Position Receptacle Housings

No. of	Keying	Housing		Part Numbers									
No. of Pos.	Options	Housing Color	Receptacle Housing	Cover	Lever	Retainer Housing	Mating Pin Housing	Mating PC Right-Angle	B Header Vertical				
8	-	Black	965601-2	1-1534013-1	-	-	1-1564012-3	-	-				

Mating Pin Housing See Page 3-59





Technical Features

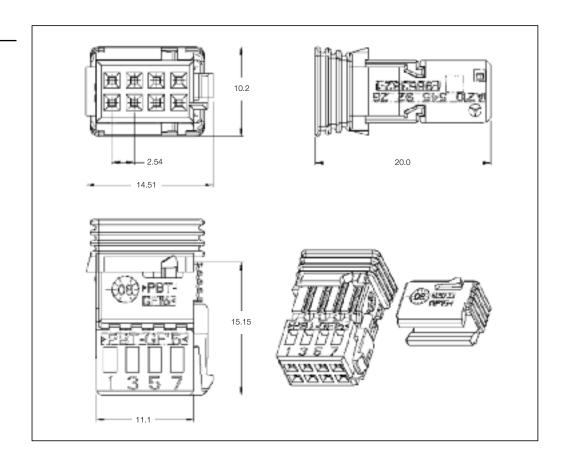
No. of Positions: 8 Positions (2×4)

Housing Material: PBT GF15

Wire Size Range: 0.35-0.75 mm²

Product Specification: 108-18411-1

Application Specification:



	No of	Keying Options	Housing Color		Part Numbers									
_	No. of Pos.			Receptacle Housing	Cover	Locking Device	Cover and Lever	Retainer Housing	Mating Pin Housing	Mating PCB Right-Angle	Header Vertical			
	8	Z	Dark Blue	9-965382-2	-	965383-1	-	-	-	-	-			



Technical Features

 $\label{eq:No. of Positions:} \textbf{No. of Positions:}$

8 Positions

Housing Material:

PBT GF10

Wire Size Range:

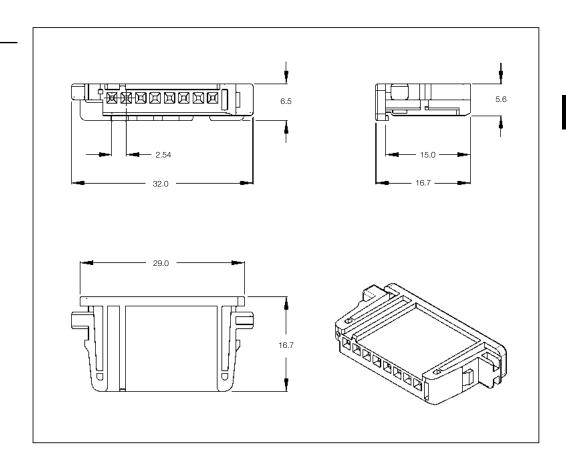
0.20-0.75 mm²

Product Specification:

_

Application Specification:

—



No of	Keying	Housing		Part Numbers									
No. of Pos.	Options	Color	Receptacle Housing	Cover	Lever	Retainer Housing	Mating Pin Housing	Mating PC Right-Angle	B Header Vertical				
	А	Natural	1743282-1					-					
0	В	Black	1-1743282-2				-						
0	В	Gray	1-1743282-3	-	_				-				
	В	Red	1-1743282-6	•									



Pin Housings

Technical Features

No. of Positions: 8 Position Kit

Housing Material:

PBT GF

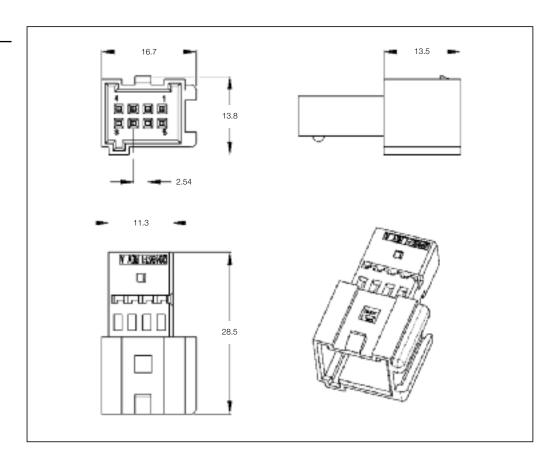
Wire Size Range: 0.75 mm² FR Max.

Product Specification:

—

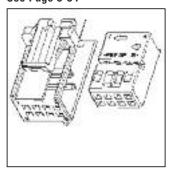
Application Specification:

--



8 Position Pin Housing

No of	Vanda a	Uassaina	Part Numbers							
No. of Pos.	Keying Options	Housing Color	Pin Housing	Cover	Locking Device	Cover and Lever	Retainer Housing	Mating Receptacle Housing		
8	-	Black	284869-1	-	-	_	-	1745000-1		





Pin Housings

Technical Features

No. of Positions: 8 Positions for Flex Foil Application

Housing Material:

PBT GF10

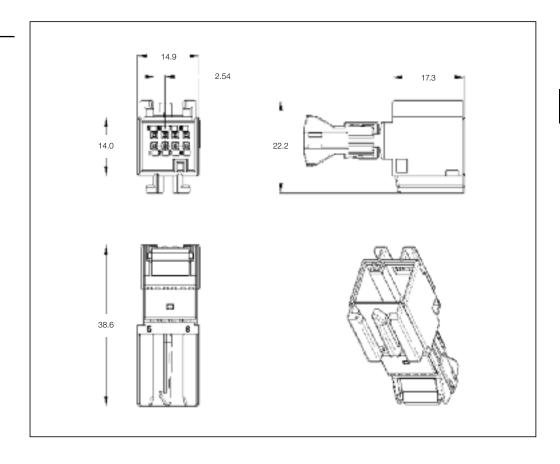
Wire Size Range: 0.20-0.75 mm²

 ${\bf Product\ Specification:}$

108-18808-1

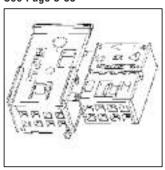
Application Specification:

__



8 Position Pin Housing

No. of	Vandaa	Hausian			Part Numbers		
No. of Pos.	Keying Options	Housing Color	Pin Housing	Cover	Lever	Retainer Housing	Mating Receptacle Housing
8		Black	1-1564012-3	_	_	_	965601-2
0	_	DIACK	1-1304012-3	_	_	_	1-1564013-1





Technical Features

No. of Positions: 8 Positions

Housing Material:

PBT GF20

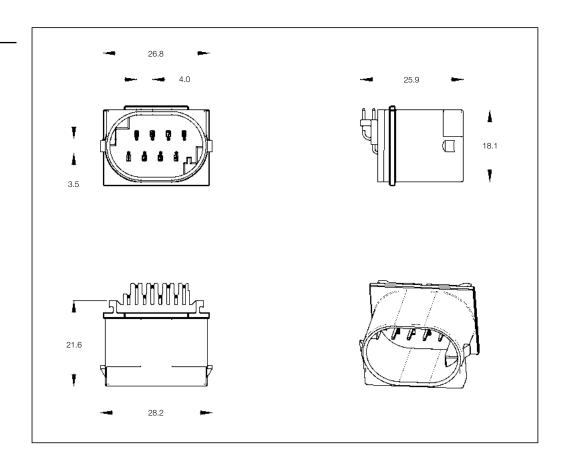
Material and Finish:

 $CuFe2,\ tinned$

Product Specification:

—

Application Specification:



No. of	Kovina	Uavaina	Part Numbers								
No. of Pos.	Keying Options	Housing Color	PCB He Right-Angle	eader Vertical	Cover	Lever	Retainer Housing	Mating Receptacle Housing			
8	-	Black	1-967658-1	-	-	-	-	-			



Technical Features

No. of Positions: 8 Positions

Housing Material: PBT GF15

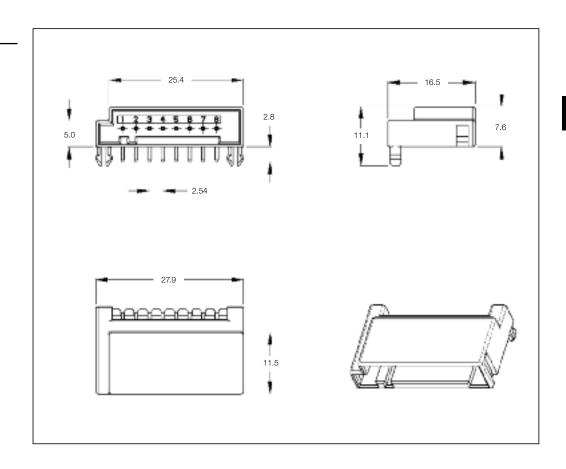
Material and Finish:

Copper Alloy, tinned

Product Specification:

__

Application Specification:



No of	Keying Options	Housing		Part Numbers									
No. of Pos.		Color	PCB He Right-Angle	eader Vertical	Cover	Lever	Retainer Housing	Mating Receptacle Housing					
		Natural	1743284-1	-									
0		Black	1-1743284-2	-									
8	_	Gray	1-1743284-3	-	_	_	_	-					
	-	Red	1-1743284-6	-	•								



Technical Features

No. of Positions: 8 Positions

Housing Material:

PBT GF15

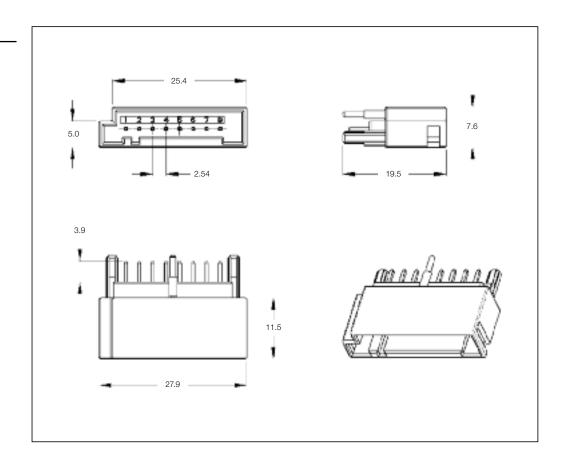
Material and Finish:

Bronze, tinned

Product Specification:

--

Application Specification:



No of	Keying	Housing		Part Numbers								
No. of Pos.	Options	Color	PCB F Right-Angle	leader Vertical	Cover	Lever	Retainer Housing	Mating Receptacle Housing				
		Natural	_	1743386-1								
8		Black	-	1-1743386-2								
0		Gray	-	1-1743386-3	-	-	_	_				
		Red	_	1-1743386-6								



Pin Housings


Technical Features

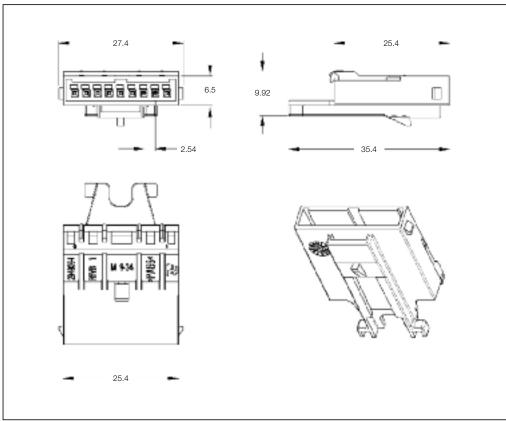
No. of Positions: 9 Positions

Housing Material:

PA66

Wire Size Range:





9 Position Pin Housing

No. of	V avriana	Uavaina			Part Numbers				
No. of Pos.	Keying Options	Housing Color	Pin Housing	Cover	Lever	Retainer Housing	Mating Receptacle Housing		
9	-	Black	284803-1	-	-	-	-		



Technical Features

No. of Positions: 10 Positions (2 \times 5)

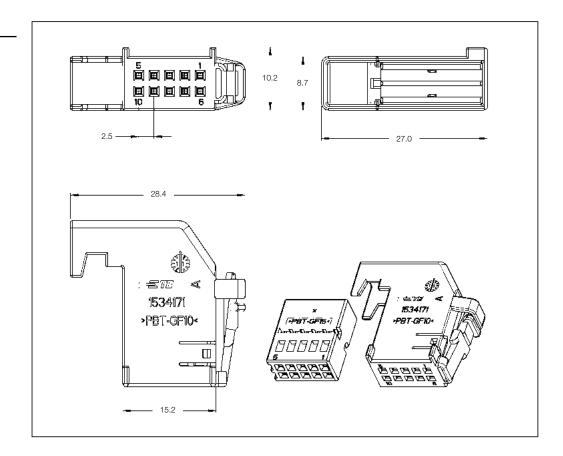
Housing Material:

PBT GF15

Wire Size Range: 0.14-0.75 mm²

Product Specification: 108-18924

Application Specification: 114-18630



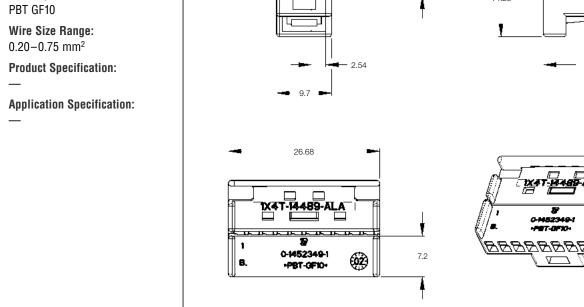
No. of	Varian	, , , , , , ,		Part Numbers									
No. of Pos.	Keying Options		Receptacle Housing	Cover	Locking Device	Cover and Lever	Retainer Housing	Mating Pin Housing	Mating PCE Right-Angle	B Header Vertical			
10	-	Black	1534125-1	1-1534171-1	-	-	-	-	-	969587-1			



Technical Features

No. of Positions: 10 Position for Header with Shorting Bars

Housing Material:



西西西西西西西西西

5.05

14.25

No. of	Variana	Uassalma		Part Numbers									
No. of Pos.	Keying Options	Housing Color	Receptacle Housing	Cover	Lever	Retainer Housing	Mating Pin Housing	Mating PC Right-Angle	B Header Vertical				
10	-	Natural	1452349-1	-	-	-	-	-	-				



Technical Features

No. of Positions:

10 Positions

Housing Material:

PBT GF10

Wire Size Range:

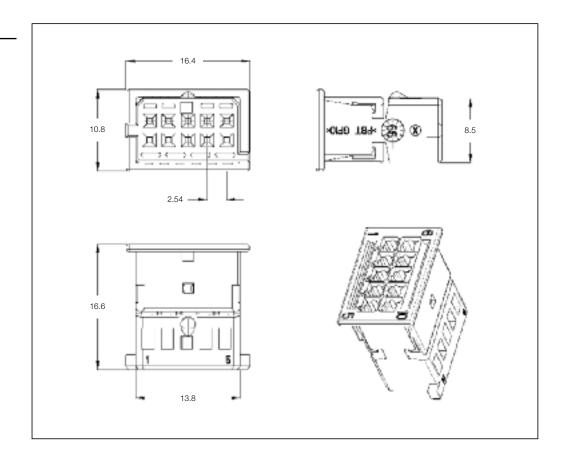
 $0.20 - 0.75 \ mm^2$

 ${\bf Product\ Specification:}$

108-18507

Application Specification:

—



No of	Varian	Housing -			Part Numbers								
No. of Pos.	Keying Options	Color	Receptacle Housing	Cover	Lever	Retainer Housing	Mating Pin Housing	Mating PC Right-Angle	B Header Vertical				
	А	Black	1-968636-2										
10	В	Natural	2-968636-2										
10	С	Blue	3-968636-2	-	-	_	-	_	_				
	D	Violet	4-968636-2										



Technical Features

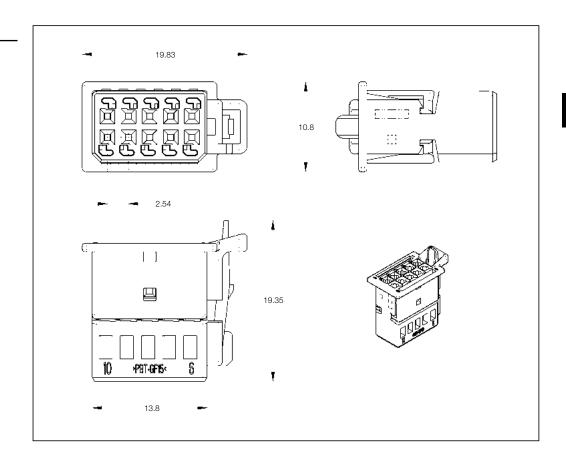
No. of Positions: 10 Positions (2 \times 5)

Housing Material: PBT GF15

Wire Size Range: 0.20-0.75 mm²

Product Specification: 108-18590-0

Application Specification: 114-13143



No of	Varian	Haveine	Part Numbers										
No. of Pos.	Keying Options	Housing Color	Receptacle Housing	Cover	Lever	Retainer Housing	Mating Pin Housing	Mating PC Right-Angle	B Header Vertical				
10	Α	Black	1488973-1	_	_	_	_	_	_				
10	В	Black	1488973-2	_	-	_	_	_	_				



Technical Features

No. of Positions:

10 Positions with ACTION PIN

Housing Material:

PET GF30

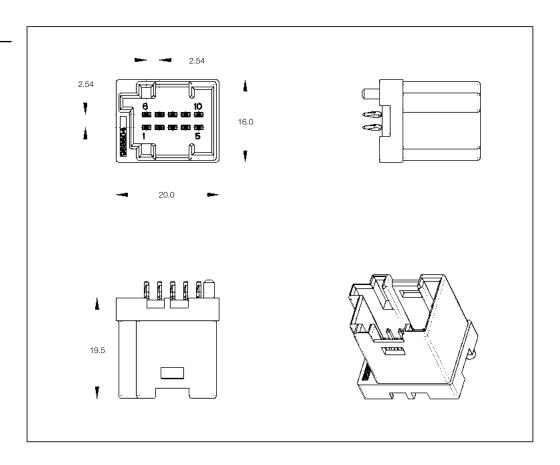
Material and Finish:

CuNiSi, tinned

Product Specification:

—

Application Specification:



10 Position PCB Header with ACTION PIN

No of	K assima	Uassaina			Pa	rt Numbers		
No. of Pos.	Keying Options	Housing Color	PCB Ho Right-Angle	eader Vertical	Cover	Lever	Retainer Housing	Mating Receptacle Housing
10		Black	-	967741-1	_		_	
10	_	Natural	-	967741-2	_	_	_	-



Technical Features

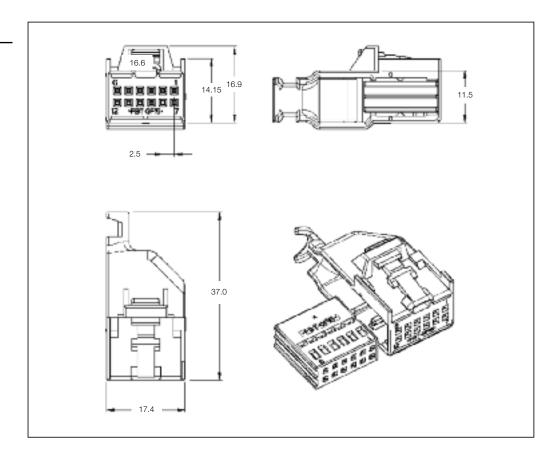
No. of Positions: 12 Positions (2×6)

Housing Material: PBT GF15

Wire Size Range: 0.14-0.75 mm²

Product Specification: 108-18924

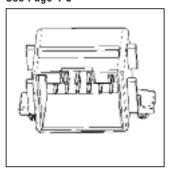
Application Specification: 114-18630



12 Position Receptacle Housings

No. of	V avrim m	Uassaina			Par	t Numbers			
No. of Pos.	Keying Options	Housing Color	Receptacle Housing	Cover	Locking Device	Cover and Lever	Retainer Housing	Mating Pin Housing	Mating PCB Header Right-Angle Vertical
12	٨	Plack	1534100-1	1-1534096-1 (Cod A black)	_		_	_	967250-1
12	A	Black	1334100-1	1-1534096-2 (Cod B brown)	_	_	_	

Mating Header See Page 4-8





Technical Features

No. of Positions: 12 Positions

Housing Material:

PBT GF20

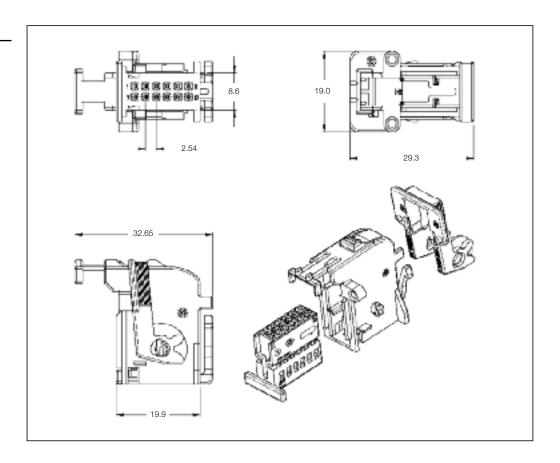
Wire Size Range: 0.20-0.75 mm²

Product Specification:

108-18546-0

Application Specification:

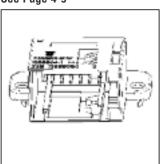
114-18173-0



12 Position Receptacle Housings

No. of	Variana					Part Nu	ımbers			
No. of Pos.	Keying Options		Receptacle Housing	Cover	Locking Device	Cover and Lever	Retainer Housing	Mating Pin Housing	Mating PCB Right-Angle	Header Vertical
12	-	Black	968473-1	-	-	929051-1	-	-	1355505-1	

Mating Header See Page 4-9





Technical Features

No. of Positions:

12 Positions (2nd Generation)

Housing Material:

PBT GF20

Wire Size Range:

0.35-0.75 mm²

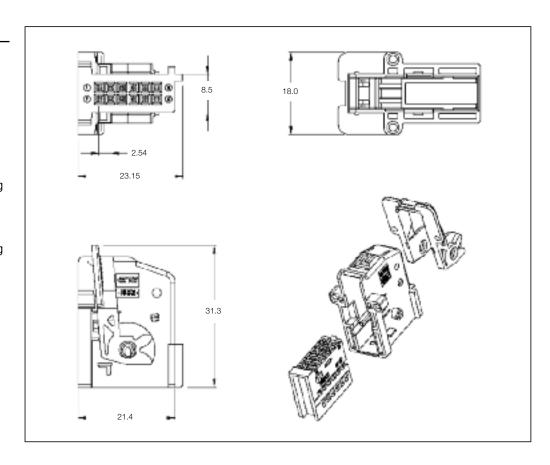
Product Specification:

108-15261 Receptacle Housing

108-15039 108-15139 Cover and Lever

Application Specification:

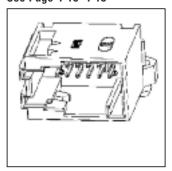
411-15653 Receptacle Housing 411-15554 411-15565 Cover and Lever



12 Position Receptacle Housings

No. of	Keying	Housing				Part Numbers			
No. of Pos.	, ,		Receptacle Housing	Cover	Locking Device	Cover and Lever	Retainer Housing	Mating Pin Housing	Mating PCB Header Right-Angle Vertical
						1379095-1 (Brown)			
						1379095-2 (Blue)	_		185740-1 953130-1 1379030-1 1379114-1
10		Dlook	1379219-1			1379096-3 (Black)	_		13/9030-1 13/9114-1
12	_	Black	13/9219-1	_	_	1379096-1 (Brown/Wire Output 90°)		_	E
						1379096-2 (Blue/Wire Output 90°)	_		For application see customer drawing
						1379096-3 (Black/Wire Output 90°)	_		

Mating Header See Page 4-10-4-13





Technical Features

No. of Positions:

12 Positions (1st Generation)

Housing Material:

PBT GF20

Wire Size Range:

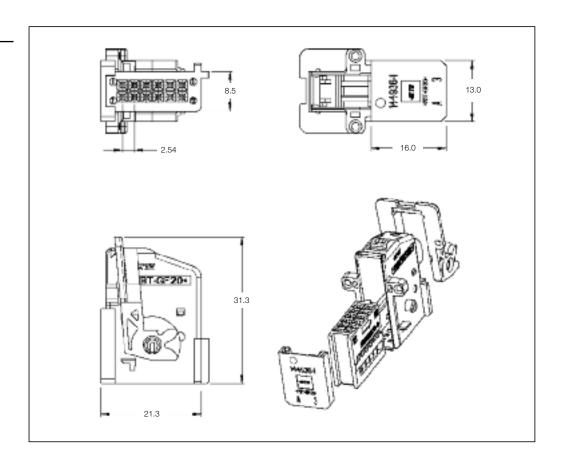
0.35-0.75 mm²

Product Specification:

108-15139

Application Specification:

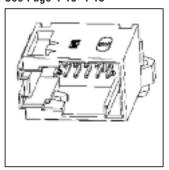
411-15565



12 Position Receptacle Housings

No. of	Karaha a	Housing -		Part Numbers							
No. of Pos.	Keying Options	Color	Receptacle Housing	Cover	Locking Device	Cover and Lever	Retainer Housing	Mating Pin Housing	Mating PCB Header Right-Angle Vertical		
		Black	185300-1	-	144936-1	-					
		Brown	-	-	-	185341-1 (Wire Output 0°)			185740-1 953130-1 1379114-1		
12	_	Blue	-	_	_	185341-2 (Wire Output 0°)	_	_	185740-3 953130-3 1379030-3 1379114-3		
		Brown	_	_	-	185343-1 (Wire Output 90°)			For application see		
		Blue	-	-	-	185343-2 (Wire Output 90°)	•		customer drawing		

Mating Header See Page 4-10-4-13





Technical Features

Application:

Steering Switch

No. of Positions:

12 Positions

Housing Material:

PA66 GF13

Wire Size Range:

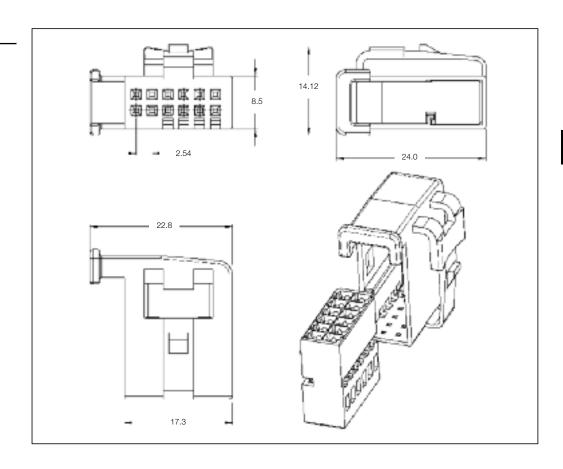
 $0.35 - 0.75 \; mm^2$

Product Specification:

108-20221

Application Specification:





No of	o. of Keying os. Options	Housing Color		Part Numbers								
Pos.			Receptacle Housing	Cover	Locking Device	Cover and Lever	Retainer Housing	Mating Pin Housing	Mating PCB Right-Angle	Header Vertical		
12	-	Black	284322-1	284321-1	-	-	-	-	-	-		



Technical Features

 $\label{eq:No. of Positions:} \textbf{No. of Positions:}$

12 Positions

Housing Material:

PA66 GF

Wire Size Range:

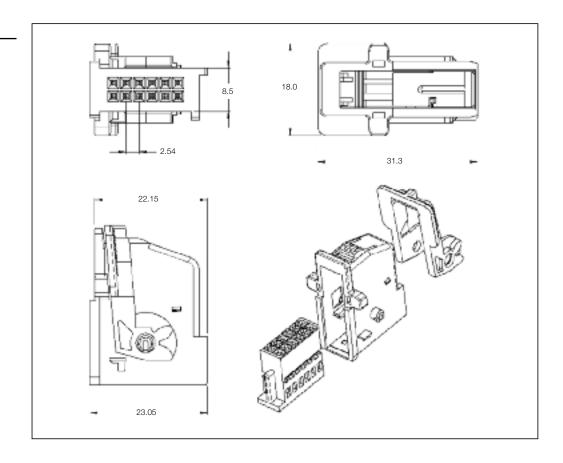
0.35-0.75 mm²

Product Specification:

108-20222

Application Specification:

411-15565



N4	Keying Options	Housing	Part Numbers								
No. of Pos.		Housing Color	Receptacle Housing	Cover	Locking Device	Cover and Lever	Retainer Housing	Mating Pin Housing	Mating PCB Right-Angle	Header Vertical	
	1	Black	284442-1	-	-	284443-1 & -4					
12	2	Blue	-	-	-	284443-2 & -5	-	_	_	-	
	3	Brown	-	-	-	284443-3 & -6					



Pin Housings

Technical Features

No. of Positions: 12 Positions

Housing Material:

PBT GF10

Wire Size Range:

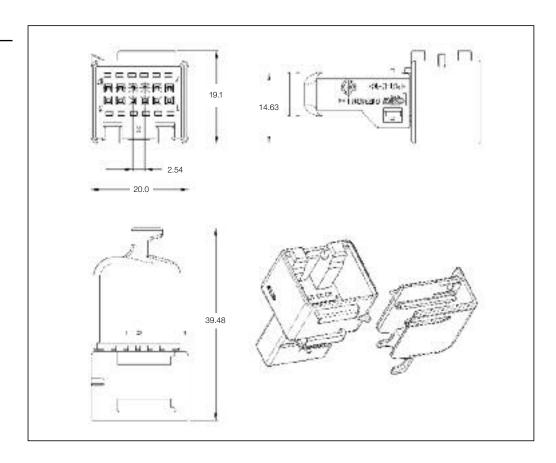
0.20-0.75 mm²

Product Specification:

Application Specification:

Product Drawing:

1534842



12 Position Pin Housing

No. of	of Keying	Housing	Part Numbers							
No. of Pos.	Options	Color	Pin Housing	Cover	Lever	Retainer Housing	Mating Receptacle Housing			
12	А	Black	1-1534840-1	1534841-1	-	-	1534100-1 + 1534193 or 1534196			



Technical Features

No. of Positions:

12 Position Assembly (2×6)

Housing Material:

PBT GF15

Material and Finish:

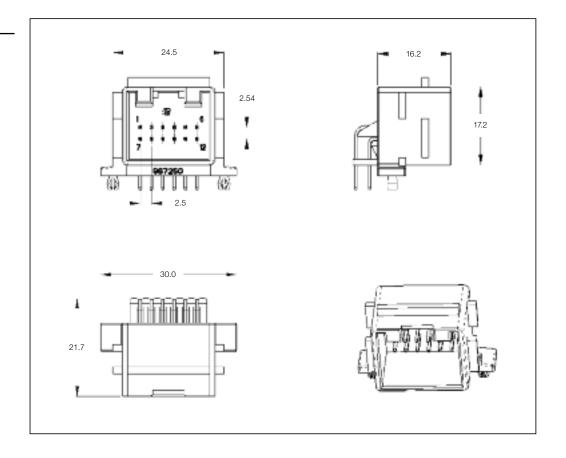
CuSn, tin plated

Product Specification:

108-18692-0

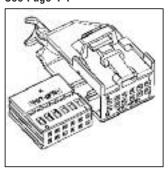
Application Specification:

__



12 Position PCB Header

No. of	Keying Options	Housing Color	Part Numbers							
Pos.			PCB He Right-Angle	eader Vertical	Cover	Cover and Lever	Retainer Housing	Mating Receptacle Housing		
12	-	Black	967250-1	-	-	-	-	1534100-1		





Technical Features

 $\label{eq:No. of Positions:} \textbf{No. of Positions:}$

12 Positions

Housing Material:

PA66 GF10 + GF20

Material and Finish:

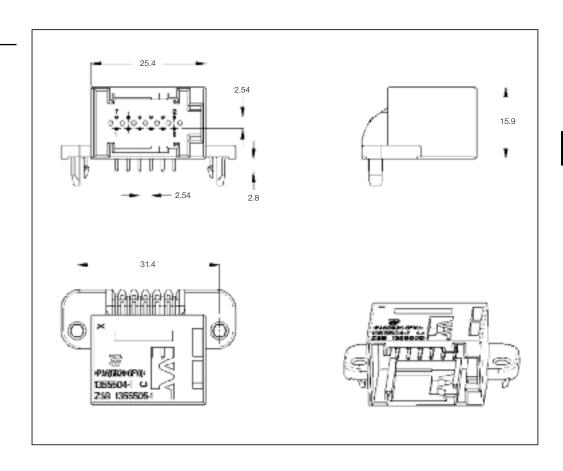
CuSn, tin plated

Product Specification:

108-18671-0

Application Specification:

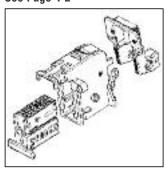
114-18314-0



12 Position PCB Header

No. of	Keying Options		Part Numbers							
Pos.			PCB He	eader Vertical	Cover	Cover and Lever	Retainer Housing	Mating Receptacle Housing		
	Z	Black	1355505-1	-			_	968473-1		
12	В	Light-Gray	1355505-3	-		_				
	В	Light-Gray	1355505-4 *	_						

^{*)} Material: CuSn + CuFe.





Technical Features

No. of Positions:

12 Positions with Board Locks

Housing Material:

PBT GF20

Material and Finish:

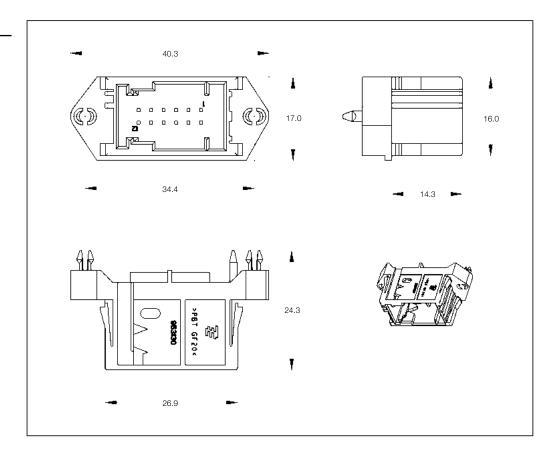
CuSn6, post tin

Product Specification:

108-15180

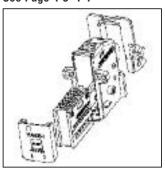
Application Specification:

—



12 Position PCB Header with Board Locks

No of	Keying	Housing Color	Part Numbers								
No. of Pos.	Options		PCB He Right-Angle	eader Vertical	Cover	Lever	Retainer Housing	Mating Receptacle Housing			
		Black	-	953130-1		-	-	185300-1 or 1379219-1			
12	-	Blue	-	953130-2							
		Brown	-	953130-3			13/9219-1				





Technical Features

No. of Positions: 12 Positions

Housing Material:

SPS GF20

Material and Finish:

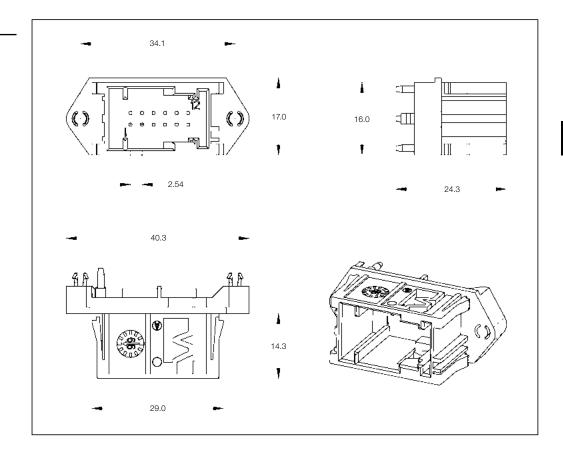
CuSn6, post tin

Product Specification:

108-15180

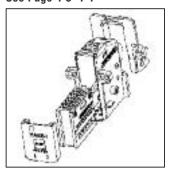
Application Specification:

—



12 Position PCB Header

N4	Keying Options	Housing	Part Numbers							
No. of Pos.		Housing Color	PCB H Right-Angle	leader Vertical	Cover	Lever	Retainer Housing	Mating Receptacle Housing		
		Black	-	1379114-1				185300-1 or		
12	-	Blue	-	1379114-2	-	_	-			
		Brown	-	1379114-3				1379219-1		





Technical Features

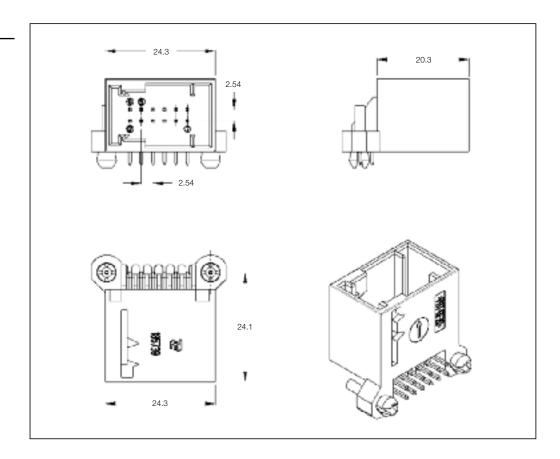
No. of Positions: 12 Positions with Board Locks

Housing Material: SPS GF20

Material and Finish: See customer drawing

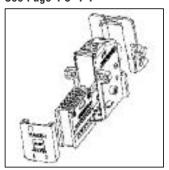
 $\label{lem:product Specification:} \textbf{Product Specification:}$

Application Specification:



12 Position PCB Header with Board Locks

No of	Keying Options	Housing Color	Part Numbers								
No. of Pos.			PCB He Right-Angle	eader Vertical	Cover	Lever	Retainer Housing	Mating Receptacle Housing			
		Black	185740-1	-				185300-1 or			
12		Blue	185740-2	-		-					
12	_	Brown	185740-3	-			_	1379219-1			
		Blue	1-185740-2	-							





Technical Features

No. of Positions: 12 Positions

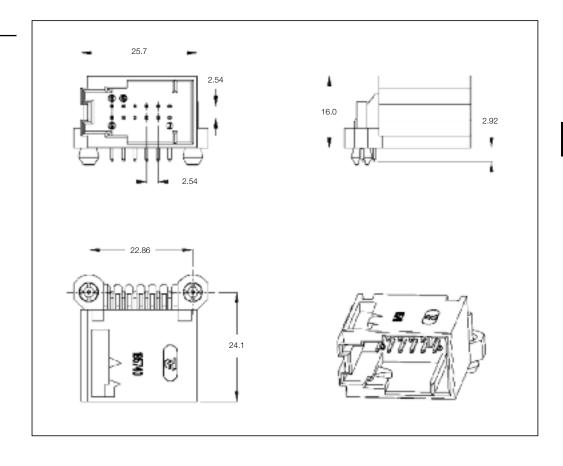
Housing Material: PBT GF20

Material and Finish: CuSn6, post tin plated

Product Specification: 108-15159

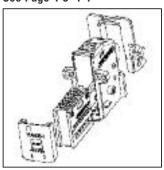
Application Specification:

__



12 Position PCB Header

No of	V as sim m	Keying Housing Options Color	Part Numbers							
No. of Pos.	Options		PCB He Right-Angle	eader Vertical	Cover	Cover and Lever	Retainer Housing	Mating Counter Part		
10	-	Blue	1379030-1	-	_			185300-1 or		
12		Brown	1379030-3	-	_	-	_	1379219-1		





Pin Housings

Technical Features

 $\label{eq:No. of Positions:} \textbf{No. of Positions:}$

12 Positions

Housing Material:

PBT GF20

Wire Size Range:

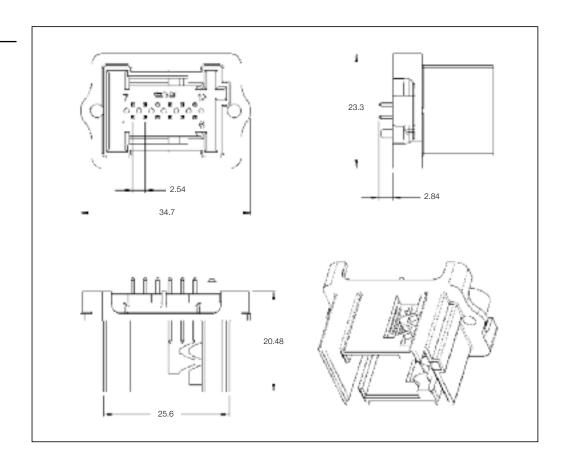
0.20-0.75 mm²

Product Specification:

__

Application Specification:

__



12 Position Pin Housing

No. of	V as sim m	Housing	Part Numbers							
No. of Pos.	Keying Options	Housing Color	Pin Housing	Cover	Lever	Retainer Housing	Mating Receptacle Housing			
12	-	Natural	967289-1	-	-	-	-			



Technical Features

No. of Positions:

12 Positions with Board Locks

Housing Material:

PCT GF30

Material and Finish:

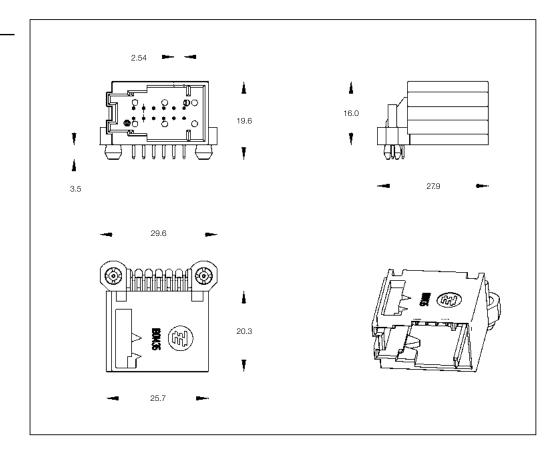
CuSn6, post tin

Product Specification:

108-15388

Application Specification:

—



12 Position PCB Header with Board Locks

No of	Keying		Part Numbers							
No. of Pos.	Options		PCB He Right-Angle	eader Vertical	Cover	Lever	Retainer Housing	Mating Receptacle Housing		
10	-	Black	1801434-1	-			-	_		
12		Brown	1801434-2	-	_	-		_		



Technical Features

No. of Positions: 12 Positions

Housing Material:

PBT GF15

Material and Finish:

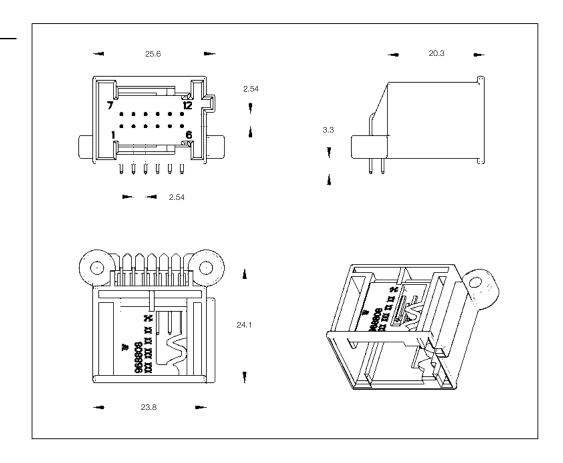
CuFe2, tinned

Product Specification:

—

Application Specification:

__



12 Position PCB Header with Board Locks

No of	Keying Options	Hausing	Part Numbers							
No. of Pos.		Housing Color	PCB H Right-Angle	leader Vertical	Cover	Lever	Retainer Housing	Mating Receptacle Housing		
12	А	Black	_	1-967582-1	_	_	_	_		



Technical Features

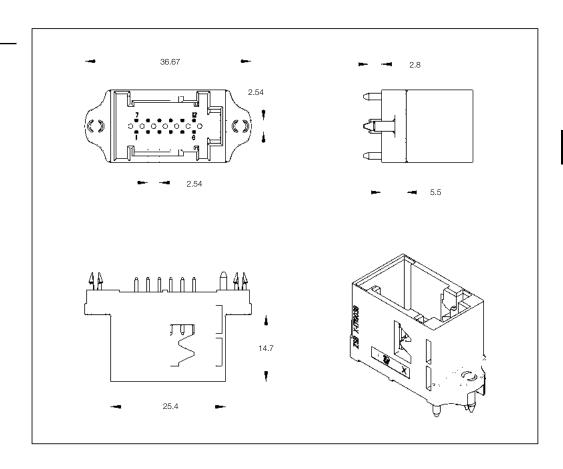
No. of Positions: 12 Position MODU II Header

Housing Material: PPA GF25

Material and Finish: CuSn6, tinned

Product Specification: 108-18983

Application Specification:



12 Position PCB Header MODU II

No of	Vandaa	(eying Housing		Part Numbers							
No. of Pos.	Options	Color	PCB F Right-Angle	leader Vertical	Cover	Lever	Retainer Housing	Mating Receptacle Housing			
12	A	Black	-	1-1719039-7	-	-	-	-			



Technical Features

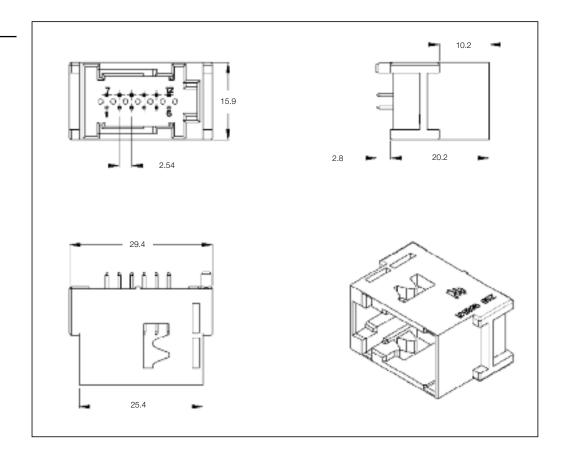
No. of Positions: 12 Position MODU II

Housing Material: PA66 GF30

Material and Finish: See customer drawing

Product Specification: 108-20206

Application Specification:



12 Position PCB Header MODU II

No of	Kovina	Ususina		Part Numbers							
No. of Pos.	Keying Options	Housing Color	PCB H Right-Angle	eader Vertical	Cover	Lever	Retainer Housing	Mating Receptacle Housing			
	А	Black	-	967646-1							
	В	Green	-	967646-2							
12	С	Blue	-	967646-3		_					
12	С	Blue	-	967646-6	_	_	_	-			
	С	Gray	-	967646-9							
	А	Black	-	1-967646-1							



Technical Features

 $\label{eq:No. of Positions:} \textbf{No. of Positions:}$

12 Positions

Housing Material:

PBT GF20

Material and Finish:

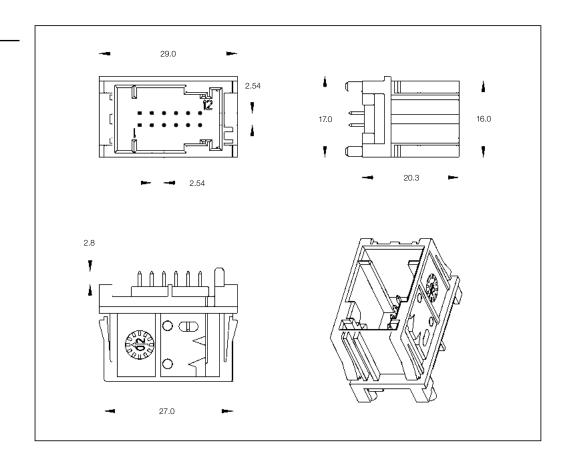
CuSn6, post tin

Product Specification:

--

Application Specification:

--



No. of	Vandaa	Keying Housing Options Color		Part Numbers							
No. of Pos.	Options		PCB H Right-Angle	eader Vertical	Cover	Lever	Retainer Housing	Mating Receptacle Housing			
12		Blue	-	1379640-2			_	_			
12	_	Brown	_	1379640-3	_			_			



Technical Features

No. of Positions: 12 Positions

Housing Material:

PBT GF20

Material and Finish:

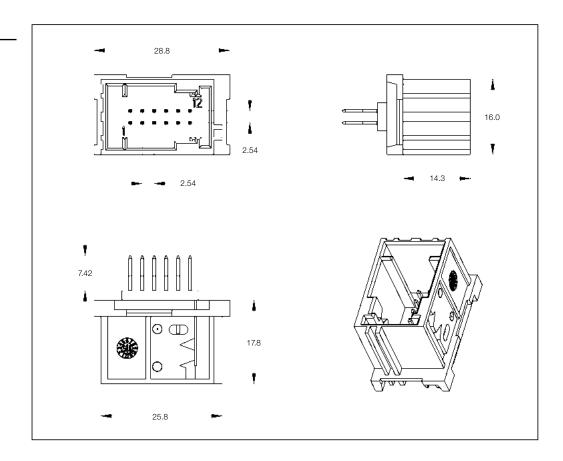
 $CuSn6,\ post\ tin$

Product Specification:

__

Application Specification:

_



N4	Keying Options	Housing Color		Part Numbers							
No. of Pos.			PCB H Right-Angle	eader Vertical	Cover	Lever	Retainer Housing	Mating Receptacle Housing			
		Black	-	185526-1				_			
12	-	Blue	-	185526-2	-	-	-	-			
		Brown	-	185526-3							



Technical Features

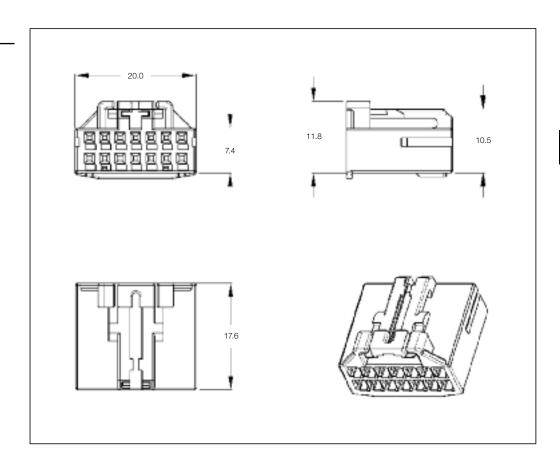
No. of Positions: 14 Position Assembly

Housing Material: PBT GF15

Wire Size Range: 0.20-0.75 mm²

Product Specification: 108-61052

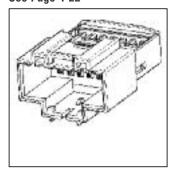
Application Specification: 114-18021



14 Position Receptacle Housings

N4	V!				Part Numbers						
No. of Pos.	Keying Options	Housing Color	Receptacle Housing	Cover	Locking Device	Cover and Lever	Retainer Housing	Mating Pin Housing	Mating PCB Right-Angle	Header Vertical	
		Black	936124-1					936126-1			
14	-	Yellow	936124-2	-	-	-	-	936126-2	-	-	
		Yellow	1-936124-2								

Mating Pin Housing See Page 4-22





Technical Features

No. of Positions: 14 Positions

Housing Material:

PBT GF15

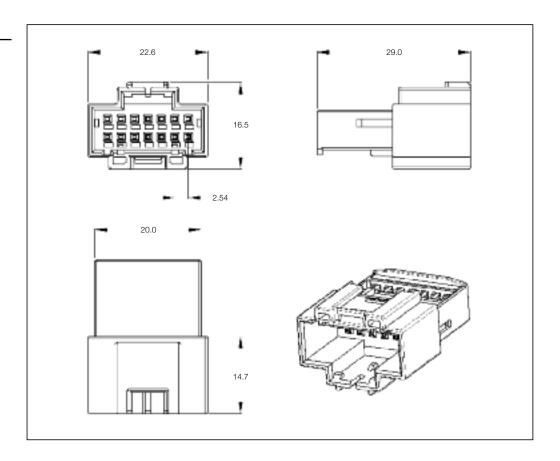
Wire Size Range:

0.25-0.75 mm² **Product Specification:**

108-18030

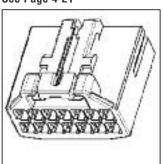
Application Specification:

114-18021



14 Position Pin Housings

No of	Varian	Uavaina			Par	t Numbers		
No. of Pos.	Keying Options	Housing Color	Pin Housing	Cover	Locking Device	Cover and Lever	Retainer Housing	Mating Receptacle Housing
14	_	Black	936126-1	-	-	_	-	936124-1
14	_	Yellow	936126-2		-	_	-	936124-2





Technical Features

No. of Positions: 16 Position or 8 Position + 4 Shorting Bars

Housing Material:

PBT GF10

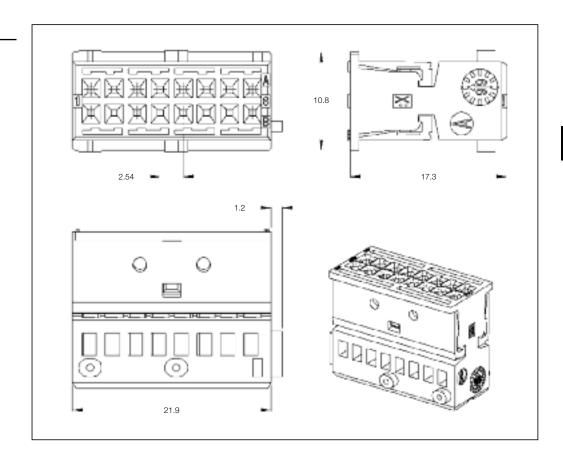
Wire Size Range: 0.35-0.75 mm²

Product Specification:

108-15308

Application Specification:

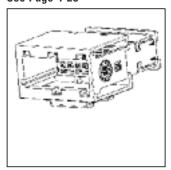
411-15629



16 Position Receptacle Housings

	Keying Options	- Housing	Part Numbers								
No. of Pos.		Housing Color	Receptacle Housing	Cover	Locking Device	Cover and Lever	Retainer Housing	Mating Pin Housing	Mating PCB Right-Angle	Header Vertical	
		Green	953892-1					953893-1			
		Gray	1-953892-1					1-953893-1			
16	-	Black	2-953892-1	-	-	_	_	2-953893-1	_	_	
		Brown	3-953892-1					3-953893-1			
		Blue	4-953892-1					4-953893-1			

Mating Pin Housing See Page 4-25





Technical Features

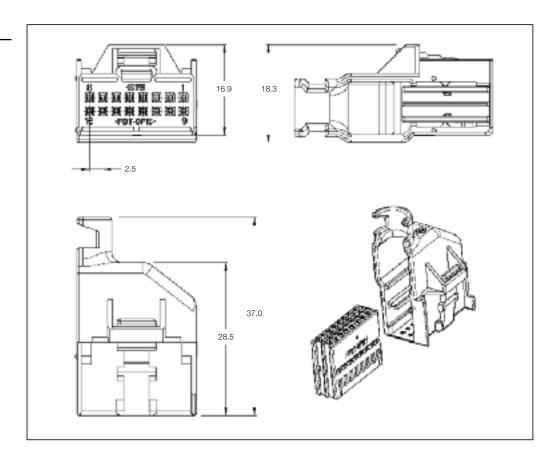
No. of Positions: 16 Positions (2 \times 8)

Housing Material: PBT GF15

Wire Size Range: 0.14-0.75 mm²

Product Specification: 108-18924

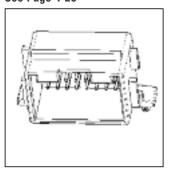
Application Specification: 114-18630



16 Position Receptacle Housings

No. of	of Koving Housing				Part Numbers					
No. of Pos.	Keying Options	Housing Color	Receptacle Housing	Cover	Locking Device	Cover and Lever	Retainer Housing	Mating Pin Housing	Mating PCB Header Right-Angle Vertica	
16	16 B Black 1534		1534101-1	1-1534097-2 (Cod B black)	_		_	_	966870-1 –	
10	Ь	Diack	1334101-1	1-1534097-1 (Cod A brown)		_	_	_	900070-1 -	

Mating Header See Page 4-26





Technical Features

No. of Positions: 16 Positions

Housing Material:

PBT GF20

Wire Size Range:

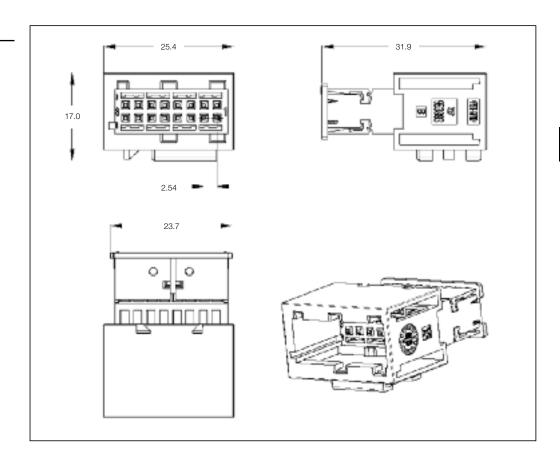
0.20-0.75 mm²

Product Specification:

108-15308

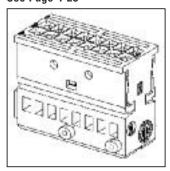
Application Specification:

411-15629



16 Position Pin Housings

	Kovina	g Housing			Par	t Numbers		
No. of Pos.	Keying Options	Color	Pin Housing	Cover	Locking Device	Cover and Lever	Retainer Housing	Mating Counter Part
		Green	953893-1					953892-1
		Gray	1-953893-1					1-953892-1
16	-	Black	2-953893-1	-	-	-	-	2-953892-1
		Brown	3-953893-1					3-953892-1
		Blue	4-953893-1					4-953892-1





Technical Features

No. of Positions:

16 Position Assembly (2×8)

Housing Material:

PBT GF15

Material and Finish:

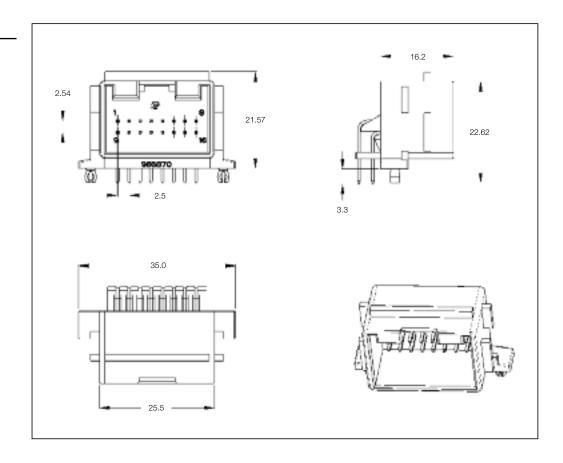
CuSn, tin plated

Product Specification:

108-18692-0

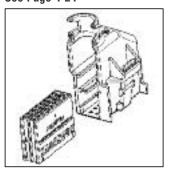
Application Specification:

__



16 Position PCB Header

No of	Varian	Keying Housing Options Color		Part Numbers							
No. of Pos.			PCB He Right-Angle	eader Vertical	Cover	Cover and Lever	Retainer Housing	Mating Receptacle Housing			
16	-	Black	966870-1	-	-	-	-	1534101-1			





Technical Features

 ${\bf Application:}$

Body Computer

No. of Positions:

16 Positions

Housing Material:

PA66 GF30

Material and Finish:

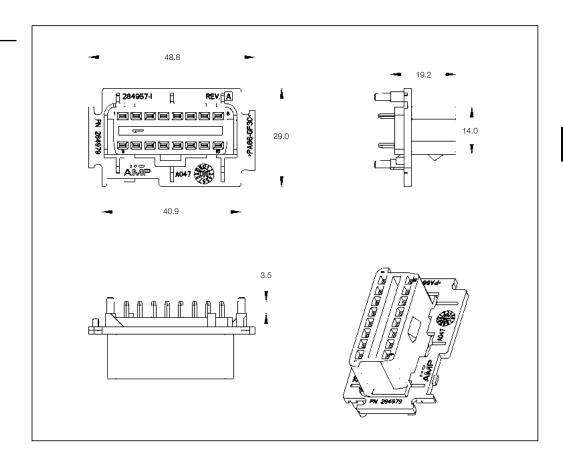
CuSn4, tin plated

Product Specification:

108-20206

Application Specification:

__



	No of	Varian	Keying Housing		Part Numbers							
_	No. of Pos.	Options	Color	PCB He Right-Angle	eader Vertical	Cover	Lever	Retainer Housing	Mating Receptacle Housing			
	16	-	Black	-	284979-1	-	-	-	-			



Technical Features

No. of Positions:

16 Positions

Housing Material:

PA66 GF30

Material and Finish:

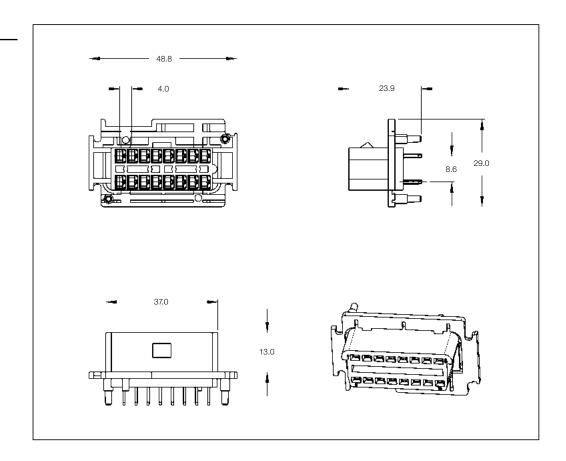
Copper Alloy, tinned

 ${\bf Product\ Specification:}$

108-20206

Application Specification:

--



No. of	Varian	a Housing		Part Numbers							
Pos.	Keying Options	Housing Color	PARIL I	Retainer Housing	Mating Receptacle Housing						
16	-	Black	-	1599644-1	-	-	-	-			



Technical Features

No. of Positions: 18 Positions

Housing Material:

PBT GF20

Wire Size Range:

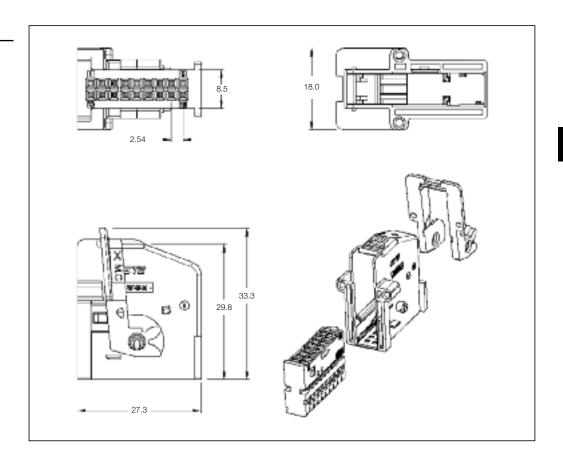
0.35-0.75 mm²

Product Specification:

108-15134

Application Specification:

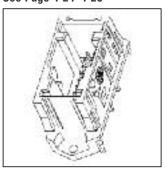
411-15554



18 Position Receptacle Housings

N		Uavaina	Part Numbers									
No. of Pos.	Keying Options	Housing Color	Receptacle Housing	Cover	Locking Device	Cover and Lever	Retainer Housing	Mating Pin Housing	Mating PCB Header Right-Angle Vertical			
			1379102-1	-	-	-			105000 1 105450 1			
				-	-	1379100-1 (0°) black	_		185683-1 185458-1 185680-1 953302-1			
18	-	Black		-	-	1379100-2 (0°) white	-	-	1379731-1 953264-1			
			_	-	-	1379101-1 (90°) black	_		For application			
			_	_	_	1379101-2 (90°) white	_		see customer drawing			

Mating Headers See Page 4-24-4-26





Technical Features

No. of Positions: 18 Positions

Housing Material:

PBT GF15

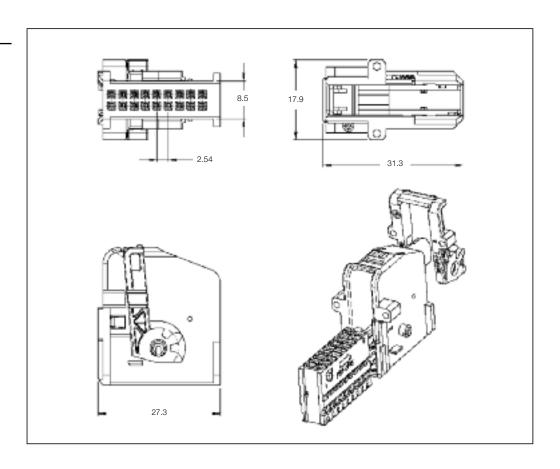
Wire Size Range: 0.75 mm² Max.

Product Specification:

108-18157-1

 ${\bf Application\ Specification:}$

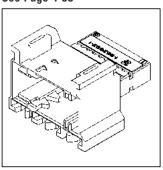
114-18021



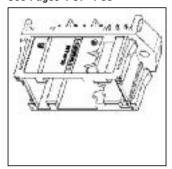
18 Position Receptacle Housings

N4	V!	Housing		Part Numbers									
No. of Pos.	Keying Options	Housing Color	Receptacle Housing	Cover	Locking Device	Cover and Lever	Retainer Housing	Mating Pin Housing	Mating PCI Right-Angle				
18	18 –		1355348-1	_		1-1355350-1 (Cod B; black)	-	1-962692-2	1-963539-1	1-1355154-1			
	_	Black	1333346-1	_	_	2-1355350-1 (Cod B; nature)	-	2-962692-2	-	2-1355154-1 3-1355154-1			

Mating Pin Housing See Page 4-33



Mating Headers See Pages 4-37-4-38





Technical Features

No. of Positions:

18 Positions (2 x 9 Pos.)

Housing Material:

PA66 GF13

Wire Size Range:

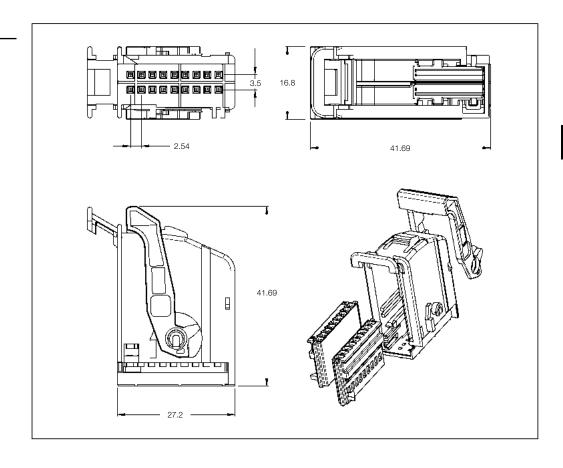
0.20-0.75 mm²

Product Specification:

_

Application Specification:

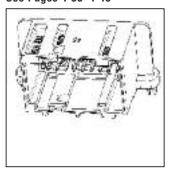
—



18 Position Receptacle Housings

No of	Varian	Housing	Part Numbers									
No. of Pos.	Keying Options	Color	Receptacle Housing	Cover	Lever	Retainer Housing	Mating Pin Housing	Mating PC Right-Angle	B Header Vertical			
18	See customer		284134-X	284136-1 (black)	_	_	_		953466-1			
10	-	drawing	284134-X	284136-2 (gray)	_	_	_	_	953466-2			

Mating Headers See Pages 4-39-4-40





Technical Features

No. of Positions:

18 Position + 6 Shorting Bars

Housing Material:

PBT GF20

Wire Size Range:

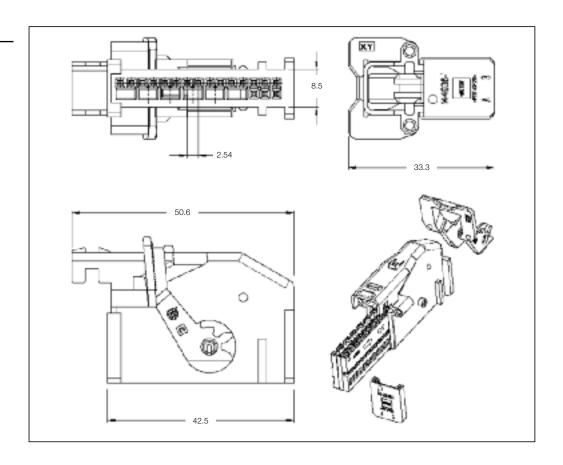
 $0.2 - 0.6 \text{ mm}^2$

Product Specification:

108-15111

Application Specification:

411-15533



18 Position Receptacle Housings

No of	Keying	Housing	Part Numbers								
No. of Pos.	Options	Color	Receptacle Housing	Cover	Locking Device	Cover and Lever	Retainer Housing	Mating Pin Housing	Mating PCB Right-Angle	Header Vertical	
		Black	144952-1	-	144936-1	-					
		Orange	-	-	-	144951-1			144950-1		
18	-	Yellow	-	-	-	144951-2	_	185180-1 –		-	
		Red	-	-	-	144951-3		S	For application see customer drawing		
		Green	-	-	-	144951-4	'		oo odotomor draw	9	



Technical Features

 $\label{eq:No. of Positions:} \textbf{No. of Positions:}$

18 Positions

Housing Material:

PBT GF20

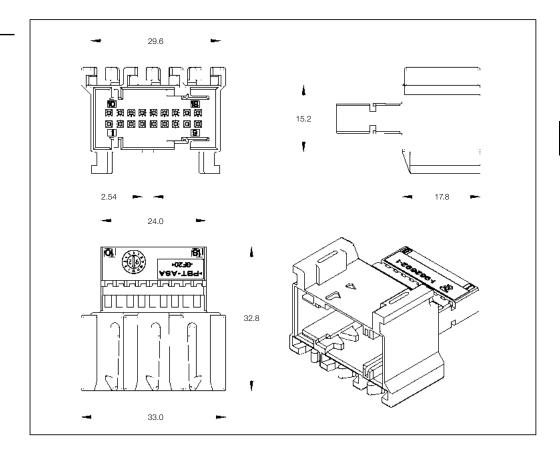
Wire Size Range:

0.75 mm² Max.

Product Specification: 108-18517

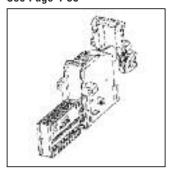
Application Specification:

—



18 Position Pin Housings

No. of	Varian	Housing Color		Part Numbers							
No. of Pos.	Keying Options		Pin Housing	Cover	Locking Device	Cover and Lever	Retainer Housing	Mating Receptacle Housing			
18	A	Black	1-962692-2	_			_	1355348-1			
10	В	Natural	2-962692-2	_	-	_	_	1300346-1			





Technical Features

No. of Positions: 18 Positions with Ears

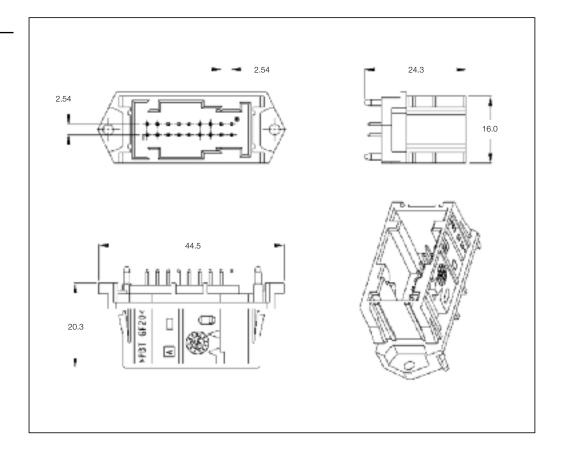
Housing Material: PBT GF20

Material and Finish: CuSn6, post tin plated

Product Specification: 108-15146

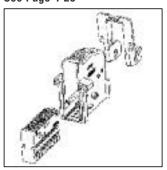
Application Specification:

__



18 Position PCB Header

N4	Keying Options	Housing Color	Part Numbers								
No. of Pos.			PCB H Right-Angle	eader Vertical	Cover	Cover and Lever	Retainer Housing	Mating Counter Part			
		Black	-	953302-1							
18	-	White	-	953302-2	-	-	-	1379102-1			
		Blue	-	953302-3							





Technical Features

No. of Positions: 18 Positions

Housing Material: PCT GF30

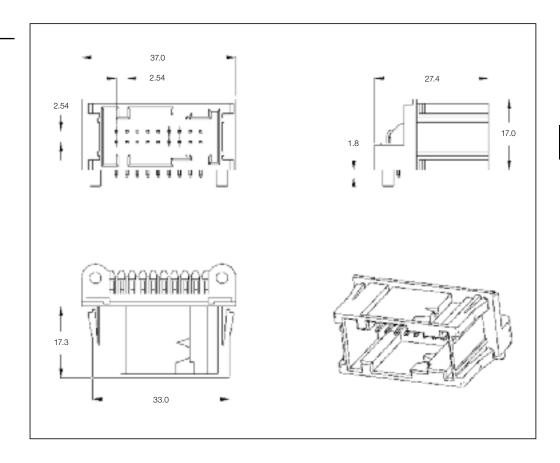
Material and Finish: CuSn6, post tin plated

Product Specification: 108-15151

Product Drawing: 185680

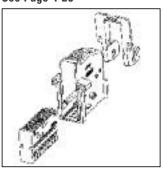
Application Specification:





18 Position PCB Header

N 4	Varian		Part Numbers								
No. of Pos.	Keying Options		PCB He Right-Angle	eader Vertical	Cover	Cover and Lever	Retainer Housing	Mating Counter Part			
		Black (Trays)	1379731-1	-							
		White (Trays)	1379731-2	-							
18	-	Blue (Trays)	1379731-3	-	-	-	-	1379102-1			
		Black (Sticks)	6-1379731-1	-							
		White (Sticks)	6-1379731-2	-							





Technical Features

No. of Positions: 18 Positions with Ears

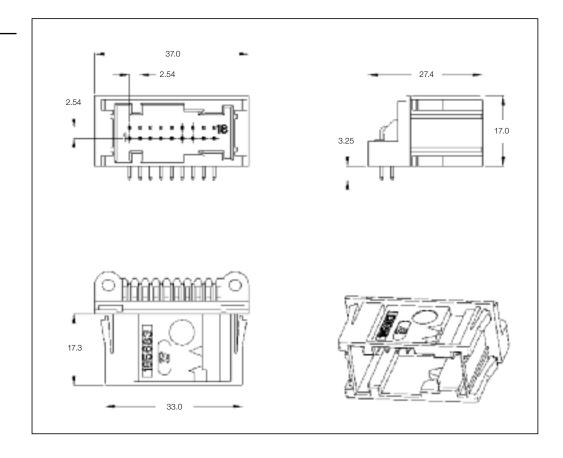
Housing Material: PBT GF20

Material and Finish: CuSn6, post tin plated

Product Specification: 108-15151

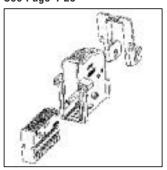
Application Specification:

__



18 Position PCB Header

No of	K assima		Part Numbers								
No. of Pos.	Keying Options		PCB He Right-Angle	eader Vertical	Cover	Cover and Lever	Retainer Housing	Mating Counter Part			
18		Black	185683-1	-	_		_	1379102-1			
10	_	White	185683-2	-	_	-	_	13/9102-1			





Technical Features

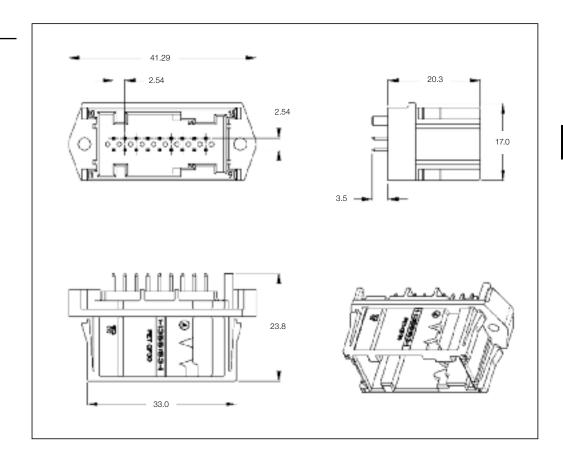
No. of Positions: 18 Positions

Housing Material: PET GF30

Material and Finish: Sn over Ni, tin plated

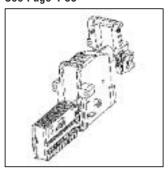
Product Specification: 108-18030

Application Specification: 114-18021



18 Position PCB Header

N 4	Vovina	Housing Color	Part Numbers								
No. of Pos.	Keying Options		PCB F Right-Angle	leader Vertical	Cover	Cover and Lever	Retainer Housing	Mating Receptacle Housing			
	А	Black	-	1-1355154-1							
18	В	Natural	-	2-1355154-1	-	-	-	1355348-1			
	В	Natural	_	3-1355154-1							





Technical Features

No. of Positions: 18 Positions

Housing Material:

PBT GF30

Material and Finish:

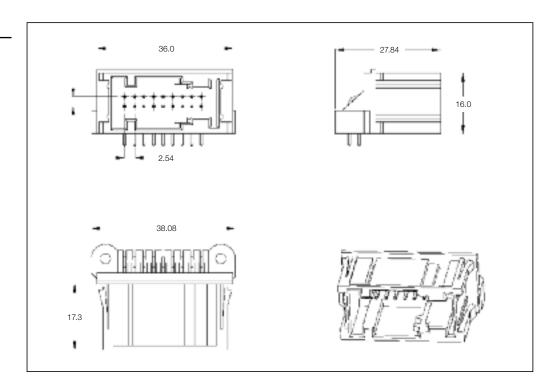
CuFe, tin plated

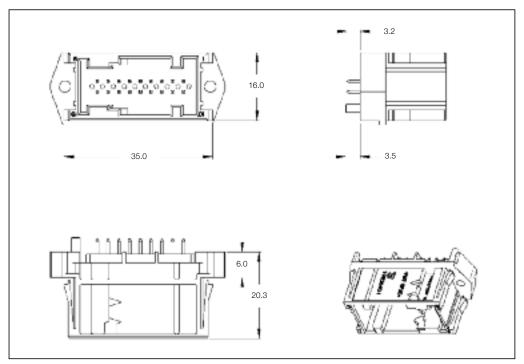
Product Specification:

108-18214

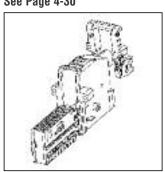
Application Specification:

—





Mating Header See Page 4-30



No. of Pos.	Keying	Housing Color	Part Numbers								
	Options		PCB H Right-Angle	leader Vertical	Cover	Cover and Lever	Retainer Housing	Mating Receptacle Housing			
10	18 F	Black	1-963539-1	1-963540-1		-	_	1355348-1			
			1-963539-2	-			_	1300348-1			



Technical Features

No. of Positions:

18 Positions

Housing Material:

PBT GF30

Material and Finish:

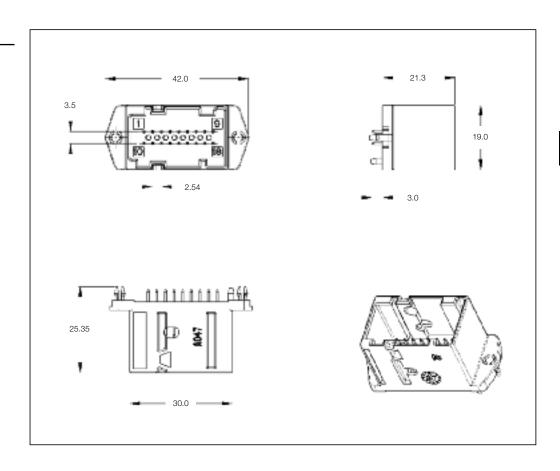
CuZn, tin plated

Product Specification:

_

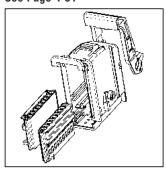
Application Specification:

—



18 Position PCB Header

No of	Keying			Part Numbers								
No. of Pos.	Options		PCB Ho Right-Angle	eader Vertical	Cover	Cover and Lever	Retainer Housing	Mating Receptacle Housing				
18		Black	-	953466-1	_			284134-1				
10	_	Gray	-	953466-2	_	_	_	284134-1				





Technical Features

No. of Positions: 18 Position Assembly

Housing Material: PBT GF15

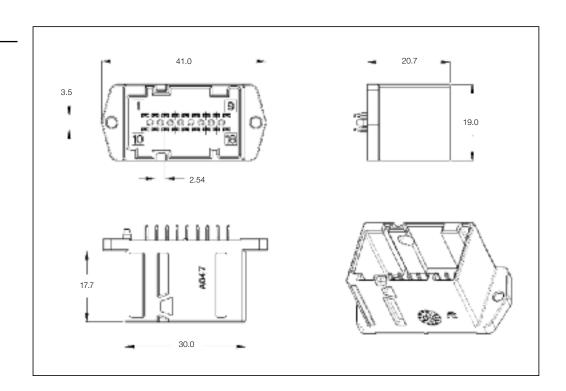
Material and Finish: CuZn, tin plated

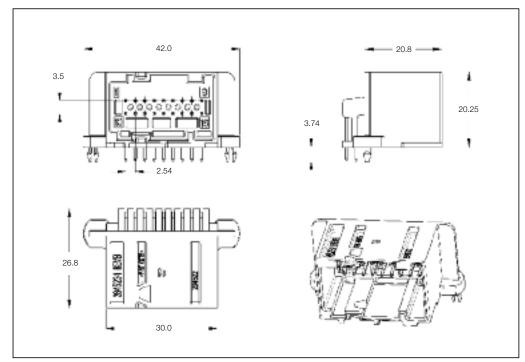
Product Specification:

108-20220 108-20224

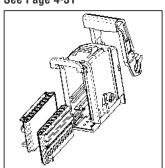
Application Specification:

411-20056





Mating Receptacle Housing See Page 4-31



No. of Pos.	Vovina	Housing Color	Part Numbers								
	Keying Options		PCB H	eader Vertical	Cover	Cover and Lever	Retainer Housing	Mating Receptacle Housing			
18	-	Black	284522-1	284582-1	-	-	-	284134-1			



Technical Features

No. of Positions: 18 Position ACTION PIN

Housing Material:

PET GF30

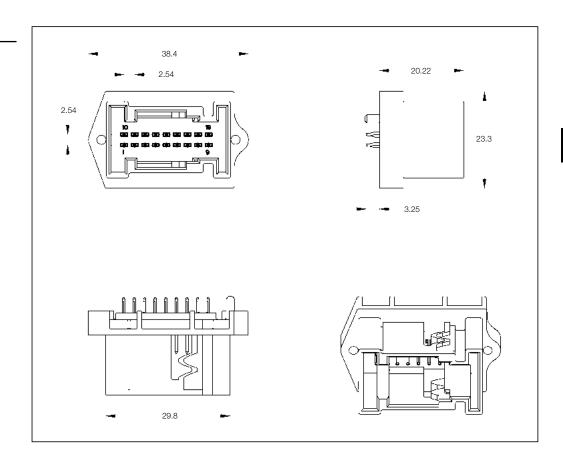
Material and Finish:

CuNiSi, tinned

 ${\bf Product\ Specification:}$

108-15210

Application Specification:



No. of	Voving Housing ————				Part Numbers				
Pos.	Keying Options	Housing Color	PCB Ho Right-Angle	eader Vertical	Cover	Lever	Retainer Housing	Mating Receptacle Housing	
18	-	Natural	-	967321-1	-	-	-	-	



Technical Features

No. of Positions: 18 Positions

Housing Material:

SPS GF

Material and Finish:

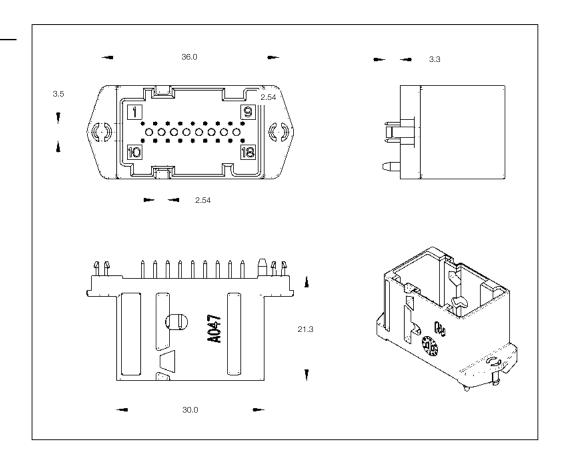
Bronze, tin plated

 ${\bf Product\ Specification:}$

108-15210

Application Specification:

—



No of	K assima	Ususina						
No. of Pos.	Keying Options	Housing Color	PCB H Right-Angle	eader Vertical	Cover	Lever	Retainer Housing	Mating Receptacle Housing
18	-	Black	-	1379040-1	-	-	-	-



Technical Features

No. of Positions: 18 Positions

Housing Material:

PBT GF20

Material and Finish:

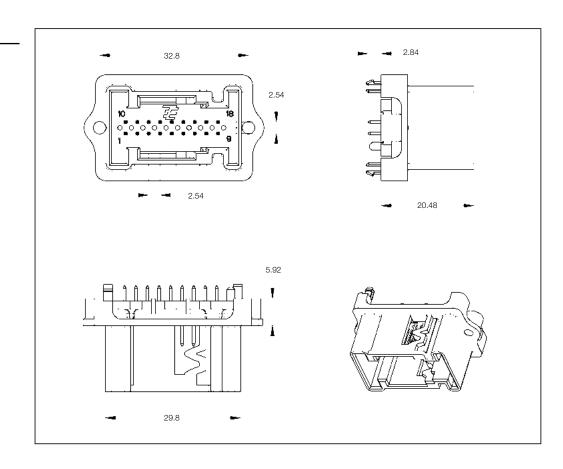
Copper Alloy, tinned

Product Specification:

__

Application Specification:

-



N4	Keying	eying Housing		Part Numbers						
No. of Pos.	Options	Color	PCB Header Right-Angle Vertical Cover Lever - 967618-1	Retainer Housing	Mating Receptacle Housing					
	А	Black	-	967618-1						
	В	Natural	-	967618-2						
18	А	Black	-	967618-3		_				
10	В	Natural	-	967618-4	_	_	_	-		
	С	Blue	-	3-967618-1						
	С	Blue	-	3-967618-2						



Technical Features

No. of Positions: 18 Positions

Housing Material:

PCT GF30

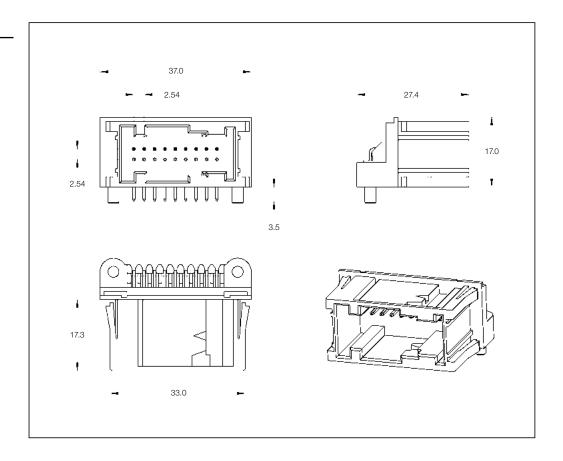
Material and Finish: Copper Alloy, tinned

Product Specification:

-

Application Specification:

--



No of	Keying	ying Housing	Part Numbers						
No. of Pos.	Options	Color	PCB He Right-Angle	eader Vertical	Cover	Lever	Retainer Housing –	Mating Receptacle Housing	
	-	Black	1801065-1	-			-		
18		White	1801065-2	-					
10		Black	1-1801065-1	-		-		_	
		White	1-1801065-2	-					



Technical Features

No. of Positions:

18 Positions with Board Locks

Housing Material:

PET GF30

Material and Finish:

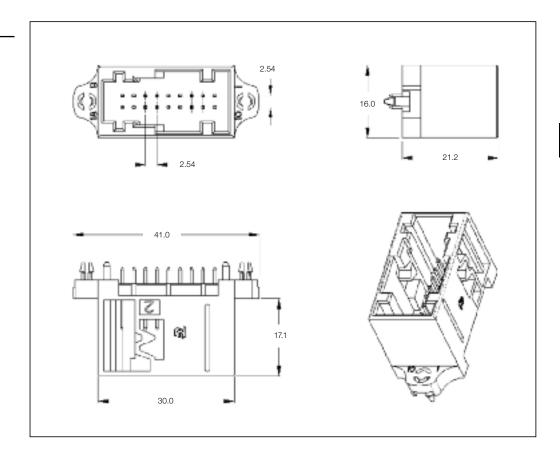
CuSn6, post tin plated

Product Specification:

108-15195

Application Specification:

__



No. of	Keying Options	Housing Color	Part Numbers						
Pos.			PCB H Right-Angle	leader Vertical	Cover	Cover and Lever	Retainer Housing	Mating Counter Part	
		White (post no selective)	-	953264-1					
		White (post selective)	-	1-953264-1					
18	-	Black (post no selective)	-	953264-2	_	-	_	-	
		Black (post selective)	-	1-953264-2					



Technical Features

No. of Positions:

18 Positions

Housing Material:

PBT GF20

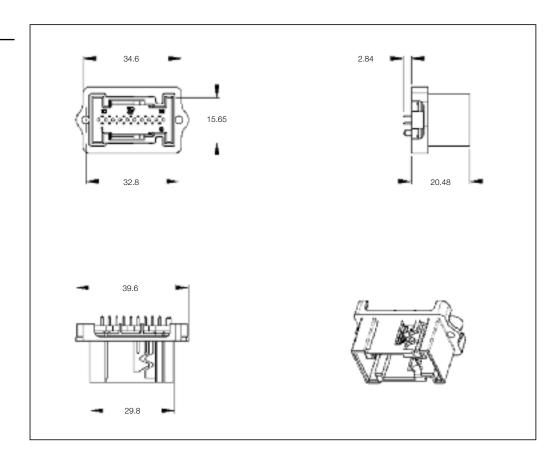
Wire Size Range: 0.20-0.75 mm²

Product Specification:

__

Application Specification:

__



18 Position Pin Housings

No of	Varian	Uassaina	Part Numbers						
No. of Pos.	Keying Options	Housing - Color	Pin Housing	Cover	Lever	Retainer Housing	Mating Receptacle Housing		
18	А	Natural	967290-1	_	_	_	_		
10	В	Black	967290-2		_	_	_		



Technical Features

 $\label{eq:No. of Positions:} \textbf{No. of Positions:}$

20 Positions

Housing Material:

PBT GF15

Wire Size Range:

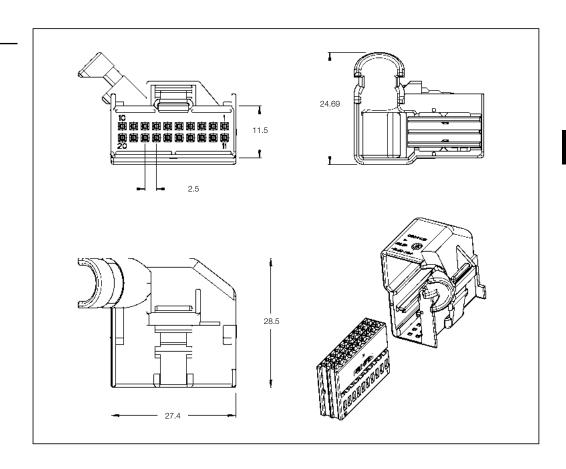
0.20-0.75 mm²

Product Specification:

_

Application Specification:

—



20 Position Receptacle Housings

No of	Keying	Ususias		Part Numbers						
No. of Pos.	Options	Housing Color	Receptacle Housing	Cover	Lever	Retainer Housing	Mating Pin Housing	Mating PC Right-Angle	B Header Vertical	
	-	Black	1534102-1	-	-	-	-	-	-	
20	А	Red	-	45° 1-1534095-1	-	-				
	A	Black	-	90° 1-1534099-1			-	-	_	



Technical Features

 $\label{eq:No. of Positions:} \textbf{No. of Positions:}$

20 Positions

Housing Material:

PBT GF20

Wire Size Range:

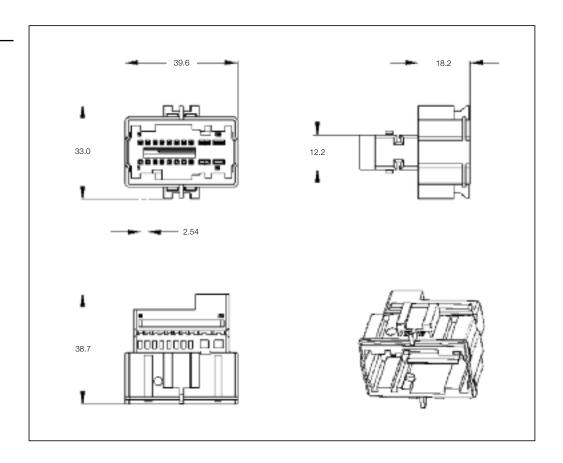
0.20-0.75 mm²

Product Specification:

108-15343

Application Specification:

411-15698



20 Position Pin Housings

No. of	Keying	Unusina	Part Numbers						
No. of Pos.	Options		Retainer Housing	Mating Receptacle Housing					
		Yellow	1379913-1						
20		Orange	1379913-2	_					
20	-	Yellow	1-1379913-1			-	-		
		Orange	1-1379913-2	_					



Technical Features

 $\label{eq:No. of Positions:} \textbf{No. of Positions:}$

20 Positions

Housing Material:

PBT GF20

Wire Size Range:

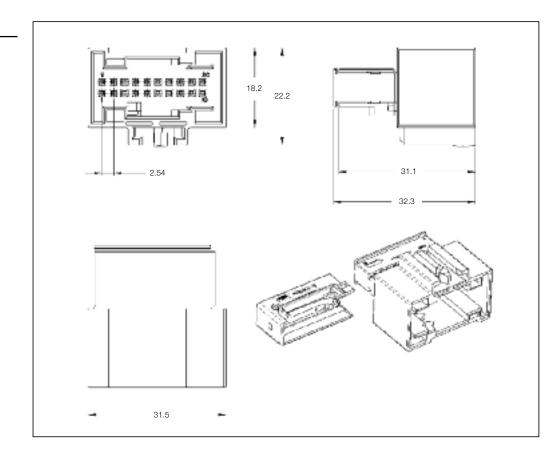
0.20-0.75 mm²

Product Specification:

108-18267

Application Specification:

__



20 Position Pin Housing

No of	V avrimer	Harraina			Part Numbers					
No. of Pos.	Keying Options	Housing Color	Pin Housing	Cover	Lever	Retainer Housing	Mating Receptacle Housing			
20	А	Black	1-968684-1	968685-1	-	-	-			



Technical Features

 $\label{eq:No. of Positions:} \textbf{No. of Positions:}$

20 Positions

Housing Material:

PA66 GF13

Wire Size Range:

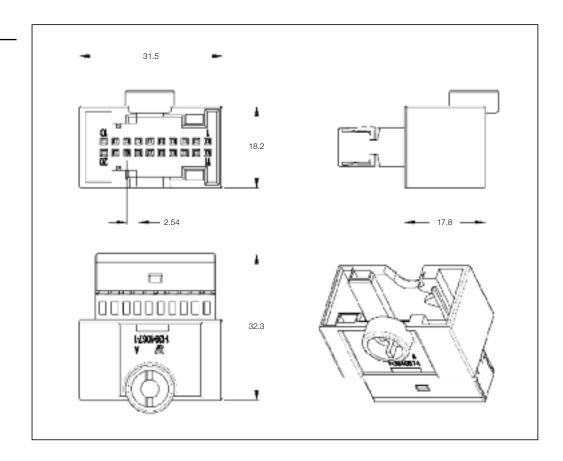
0.20-0.75 mm²

Product Specification:

108-18267

Application Specification:

__



20 Position Pin Housings

No. of	V as sim m	Part Numbers					
No. of Pos.	Keying Options	Housing Color	Pin Housing	Cover	Lever	Retainer Housing	Mating Receptacle Housing
20		1-1394067-1			_		
20	-	Black	2-1394067-1	_	_	_	_



Technical Features

Application:

Body Computer

 $\label{eq:No. of Positions:} \textbf{No. of Positions:}$

20 Positions

Housing Material:

PA66 GF30

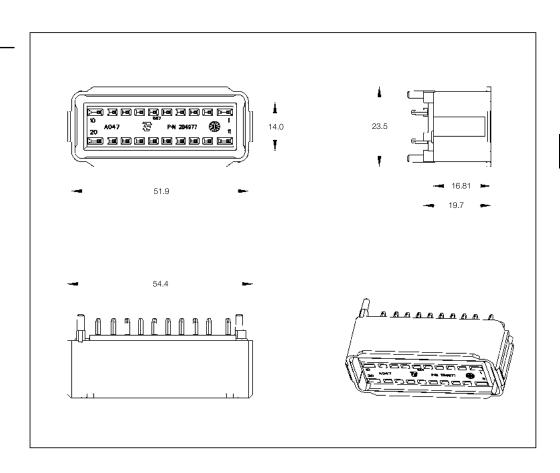
Material and Finish:

 $CuSn4, \ tin \ plated$

 ${\bf Product\ Specification:}$

108-20206

Application Specification:



No of	V ardina	Harraina	Part Numbers						
No. of Pos.	Keying Options	Housing Color	PCB He Right-Angle	eader Vertical	Cover	Lever	Retainer Housing	Mating Receptacle Housing	
20	-	Black	-	284977-1	-	-	-	-	



Technical Features

Application: Body Computer

 $\label{eq:No. of Positions:} \textbf{No. of Positions:}$

20 Positions

Housing Material:

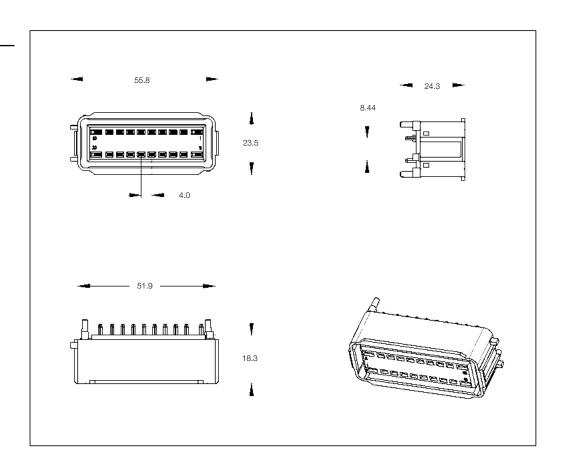
PA66 GF30

Material and Finish:

Cu Alloy, tin plated **Product Specification:**

108-20208

Application Specification:



No. of	Kardan	Ususina			Pa				
No. of Pos.	Keying Options	Housing Color	PCB H Right-Angle	eader Vertical	Cover	Lever	Retainer Housing	Mating Receptacle Housing	
20	-	Black	-	1599178-1	-	-	-	-	



Technical Features

 $\label{eq:No. of Positions:} \textbf{No. of Positions:}$

22 Positions

Housing Material:

PBT GF15

Wire Size Range:

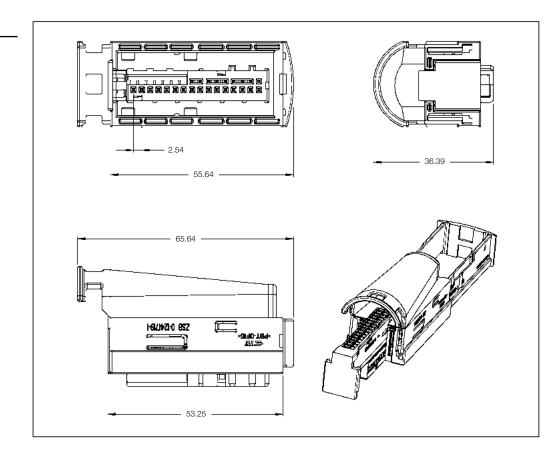
0.20-0.75 mm²

Product Specification:

_

Application Specification:

—



No of	Vardan	ng Housing -		Part Numbers									
No. of Pos.	Keying Options	Color	Receptacle Housing	Cover	Lever	Retainer Housing	Mating Pin Housing	Mating PC Right-Angle	B Header Vertical				
22	_	Yellow	1241726-1	-	_	_	_	_	_				
22	_	Black	-	1241719-1	_	_	_	_	_				



Technical Features

Application: Airbag

Allbay

No. of Positions:

24 Position Assembly

Housing Material:

PA66 GF13

Wire Size Range:

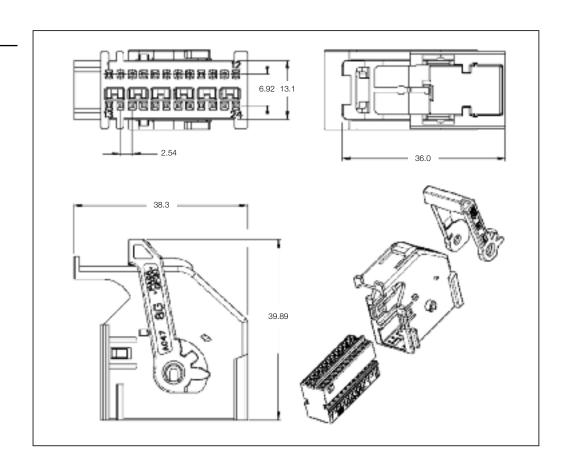
 $0.35 - 0.5 \; mm^2$

Product Specification:

108-20202

Application Specification:

411-20054



No of	Vardaa	Housing		Part Numbers								
No. of Pos.	Keying Options	Color	Receptacle Housing	Cover	Locking Device	Cover and Lever	Retainer Housing	Mating Pin Housing	Mating PCE Right-Angle	Header Vertical		
	А	Black	284223-4									
	В	Gray	284223-3									
24	С	Brown	284223-5	-	-	-	-	-	-	-		
	D	Blue	284223-6									
	AD-Ab	White	284223-7									



Technical Features

Application:

Airbag

No. of Positions:

24 Positions

Housing Material:

PA66 GF13

Wire Size Range:

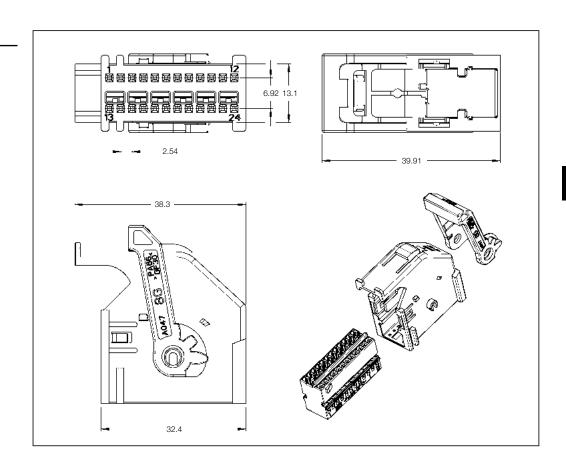
0.20-0.75 mm²

Product Specification:

108-20202

Application Specification:

114-15077



No. of	Keying	Housing -	Part Numbers									
Pos.	Options	Color	Receptacle Housing	Cover	Lever	Retainer Housing	Mating Pin Housing	Mating PC Right-Angle	B Header Vertical			
		Gray	284224-1	284714-1								
24		Black	284224-2	284714-2								
24	_	Brown	284224-5	284714-3	-	-	-	_	_			
		Blue	284224-6	284714-4								



Technical Features

Application:

Airbag Kit

No. of Positions:

24 Positions

Housing Material:

PA66 GF13

Wire Size Range:

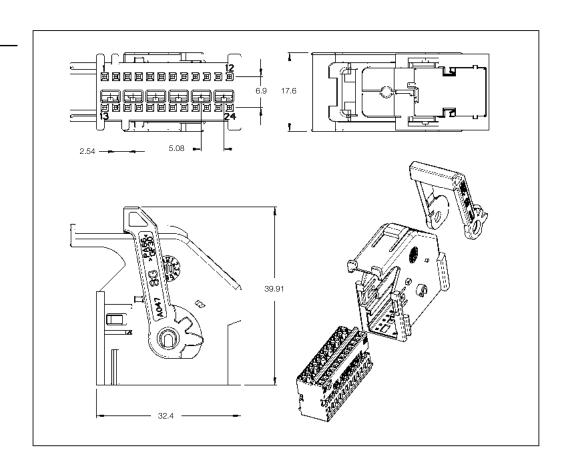
 $0.20 - 0.75 \; mm^2$

 ${\bf Product\ Specification:}$

108-20202

Application Specification:

114-15077



No of	Keying	Housing -		Part Numbers								
No. of Pos.	Options	Color	Receptacle Housing	Cover	Lever	Retainer Housing	Mating Pin Housing	Mating PC Right-Angle	B Header Vertical			
		Green	1745034-1									
		Orange	1745034-2									
24	-	Violet	1745034-3	-	-	-	-	-	-			
		Yellow	1745034-4									
		Pink	1745034-5									



Technical Features

No. of Positions:

24 Positions

Housing Material:

PA66 GF13

Material and Finish:

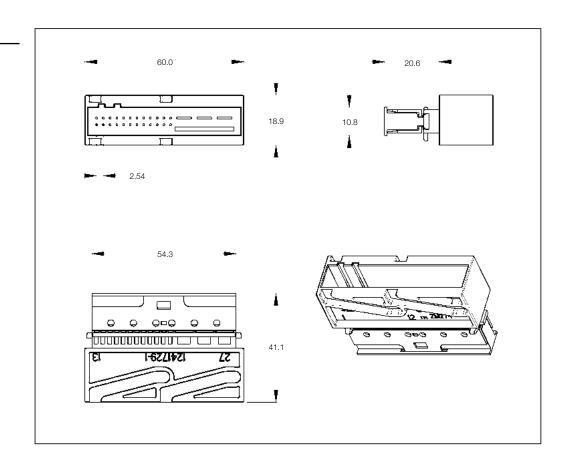
See customer drawing

Product Specification:

__

Application Specification:

--



N	V	Housing	Part Numbers						
No. of Pos.	Keying Options	Color	PCB H Right-Angle	eader Vertical	Cover	Lever	Retainer Housing	Mating Receptacle Housing	
0.4		Disale		1041700 1	Cable out 90° 1452690-1				
24	-	Black	-	1241729-1	Cable out 180° 1355543-1	-	-	-	



Technical Features

No. of Positions:

26 Positions (1st Generation)

Housing Material:

PBT GF20

Wire Size Range:

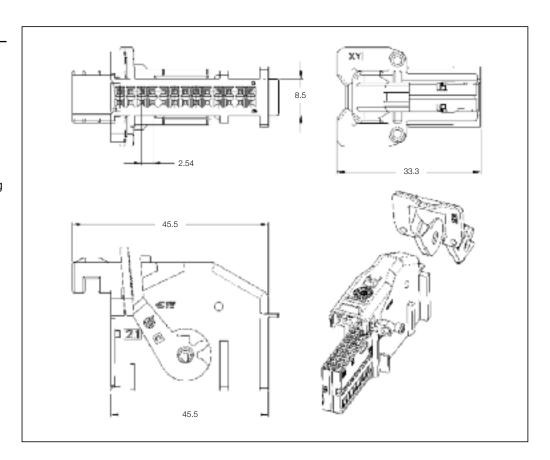
0.35-0.75 mm²

Product Specifications:

108-15090 Cover + Rec. Housing 108-15134 Locking Device

Application Specifications:

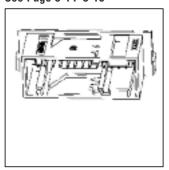
411-15511 Receptacle Housing 411-15554 Locking Device



26 Position Receptacle Housings

	Keying		Part Numbers									
No. of Pos.	Options	Housing Color	Receptacle Housing	Cover	Locking Device	Cover and Lever	Retainer Housing	Mating Pin Housing	Mating PCE Right-Angle	B Header Vertical		
									185890-1	185226-1 185454-1		
		Black	144935-1	-	144936-1	-	-	953736-1	185534-1	144930-		
26	-	Yellow	-	144934-1	-	_	-	_	185904-1	953236-		
		Blue	_	144934-2	-	_	_	_		953472-		
										olication ner drawing		

Mating Headers See Page 5-14-5-19





Technical Features

No. of Positions:

26 Positions (2nd Generation)

Housing Material:

PBT GF20

Wire Size Range:

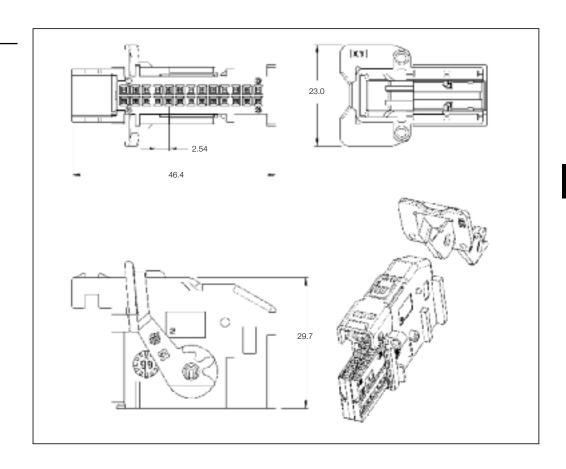
0.35-0.75 mm²

Product Specification:

108-15158

Application Specification:

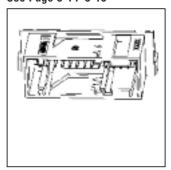
411-15581



26 Position Receptacle Housings

NI6	Keying		Part Numbers									
No. of Pos.	Options	Housing Color	Receptacle Housing	Cover	Locking Device	Cover and Lever	Retainer Housing	Mating Pin Housing	Mating PCE Right-Angle	3 Header Vertical		
									_	185226-1		
		Black	185875-1	-	-	_	-	_	185890-1	185454-1		
		Yellow	-	185879-1	-	_	-	953736-1	185534-1	144930-1		
26	_	Blue	-	185879-2	_	_	_	953736-2	185904-1	953236-1		
		Red	_	185879-3	-	-	-	953736-3	-	953472-1		
		Green	_	185879-4	_	_	_	953736-4	For app			

Mating Headers See Page 5-14-5-19





Technical Features

No. of Positions: 26 Positions for MQS / AMP MCP 2.8

Housing Material:

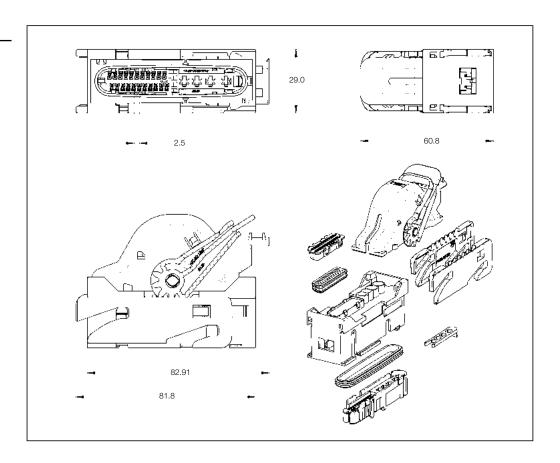
PA6/GB20 GF10

Wire Size Range: 0.20-0.75 mm²

Product Specification:

Application Specification:

—



Na a	f Varian	Housing		Part Numbers								
No. o Pos.	f Keying Options	Housing Color	Receptacle Housing	Cover	Lever	Retainer Housing	Mating Pin Housing	Mating PC Right-Angle	B Header Vertical			
26	-	Black	1897344-2	1897352-2	-	1897355-3	-	-	-			



Technical Features

No. of Positions: 52 Positions (2 x 26)

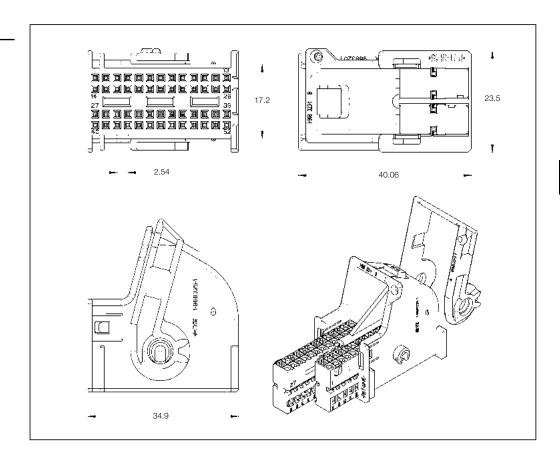
Housing Material: PBT GF15

Wire Size Range: 0.20-0.75 mm²

Product Specification: 108-18400

Application Specification:

_



No. of	Variana	Housing -		Part Numbers									
No. of Pos.	Keying Options	Color	Receptacle Housing	Cover	Lever	Retainer Housing	Mating Pin Housing	Mating PC Right-Angle	B Header Vertical				
26		Black	1-968326-1	1-968325-3		_	_	_	_				
26	_	Gray	2-968326-1	-	· -	_	_	_	_				



Technical Features

 $\label{eq:No. of Positions:} \textbf{No. of Positions:}$

26 Positions

Housing Material:

PBT GF15

Wire Size Range:

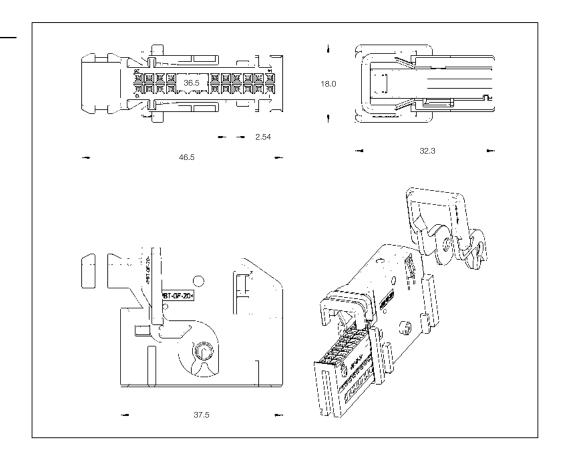
0.20-0.75 mm²

Product Specification:

_

Application Specification:

—



No of	Vandaa	Housing		Part Numbers								
No. of Pos.	Keying Options	Housing Color	Receptacle Housing	Cover	Lever	Retainer Housing	Mating Pin Housing	Mating PCI Right-Angle	B Header Vertical			
26	-	Black	1801040-1	1801041-1	-	-	-	-	-			



Pin Housings

Technical Features

No. of Positions: 26 Positions

Housing Material:

DDT CEON

PBT GF20

Wire Size Range:

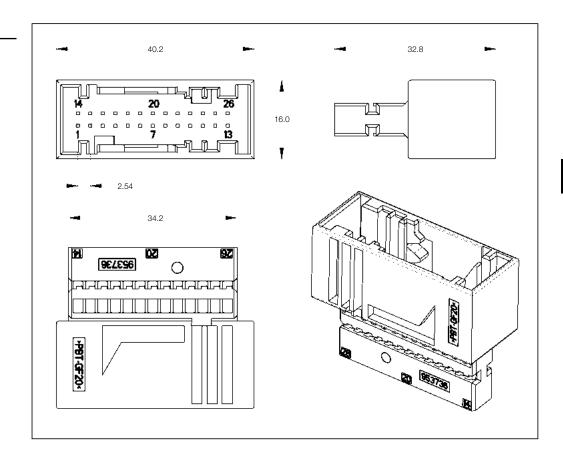
0.35-0.50 mm²

Product Specification:

108-15220

Application Specification:

411-15622



26 Position Pin Housings

N4	Keying	Housing	Part Numbers							
No. of Pos.	Options (Color	Pin Housing	Cover	Locking Device	Cover and Lever	Retainer Housing	Mating Counter Part		
		Black	-	-	-	-	-	144935-1		
		Yellow	953736-1							
26		Blue	953736-2							
20	_	Red	953736-3	-	-	-	-	-		
		Green	953736-4							
		Purple	953736-5							

Mating Receptacle Housing See Page 5-6





Technical Features

No. of Positions: 26 Positions

Housing Material: PBT GF20

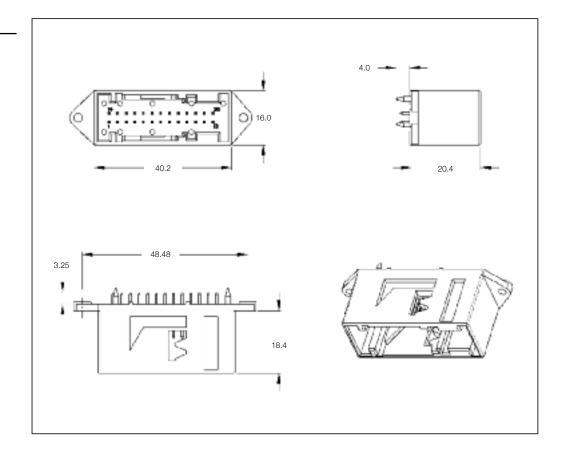
Material and Finish:

Tin, Gold over Nickel

Product Specification: 108-15106

Application Specification:

__



26 Position PCB Header

N4	Keying	Housing	Part Numbers							
No. of Pos.	Keying Options*	Color	PCB H Right-Angle	eader Vertical	Cover	Cover and Lever	Retainer Housing	Mating Counter Part		
	A-E	Yellow	-	185226-1						
	B-F	Blue	-	185226-2						
26	A-E	Black	-	185226-3	_	_	_	144935-1 or		
20	B-F	White	-	185226-4	_	_	_	185875-1		
	A-E	Black	-	1-185226-3						
	B-F	White	-	1-185226-4						

^{*)} For details, see drawing.

Mating Receptacle Housing See Page 5-6-5-7





Technical Features

No. of Positions:

26 Positions with Board Locks

Housing Material:

PBT GF20

Material and Finish:

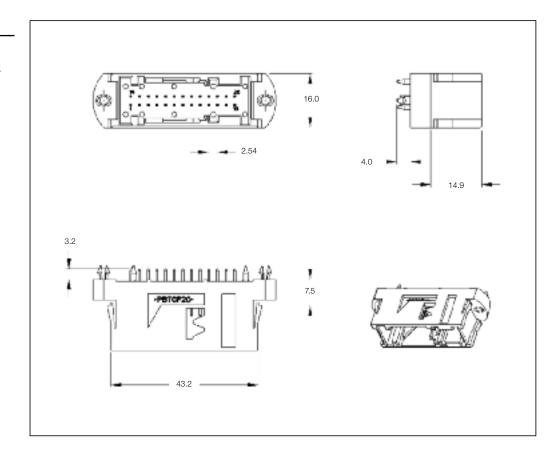
CuSn6, post tin plated

Product Specification:

108-15181

Application Specification:

__



26 Position PCB Header

No of	V as sim m	Keying Housing Options Color		Part Numbers								
No. of Pos.	Options		PCB H	eader Vertical	Cover	Cover and Lever	Retainer Housing	Mating Counter Part				
26	_	Yellow	_	953236-1	_	_	_	144935-1 or				
20	_	Blue	-	953236-2	_	_	_	185875-1				

Mating Receptacle Housing See Page 5-6-5-7





Technical Features

No. of Positions: 26 Positions

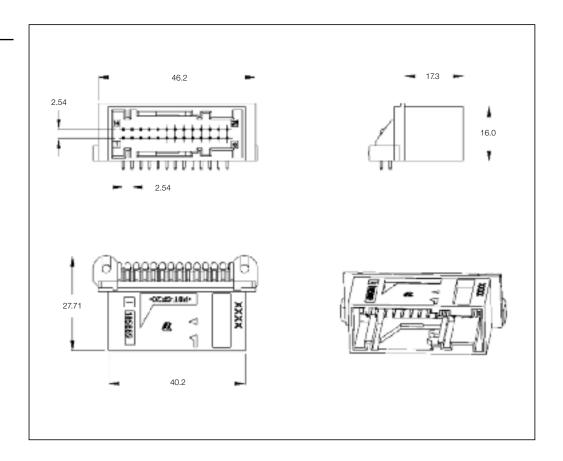
Housing Material: PBT GF20

Material and Finish: CuSn6, post tin plated

Product Specification: 108-15140

Application Specification:

__



26 Position PCB Header

No of	V ardina	eying Housing otions Color		Part Numbers								
No. of Pos.	Options		PCB He Right-Angle	eader Vertical	Cover	Cover and Lever	Retainer Housing	Mating Counter Part				
26	_	Yellow	185890-1	-	_	_	_	144935-1 or				
20	_	Blue	185890-2	-	_	_	_	185875-1				

Mating Receptacle Housing See Page 5-6-5-7





Technical Features

No. of Positions: 26 Positions

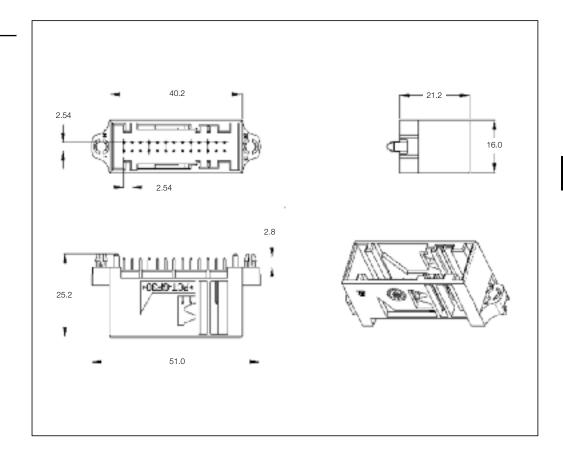
Housing Material: PCT GF30

Material and Finish: CuSn6, post tin plated

Product Specification: 108-15215

Application Specification:

_



26 Position PCB Header

	Varian	eying Housing -		Part Numbers							
No. of Pos.	Keying Options	Color	PCB H Right-Angle	leader Vertical	Cover	Cover and Lever	Retainer Housing	Mating Counter Part			
		Yellow (post no selective)	-	953472-1	-						
18		Yellow (post selective)	-	1-953472-1		_		144935-1 or			
10	-	Blue (post no selective)	-	953472-2		_	_	185875-1			
		Blue (post selective)	-	1-953472-2							

Mating Receptacle Housing See Page 5-6-5-7





Technical Features

No. of Positions:

26 Positions with Board Locks

Housing Material:

PBT GF20

Material and Finish:

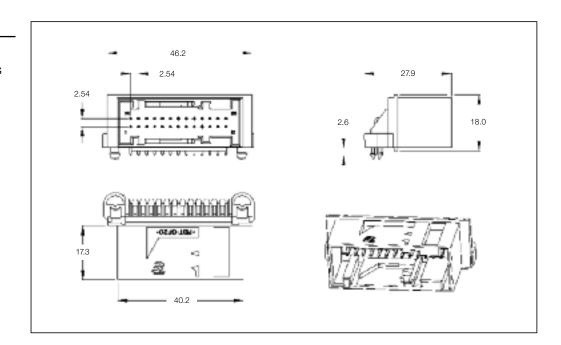
CuSn6, post tin plated

Product Specification:

108-15140

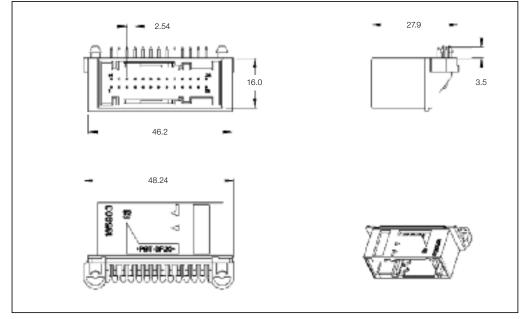
Application Specification:

__









Kevina				P	art Numbers		
Options Control	Color	PCB He Right-Angle	eader Vertical	Cover	Cover and Lever	Retainer Housing	Mating Receptacle Housing
	Yellow	185534-1	-				
	Blue	185534-2	-				
with long pin	Yellow	185534-3	-				
	Blue	185534-4	-				144935-1 or
reverse	Yellow	185904-1	-	_	_	_	185875-1
version	Blue	185904-2	-				
	Black	185904-3	-				
	Blue	1-185904-2	_				
	with long pin reverse version	Options Color Yellow Blue with Yellow long pin Blue reverse Yellow version Blue Black	Options Color PCB He Right-Angle Yellow 185534-1 Blue 185534-2 with Yellow 185534-3 long pin Blue 185534-4 reverse Yellow 185904-1 version Blue 185904-2 Black 185904-3	Options Color PCB Header Right-Angle Vertical Yellow 185534-1 - Blue 185534-2 - with Yellow 185534-3 - long pin Blue 185534-4 - reverse Yellow 185904-1 - version Blue 185904-2 - Black 185904-3 -	Keying Options Housing Color PCB Header Right-Angle Cover Yellow 185534-1 - Blue 185534-2 - with Iong pin PCB Header Vertical - Blue 185534-1 - In 185534-3 - - In 185534-4 - - In 185904-1 - - In 185904-2 - - In 185904-3 - -	Keying Options Housing Color PCB Header Vertical Cover and Lever Yellow 185534-1 - Blue 185534-2 - with Iong pin Blue 185534-3 - reverse version Yellow 185904-1 - Blue 185904-2 - Black 185904-3 -	Keying Options Housing Color PCB Header Right-Angle Cover and Lever Retainer Housing Yellow 185534-1 - Blue 185534-2 - with long pin Plue 185534-3 reverse version Yellow 185904-1 Blue 185904-2 - Black 185904-3 -



Technical Features

No. of Positions:

26 Positions

Housing Material:

PBT GF20

Material and Finish:

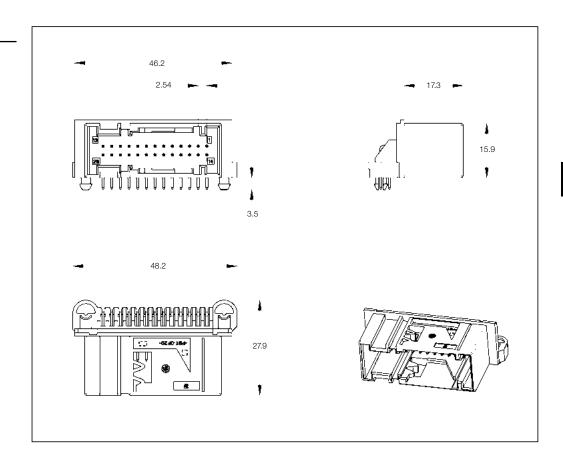
CuSn, tinned

Product Specification:

__

Application Specification:

—



N6	Vovina	Ususina	Part Numbers								
No. of Pos.	Keying Options	Housing Color	PCB He Right-Angle	eader Vertical	Cover	Lever	Retainer Housing	Mating Receptacle Housing			
	AE	Black	1456736-1	-				_			
26	BF	Black	1456736-2	-	-	-	-	-			
	BF	Blue	1456736-3	-							



Technical Features

 $\label{eq:No. of Positions:} \textbf{No. of Positions:}$

28 Positions

Housing Material:

PBT GF20

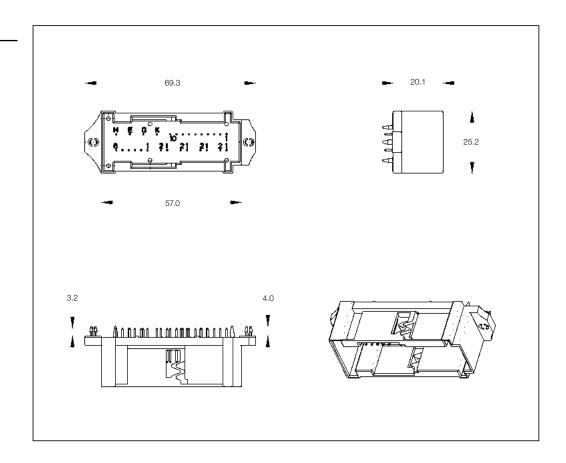
Material and Finish:

CuSn, tinned

Product Specification:

108-15167

Application Specification:



No. of	V i	Uavaina		Part Numbers							
No. of Pos.	Keying Options	Housing Color	PCB H	eader Vertical	Cover	Lever	Retainer Housing	Mating Receptacle Housing			
28	-	Black	-	953002-1	-	-	-	-			



Technical Features

No. of Positions: 30 Positions

Housing Material:

PET GF30

Material and Finish:

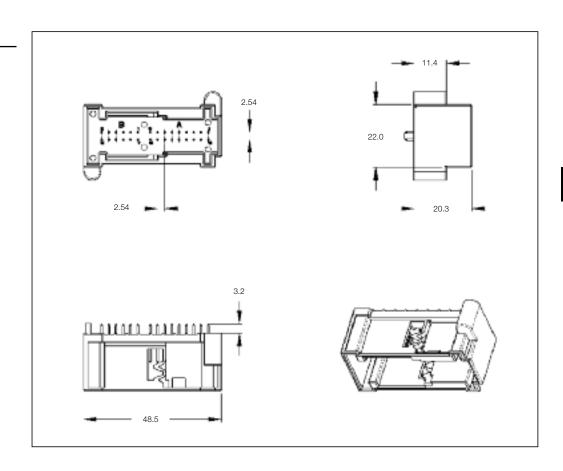
CuFe, tin plated

Product Specification:

108-18030

Application Specification:

114-18021



No. of	Variana	Ususiaa			Pa	art Numbers		
No. of Pos.	Keying Options	Housing Color	PCB H	eader Vertical	Cover	Cover and Lever	Retainer Housing	Mating Receptacle Housing
30	-	-	-	967267-1	_	_	-	-



Technical Features

 ${\bf Application:}$

Airbag

No. of Positions:

30 Position Assembly

Housing Material:

PBT GF30

Material and Finish:

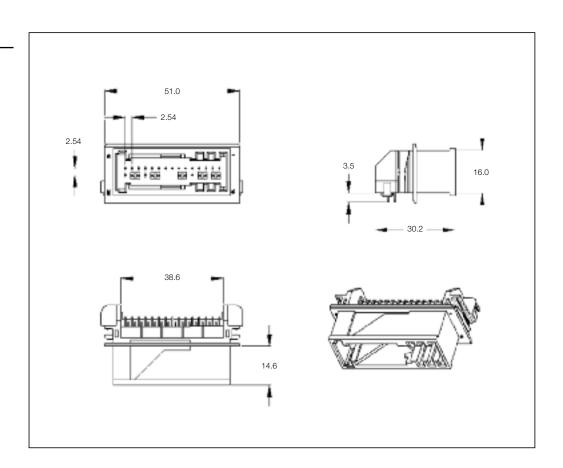
Mating Area Au CuSn, tin plated

Product Specification:

108-61007

Application Specification:

114-18021



N4	Vi	Keying Housing Part Numbers						
No. of Pos.	Keying Options	Color	PCB He Right-Angle	eader Vertical	Cover	Cover and Lever	Retainer Housing	Mating Receptacle Housing
			85188-1/-9	-				
30	See Drawing	See Drawing	1-85188-1/-2	-		_	_	85189-1
30	See Drawing	See Drawing	1-85188-5/-9	-	-	_	_	00109-1
			2-85188-1/-9	-				



Technical Features

 $\label{eq:No. of Positions:} \textbf{No. of Positions:}$

32 Positions

Housing Material:

PBT GF20

Wire Size Range:

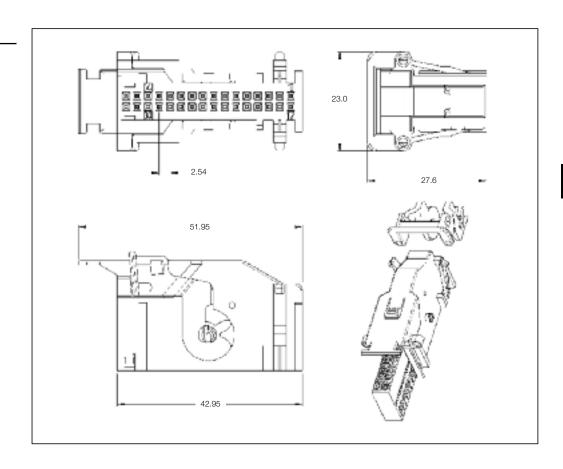
0.20-0.75 mm²

Product Specification:

108-18548-0

Application Specification:

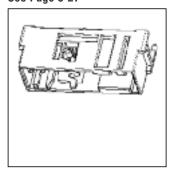
114-18714-0



32 Position Receptacle Housings

N4	Keying	Uavaina	Part Numbers								
No. of Pos.	Options	Housing Color	Receptacle Housing	Cover	Locking Device	Cover and Lever	Retainer Housing	Mating Pin Housing	Mating PC Right-Angle	B Header Vertical	
		Black	968265-1	-	-	-	-	-	-	1-967598-5	
32	-	Gray	-	-	-	929053-1		_	_		
		Blue	-	-	-	929053-2	· -	_	_	_	

Mating Header See Page 5-27





Technical Features

 $\label{eq:No. of Positions:} \textbf{No. of Positions:}$

32 Positions

Housing Material:

PBT GF20

Wire Size Range:

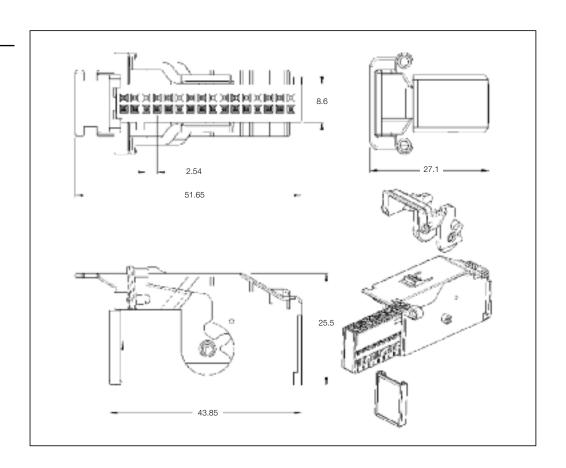
0.14-0.75 mm²

Product Specification:

108-18924

Application Specification:

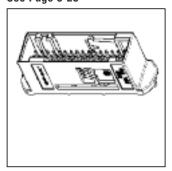
114-18630



32 Position Receptacle Housings

No. of	Varian	Housing		Part Numbers								
No. of Pos.	Keying Options	Color	Receptacle Housing	Cover	Locking Device	Cover and Lever	Retainer Housing	Mating Pin Housing	Mating PCE Right-Angle	B Header Vertical		
32	A, F	Green	1420000-1	-	1420001-1	1534222-1	-	-	-	966658-1		
32	C, D	Blue	1420000-1	-	1420001-1	1534222-2	-	-	-	966658-2		

Mating Header See Page 5-28





Technical Features

Application:

Airbag

No. of Positions:

32 Position Assembly

Housing Material:

PA66 GF13

Wire Size Range:

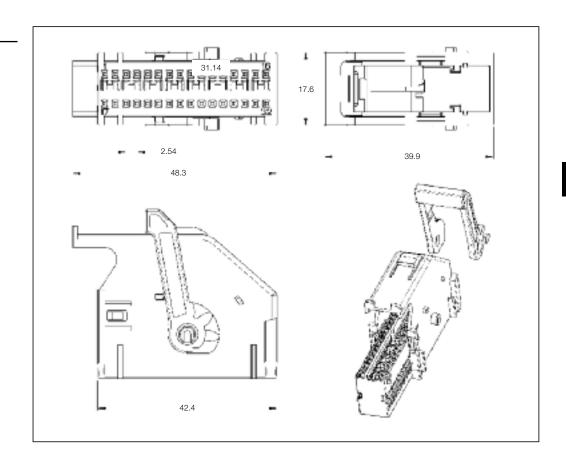
 $0.35 - 0.5 \; mm^2$

Product Specification:

108-20223

Application Specification:

411-20054



No of	Keying	Housing Color	Part Numbers								
No. of Pos.	Options		Receptacle Housing	Cover	Locking Device	Cover and Lever	Retainer Housing	Mating Pin Housing	Mating PCE Right-Angle	Header Vertical	
	В	Gray	284423-3	-	-	-	-	-	-	-	
	A	Black	284423-4	-	-	-	-	-	1379046-1	-	
32	С	Brown	284423-5								
	D	Blue	284423-6	-	-	-		_	-	-	
	AD-Ab	White	284423-7								



Technical Features

Application:

Airbag

No. of Positions:

32 Positions

Housing Material:

PA66 GF13

Wire Size Range:

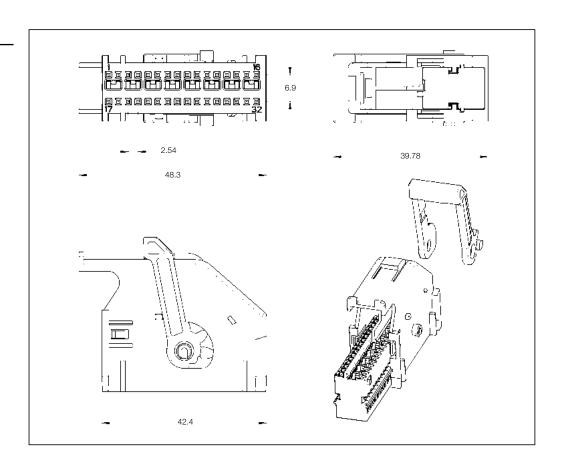
 $0.20 - 0.75 \ mm^2$

 ${\bf Product\ Specification:}$

108-20223

Application Specification:

114-15077



No of	Keying	Housing	Part Numbers								
No. of Pos.	Options	Color	Receptacle Housing	Cover	Lever	Retainer Housing	Mating Pin Housing	Mating PC Right-Angle	B Header Vertical		
		Gray	284999-3								
		Black	284999-4								
32	-	Brown	284999-5	-	-	-	-	-	-		
		Blue	284999-6								
		White	284999-7								



Technical Features

Application:

Airbag

No. of Positions:

32 Positions (of which 8 Shunts)

Housing Material:

PA66 GF

Wire Size Range:

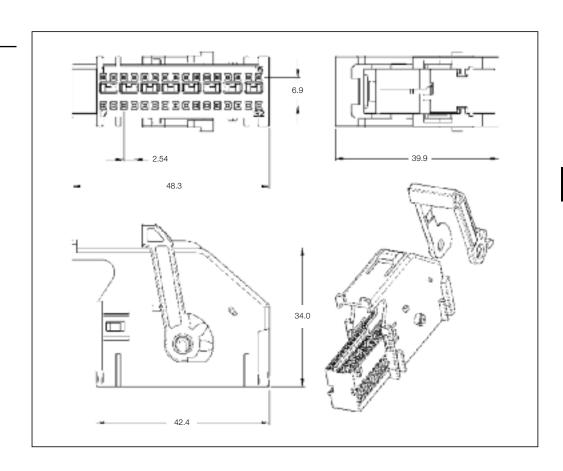
 $0.35 - 0.75 \ mm^2$

Product Specification:

108-20223

Application Specification:

411-15659



No of	Keying Options	•		Part Numbers									
 No. of Pos.			Receptacle Housing	Cover	Locking Device	Cover and Lever	Retainer Housing	Mating Pin Housing	Mating PCB Right-Angle	Header Vertical			
32	-	Black	284422-1	284715-1	-	-	-	-	-	-			



Technical Features

No. of Positions:

32 Positions

Housing Material:

PBT GF15

Wire Size Range:

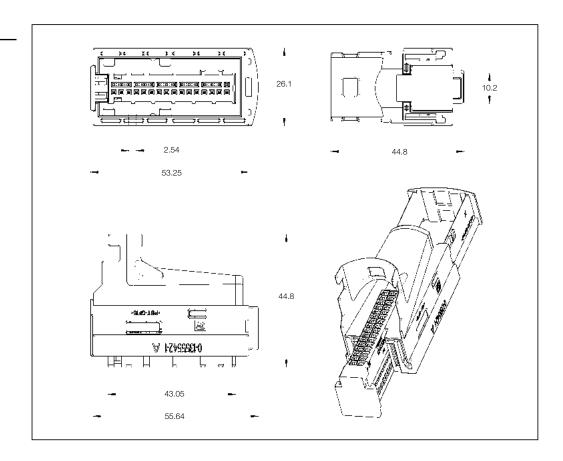
0.20-0.75 mm²

Product Specification:

108-18689

Application Specification:

114-18332



No. of	Variana	Hausins	Part Numbers								
No. of Pos.	Keying Options	Housing Color	Receptacle Housing	Cover	Lever	Retainer Housing	Mating Pin Housing	Mating PCI Right-Angle	B Header Vertical		
32	-	Black	1241724-1	1355541-1	_	-	-	_	_		
32		Blue	1241724-2	1355541-2	_			_	_		



Technical Features

No. of Positions: 32 Positions

Housing Material:

PA66

Material and Finish:

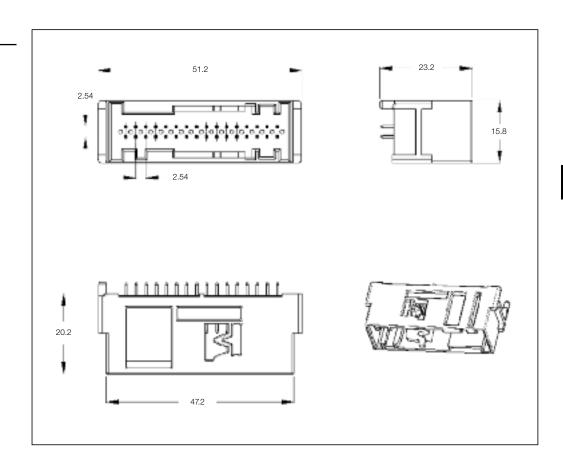
CuSn, pre-tin plated

Product Specification:

108-18547-0

Application Specification:

114-18174-0



32 Position PCB Header

No of	Keying	Housing	Part Numbers							
No. of Pos.	Options	Color	PCB H Right-Angle	leader Vertical	Cover	Cover and Lever	Retainer Housing	Mating Receptacle Housing		
	А	Gray	-	967598-1	-	-	-	968265-1		
	В	Blue	-	967598-4						
32	Α	Gray	-	1-967598-1	_	_	_	_		
	В	Blue	-	1-967598-4	_	_	_	_		
	С	Black	-	1-967598-5						

Mating Receptacle Housing See Page 5-21





Technical Features

No. of Positions:

32 Position Assembly (2 \times 16)

Housing Material:

PBT GF15

Material and Finish:

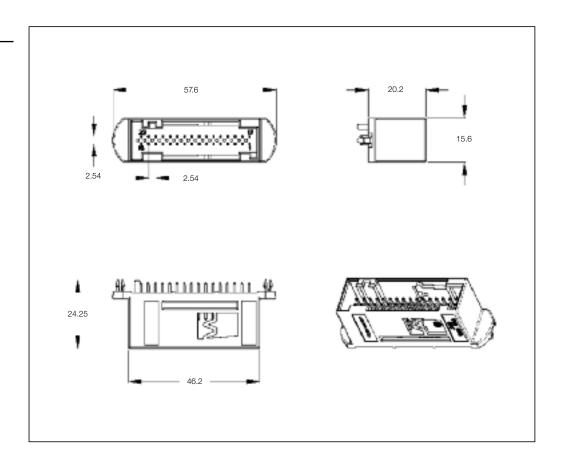
CuSn, tin plated

Product Specification:

108-18692-0

Application Specification:

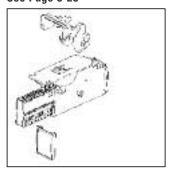
__



32 Position PCB Header

N 4	Kovina	Housing	Part Numbers							
No. of Pos.	Keying Options	Housing Color	PCB H Right-Angle	eader Vertical	Cover	Cover and Lever	Retainer Housing	Mating Receptacle Housing		
32	A-F	Green	-	966658-1	-	-	-	1420000-1 1420001-1 & 1534222-1		
32	C-D	Blue	-	966658-2	-	-	-	1420000-1 1420001-1 & 1534222-2		

Mating Receptacle Housing See Page 5-25





Technical Features

No. of Positions: 32 Positions

Housing Material: PBT GF20/30

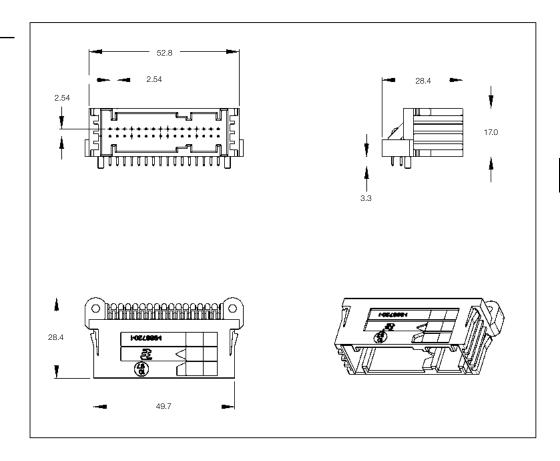
Material and Finish:

See customer drawing

Product Specification: 108-18214

Application Specification:

—



No of	Vavina	Housing	Part Numbers								
No. of Pos.	Keying Options	Color	PCB He Right-Angle	eader Vertical	Cover	Lever	Retainer Housing	Mating Receptacle Housing			
		Black	1-968720-1	-							
		Black	1-968720-2	-							
32	-	Black	1-968720-3	-	_	_	-	-			
		Natural	2-968720-2	-							
	-	Water Blue	9-968720-1	-							



Technical Features

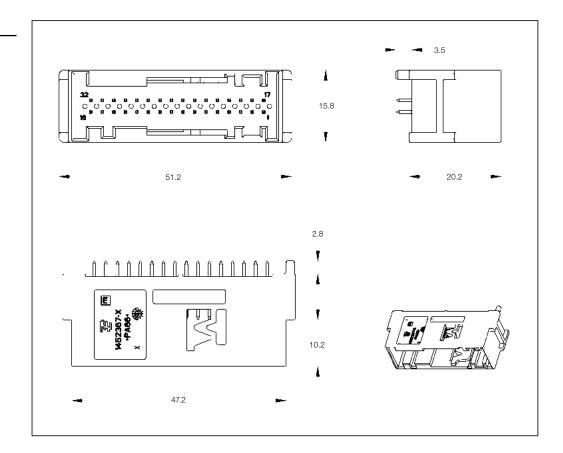
No. of Positions: 32 Positions for MODU II

Housing Material: PBT GF30

Material and Finish: CuSn6, pre tinned

Product Specification: 108-18547-0

Application Specification: 114-18174-0



No of	Kovina	Ususina	Part Numbers								
No. of Pos.	Keying Options	Housing Color	PCB F Right-Angle	leader Vertical	Cover	Lever	Retainer Housing	Mating Receptacle Housing			
	А	Gray	-	1452368-1							
32	А	Gray	-	1-1452368-1	-	-	-	-			
	В	Blue	-	1-1452368-4							



Technical Features

 $\label{eq:No. of Positions:} \textbf{No. of Positions:}$

32 Positions

Housing Material:

PBT GF20

Material and Finish:

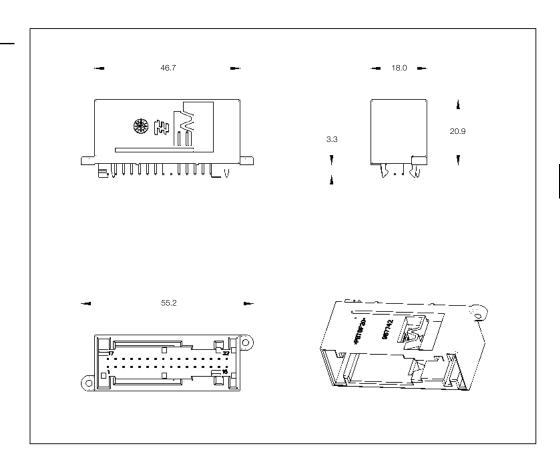
CuFe2, pre tinned

Product Specification:

108-18214

Application Specification:

__



No. of	Varian	Housing		Part Numbers							
Pos.	Keying Options	Color	PCB Header Right-Angle Vertical		Cover	Lever	Retainer Housing	Mating Receptacle Housing			
32	-	Black	-	1-967742-1	-	-	-	-			



Technical Features

No. of Positions:

32 Position Header with Ears

Housing Material:

PBT GF20

Material and Finish:

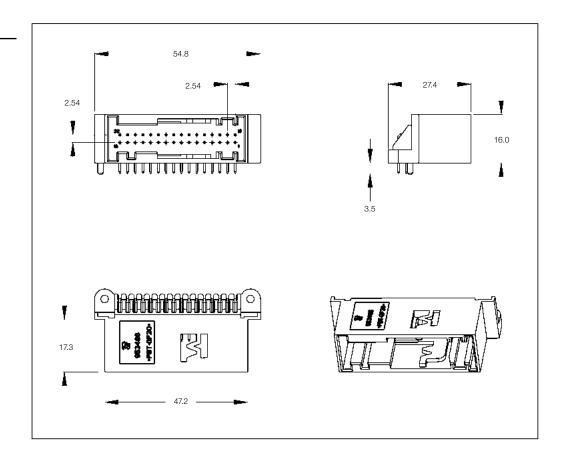
CuSn6, post tin

Product Specification:

108-15211

Application Specification:

-



No of	V as sim m	Uavaina			Pa	rt Numbers		
No. of Pos.	Keying Options	Housing Color	PCB He Right-Angle	eader Vertical	Cover	Lever	Retainer Housing	Mating Receptacle Housing
30	В	Gray	953486-1	-		-	-	_
32		Blue	953486-2	-	_			-



Technical Features

No. of Positions:

34 Positions + 8 Shorting Bars

Housing Material:

PBT GF20

Wire Size Range:

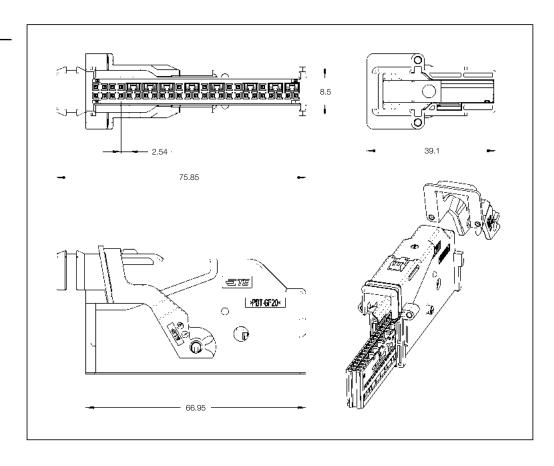
 $0.35 - 0.75 \; mm^2$

Product Specification:

108-15188

Application Specification:

411-15601



No of	Keying Options	•				Part Nu	umbers			
No. of Pos.			Receptacle Housing	Cover	Locking Device	Cover and Lever	Retainer Housing	Mating Pin Housing	Mating PCB Right-Angle	Header Vertical
24	-	Black	953222-1	-	-	-				
34		Orange	-	-	-	953221-1	-	_	_	_



Technical Features

No. of Positions: 36 Positions (9+18+9)

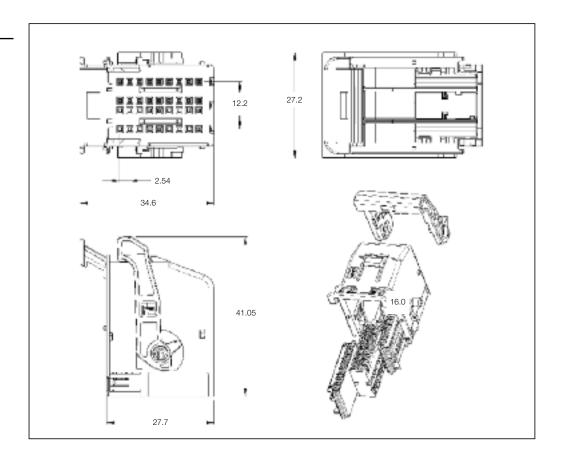
Housing Material:

PA66 GF

Wire Size Range: 0.35-0.75 mm²

Product Specification: 108-20182

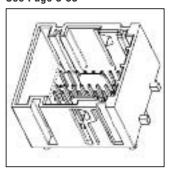
Application Specification: 411-20056



36 Position Receptacle Housings

No of	Keying	Housing		Part Numbers									
No. of Pos.	Options	Color	Receptacle Housing	Cover	Locking Device	Cover and Lever	Retainer Housing	Mating Pin Housing	Mating PCE Right-Angle	B Header Vertical			
		Blue (Frame)	-	-	-	284438-1							
36	_	Green	284134-5	-	-	-	-		284520-1	284317-1			
30		White	284134-6 (9 Pos.)	-	-	-			264320-1	284317-2			
		Black	953599-1 (18 Pos.)	-	-	-							

Mating Header See Page 5-35





Technical Features

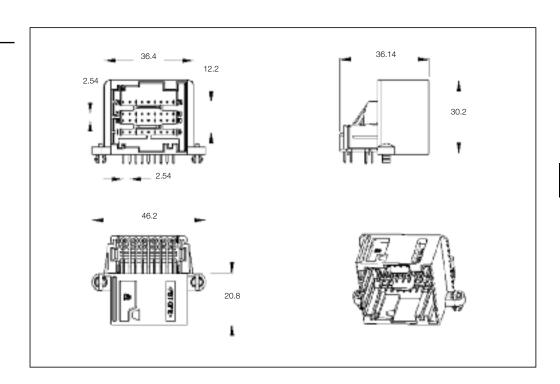
No. of Positions: 36 Position Assembly

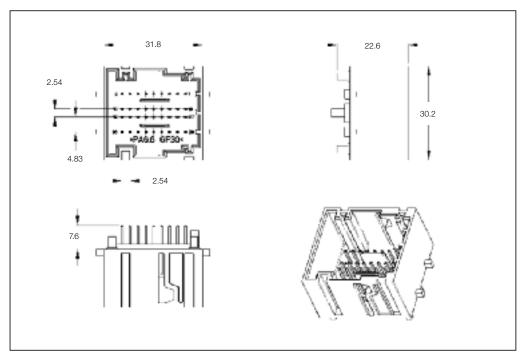
Housing Material: PBT GF

Material and Finish: CuZn, tin plated

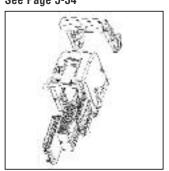
Product Specification: 108-20220

Application Specification: 411-20056





Mating Receptacle Housing See Page 5-34



No of	Vandaa	Housing Color		Part Numbers								
No. of Pos.	Keying Options		PCB H Right-Angle	eader Vertical	Cover	Cover and Lever	Retainer Housing	Mating Receptacle Housing				
36		- Black 284520-1 <u>284317-1</u> 284317-2			_	953599-1						
			204320-1	284317-2	_	_	-	953599-1				



Technical Features

Application:

Body Computer

 $\label{eq:No. of Positions:} \textbf{No. of Positions:}$

36 Positions

Housing Material:

PA66 GF30

Material and Finish:

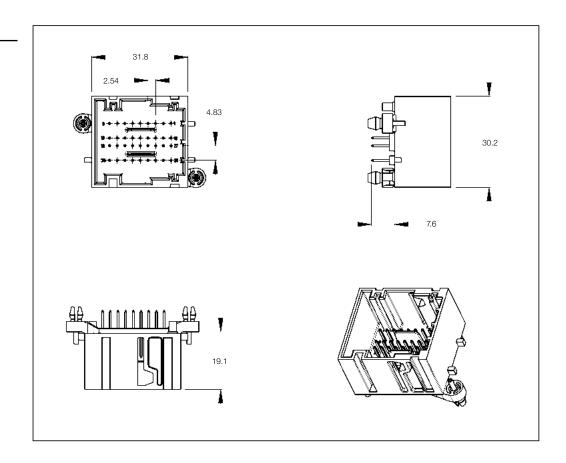
CuSn, tin plated

Product Specification:

108-20206

Application Specification:

__



N4	V as sim m	Housing Color	Part Numbers							
No. of Pos.	Keying Options		PCB H Right-Angle	leader Vertical	Cover	Lever	Retainer Housing	Mating Receptacle Housing		
								284137-1		
36	-	Black	_	1599180-1	_	_	-	284126-1		
		DIACK	_	1599160-1	_	_		284126-2		
								953599-1		



Technical Features

Application:

Body Computer

No. of Positions:

36 Positions

Housing Material:

PA66 GF30

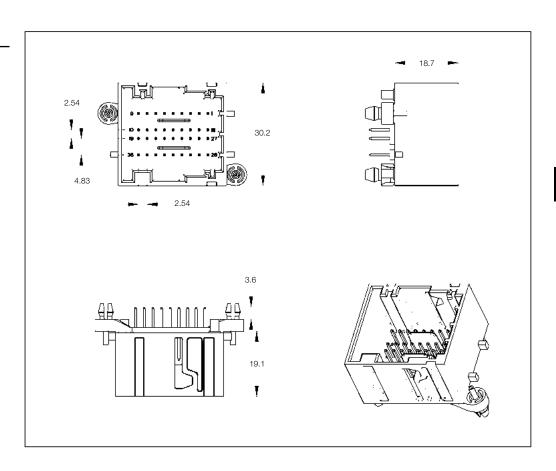
Material and Finish:

CuFe2, tin plated

Product Specification:

108-20206

Application Specification:



N6	Keying	Housing	Part Numbers							
No. of Pos.	Options	Color	PCB H Right-Angle	eader Vertical	Cover	Lever	Retainer Housing	Mating Receptacle Housing		
								284137-1		
36		Black		284976-1			-	284126-1		
30	-		_	264976-1	_	-		284126-2		
								953599-1		



Technical Features

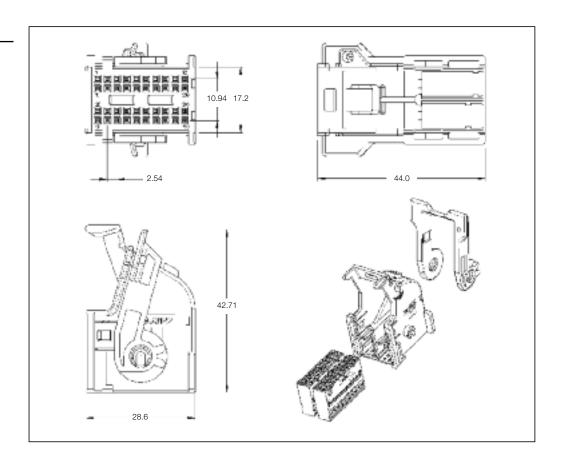
No. of Positions: 40 Positions (20+20)

Housing Material: PBT GF20

Wire Size Range: 0.35-0.75 mm²

Product Specification: 108-15178

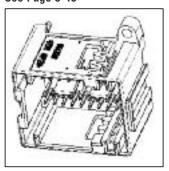
Application Specification: 411-15597



40 Position Receptacle Housings

		Housing				Part Numbe	rs			
No. of Pos.	Keying Options	Housing Color	Receptacle Housing	Cover	Locking Device	Cover and Lever	Retainer Housing	Mating Pin Housing	Mating PC Right-Angle	
		Black	-	_	-	953122-1 or 953122-5				
		Gray	-	-	-	953122-2 or 953122-6	-	-	-	-
		White	-	-	-	953122-3 or 953122-7				
40		Blue	-	-	-	953122-4 or 953122-8	-	-	-	1-953118-4
40	_	Green	953119-1							
		Brown	953119-2							
		Black	1-953119-3	_	-	-	-	-	_	_
		White	1-953119-4							

Mating Header See Page 5-40





Technical Features

No. of Positions:

40 Positions (20 + 20 Kit)

Housing Material:

PA66 GF

Wire Size Range:

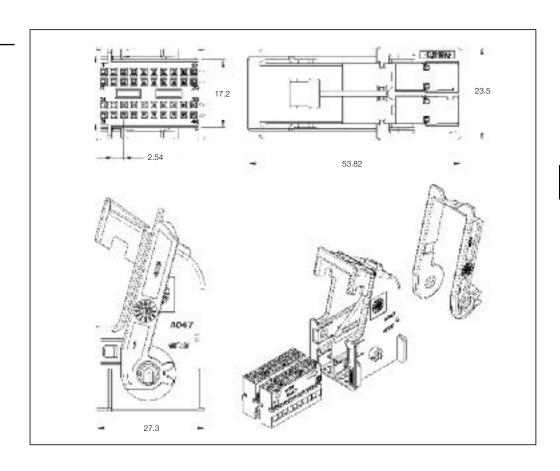
0.35-0.5 mm²

Product Specification:

_

Application Specification:

—



No of	Varian	•		Part Numbers								
No. of Pos.	Keying Options		Receptacle Housing	Cover	Locking Device	Cover and Lever	Retainer Housing	Mating Pin Housing	Mating PCE Right-Angle	B Header Vertical		
40	Α	Black	284229-1	284152-1	-	-	-	-	-	284316-1		
40	В	Blue	284229-2	284152-2	-	-	-	-	-	-		



Technical Features

No. of Positions: 40 Positions

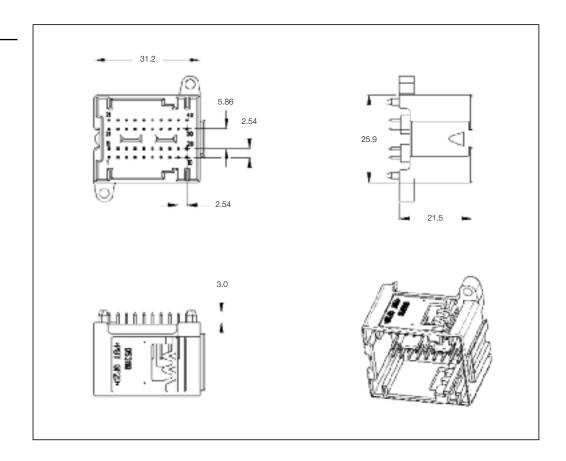
Housing Material: PBT GF20

Material and Finish: See customer drawings

Product Specification:

108-15214

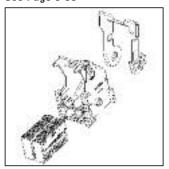
Application Specification:



40 Position PCB Header

N4	Vi	Housing	Part Numbers							
No. of Pos.	Keying Options			Retainer Housing	Mating Receptacle Housing					
	See	See	-	953118-1/-8	-		1 050110 0	_		
40	customer		_	1-953118-3	_	-	1-953119-3 1-953119-4	-		
	drawing	drawing	_	1-953118-4						

Mating Receptacle Housing See Page 5-38





Technical Features

No. of Positions:

40 Positions

Housing Material:

PA66 GF30

Material and Finish:

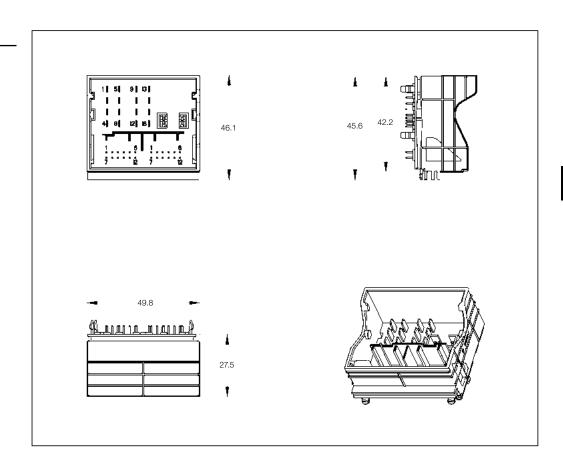
CuSn, tinned

Product Specification:

108-20206

Application Specification:

—



No of	V as sim as	Uavaina			Pa	rt Numbers				
No. of Pos.	Keying Options	Housing Color	PCB Ho Right-Angle	eader Vertical	Cover	Lever	Retainer Housing	Mating Receptacle Housing		
40	-	– Blac	Black —	-	1718162-1	_			1241765-2	
40		Diack	-	1718162-3	_	_	_	1-1355035-1		



Technical Features

 $\label{eq:No. of Positions:} \textbf{No. of Positions:}$

40 Positions

 $\label{eq:Housing Material:} \textbf{Housing Material:}$

PA66 GF30

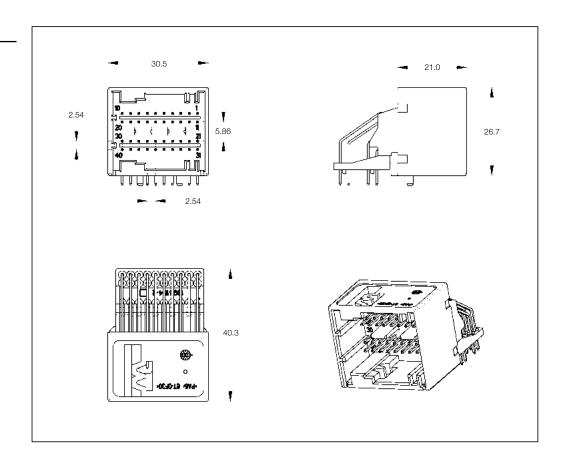
Material and Finish:

CuSn, tinned

Product Specification:

108-15214

Application Specification:



No of	V as sim as	ying Housing		Part Numbers								
No. of Pos.	Options	Color	PCB He Right-Angle	PCB Header Cover Lever Right-Angle Vertical		Lever	Retainer Housing	Mating Receptacle Housing				
40	-		_	_		- Rlack	1-1394155-4	_		_	_	1-968322-1
40		- Black	1-1094100-4	_		_	_	2-968322-1				



Technical Features

No. of Positions: 40 Positions

Housing Material:

PBT GF

Material and Finish:

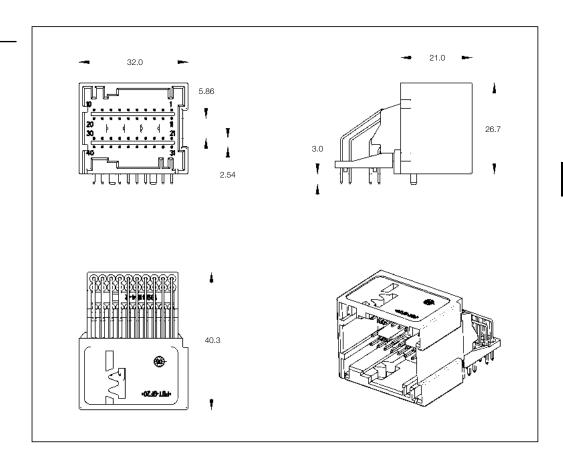
See customer drawing

 ${\bf Product\ Specification:}$

108-15214

Application Specification:

--



No of	Keying	g Housing		Part Numbers							
No. of Pos.	Options	Color	PCB He Right-Angle	eader Vertical	Cover	Lever	Retainer Housing	Mating Receptacle Housing			
 40	-	Gray	1745060-1	-	-	-	-	-			



Technical Features

No. of Positions:

42 Positions

Housing Material:

PBT GF15

Wire Size Range:

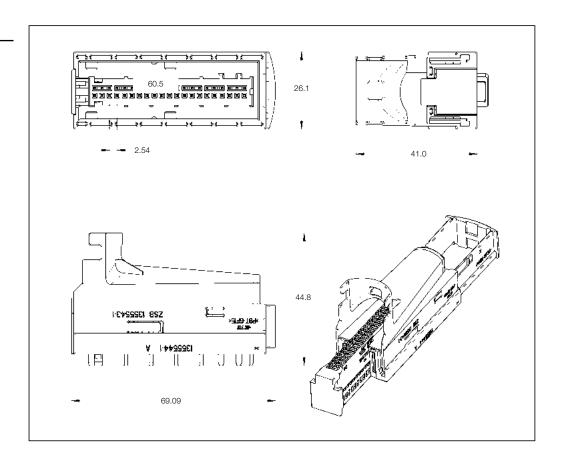
 $0.20 - 0.75 \ mm^2$

Product Specification:

108-18685-1

Application Specification:

114-18332-1



No. of	Varian	Housing	Part Numbers									
No. of Pos.	Keying Options	Color	Receptacle Housing	Cover	Lever	Retainer Housing	Mating Pin Housing	Mating PC Right-Angle	B Header Vertical			
				1355543-1 (Cod B, blue)					1534346-1			
42	-	Black	1241727-1		_	_	-	_	1534346-2			
				1355543-2 (Cod A, black)				•	1534346-3			



Technical Features

No. of Positions: 48 Positions (24 + 24)

Housing Material: PBT GF10

Material and Finish:

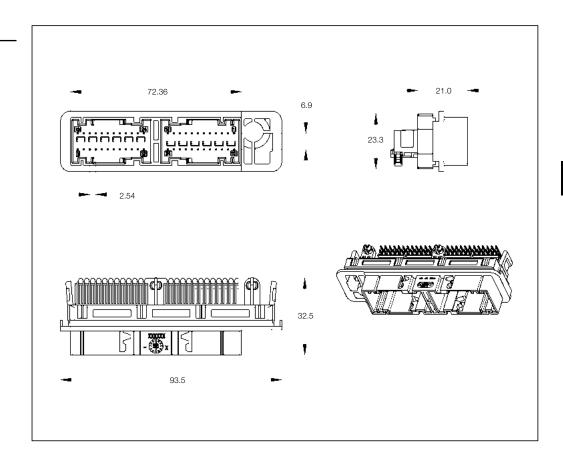
CuSn6, gold plated / tin at soldering area

 $\label{lem:product Specification:} Product \ Specification:$

108-15214

Application Specification:

-



No of	Varian	Housing	Part Numbers						
No. of Pos.	Keying Options	Color	PCB He Right-Angle	eader Vertical	Cover	Lever	Retainer Housing	Mating Receptacle Housing	
48	See customer drawing	See customer drawing	1801317-1/-4 1801317-6/-9	-	-	-	-	-	



Technical Features

 ${\bf Application:}$

Airbag

No. of Positions:

50 Position Assembly

Housing Material:

PBT GF20

Wire Size Range:

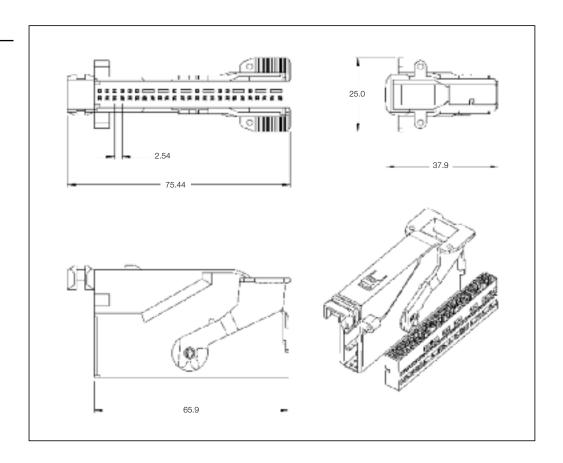
 $0.25 - 0.75 \ mm^2$

 ${\bf Product\ Specification:}$

108-61031

 ${\bf Application\ Specification:}$

114-18021



No. of	K assima	Uavaina	Part Numbers									
Pos.	Keying Options	Housing Color	Receptacle Housing	Cover	Locking Device	Cover and Lever	Retainer Housing	Mating Pin Housing	Mating PCB Right-Angle	Header Vertical		
50		Black	368233-1	_	_	368231-1/-5	-	-	368213-1/-5	-		
30	-	Black	368233-1	_	_	1-368231-2/-9	-	-	1-368213-2/-9	-		



Technical Features

Application:

Body Computer

No. of Positions:

52 Position Assembly

Housing Material:

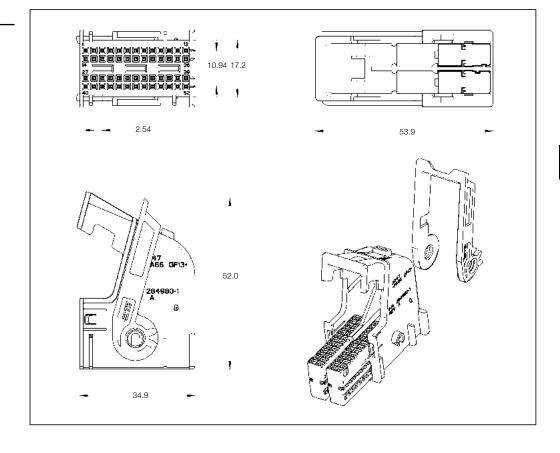
PA66 GF13

Wire Size Range: 0.20-0.75 mm²

Product Specification:

_

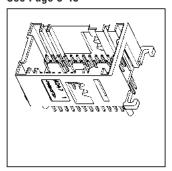
Application Specification:



52 Position Receptacle Housings

No. of	Varian	Uavaina	Part Numbers								
No. of Pos.	Keying Options	Housing Color	Receptacle Housing	Cover	Lever	Retainer Housing	Mating Pin Housing	Mating PC Right-Angle	B Header Vertical		
52		Black	284972-1					284975-1			
52	_	Blue	284972-2	_	_	_	_	284975-2	_		

Mating Header See Page 5-48





Technical Features

Application:

Body Computer

No. of Positions:

52 Positions

Housing Material:

PA66

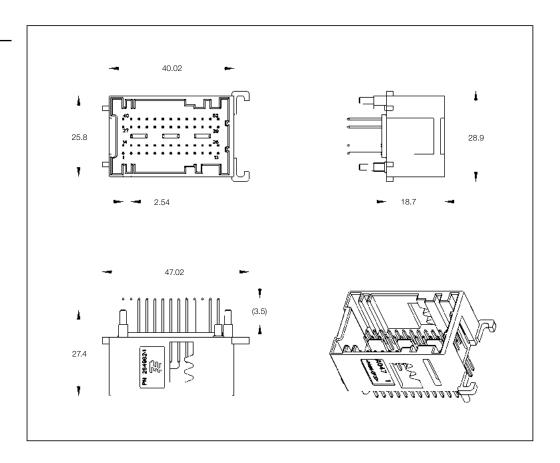
Material and Finish:

CuFe2 tin plated

 ${\bf Product\ Specification:}$

-

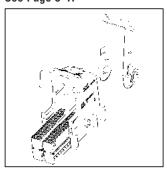
Application Specification:



52 Position PCB Header

No of	V as sim m				Pa	rt Numbers				
No. of Pos.	Keying Options		PCB He Right-Angle	eader Vertical	Cover	Lever	Retainer Housing	Mating Receptacle Housing		
52	-	Black	-	284975-1	_	_	_	284972-1		
52		Diack	_	294975-2	_	_	_	284972-2		

Mating Receptacle Housing See Page 5-47





Technical Features

Application:

Airbag

No. of Positions:

56 Position Assembly

Housing Material:

PBT GF30

Wire Size Range:

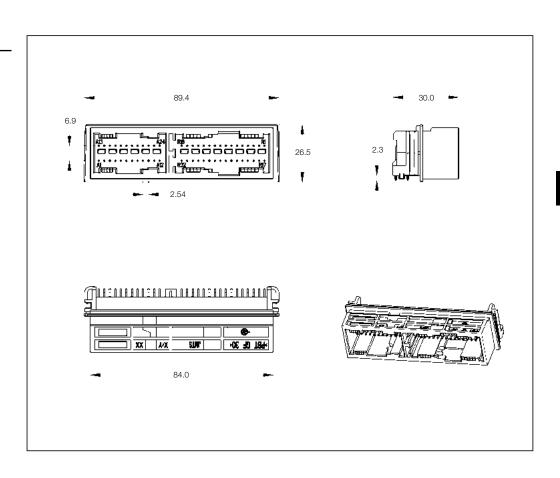
 $0.20 - 0.75 \ mm^2$

Product Specification:

_

Application Specification:

_



No. of	Keying	Housing		Part Numbers									
No. of Pos.	Options	Color	Receptacle Housing	Cover	Lever	Retainer Housing	Mating Pin Housing	Mating PC Right-Angle	B Header Vertical				
			1418939-1/-9										
56	See	See customer	1-1418939-1/-9	_	_	_	see customer	-					
50	customer drawing	drawing	2-1418939-1/-9	_	_	_	drawing		_				
			3-1418939-1/-9										



Technical Features

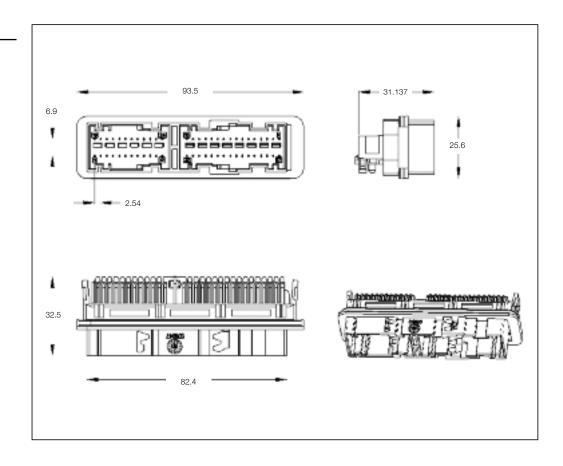
No. of Positions: 56 (24 + 32) Positions Mixed

Housing Material: PBT GF20

Material and Finish: CuSn, post tin plated

Product Specification: 108-15312

Application Specification:



No of	Keying	Housing	Part Numbers						
No. of Pos.	Options	Color	PCB He Right-Angle	eader Vertical	Cover	Cover and Lever	Retainer Housing	Mating Counter Part	
	A-A	Black	1379046-1	-					
	B-A	Black	1379046-2	-					
56	В-В	Black	1379046-3	-	-	-	-	-	
	B-C	Black	1379046-4	-					
	A-E	Black	1379046-5	-					



Technical Features

 $\label{eq:No. of Positions:} \textbf{No. of Positions:}$

75 Positions

Housing Material:

PA66 GF15

Wire Size Range:

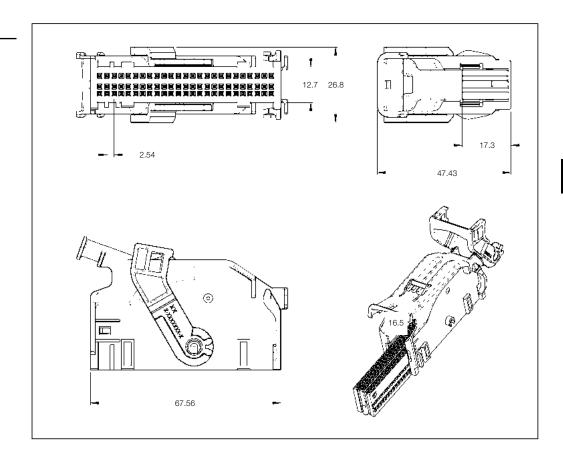
0.20-0.75 mm²

Product Specification:

_

Application Specification:

_



No. of	Varian	Housing -	Part Numbers							
No. of Pos.	Keying Options	Color	Receptacle Housing	Cover	Lever	Retainer Housing	Mating Pin Housing	Mating PC Right-Angle	B Header Vertical	
50	- D–H	Black	1-1703941-1	1-1703938-1	_	_	_			
25	- D-H	Gray	1-1703942-1	1-1703936-1	_	_	_	-	_	
50	- С 1	Blue	2-1703941-1	2 1702028 1	_	_	_	_	_	
25	– C–H	Gray	1-1703942-1	2-1703938-1	_	_	_	_	_	



Technical Features

Application:

Airbag

No. of Positions:

75 Positions

Housing Material:

PBT GF20

Material and Finish:

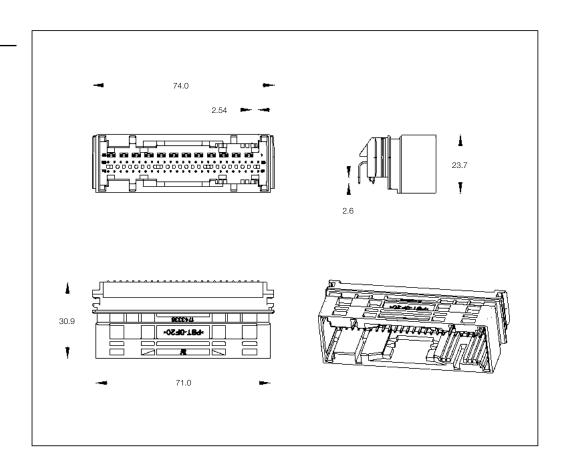
See customer drawing

Product Specification:

-

Application Specification:

__



	Keying Options	Housing Color		_	-	Part Numbers		_
No. of Pos.			PCB He Right-Angle	eader Vertical	Cover	Lever	Retainer Housing	Mating Receptacle Housing
			1-1743336-1/-9					
	See	See customer	2-1743336-1/-9	-			_	
			3-1743336-1/-9					
75	customer		4-1743336-1/-9		_	1-1703938-1 2-1703938-1		-
	drawing	drawing	5-1743336-1/-9			2-1703936-1		
			6-1743336-1/-9					
			7-1743336-1/-9					



Technical Features

No. of Positions: 94 Positions

Housing Material:

PBT GF20

Material and Finish:

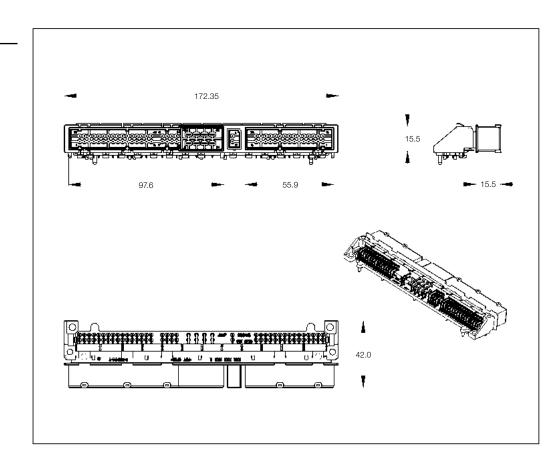
See customer drawing

Product Specification:

_

Application Specification:

__



N.	at Vania	. Uassaina		Part Numbers							
	o. of Keyingos. Option	•	PCB Ho Right-Angle	eader Vertical	Cover	Lever	Retainer Housing	Mating Receptacle Housing			
- 6	94 –	see drawing	X-967224-Y	-	-	-	-	-			



Technical Features

 ${\bf Application:}$

ECU

No. of Positions:

115 Positions

Housing Material:

PCT GF30

Material and Finish:

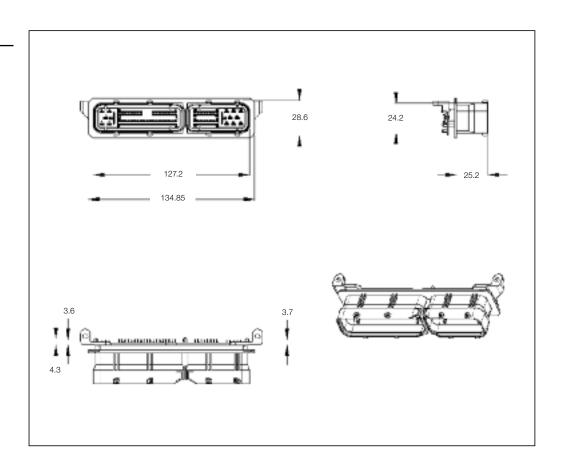
CuZn, gold/tin plated

 ${\bf Product\ Specification:}$

108-61039

 ${\bf Application\ Specification:}$

114-18021-1



N4	W d	Housing	Part Numbers								
No. of Pos.	Keying Options	Housing Color	PCB He Right-Angle	eader Vertical	Cover	Cover and Lever	Retainer Housing	Mating Receptacle Housing			
'			368146-1	-				_			
115	-	Black	368146-2	-	-	-	-	368376-1			
			368146-3	-							



Technical Features

No. of Positions: 121 Position Assembly for MQS and Junior Power Timer

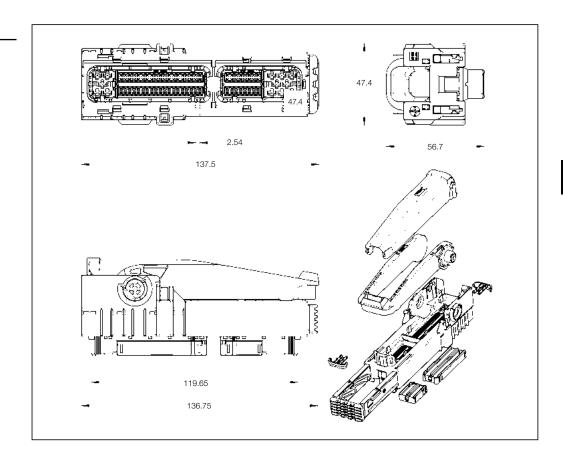
Housing Material:

PBT GF20

Wire Size Range: 0.20-0.75 mm²

Product Specification: 108-5799

Application Specification: 114-18021/18050



	Variana	Uavaina		Part Numbers										
lo. of Pos.	Keying Options	Housing Color	Receptacle Housing	Cover	Lever	Retainer Housing	Mating Pin Housing	Mating PCI Right-Angle	B Header Vertical					
 121	-	Black	1565416-1	1565422-1	-	-	_	-	-					



Technical Features

No. of Positions:

121 (81/40) Position Assembly

Housing Material:

PA66 GF30

Material and Finish:

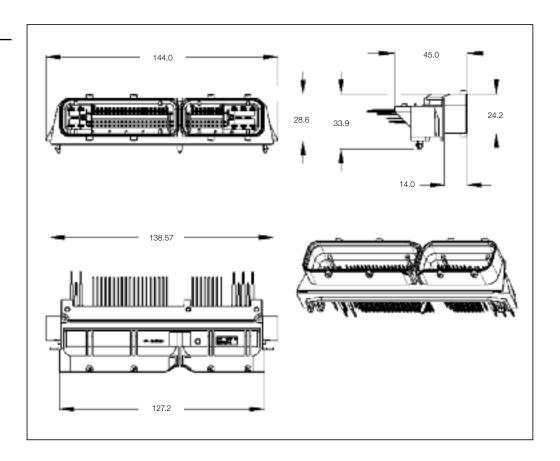
CuSn6, tin plated

Product Specification:

108-5793

Application Specification:

411-78008



No. of	V arrima	Uassaina	Part Numbers								
No. of Pos.	Keying Options	Housing Color	PCB He Right-Angle	eader Vertical	Cover	Cover and Lever	Retainer Housing	Mating Receptacle Housing			
			1241434-1					1355171-1 + 1355172-1			
81/40	see drawing	Black	1241434-2	-	-	-	-	1355171-2 + 1355172-1			
			1241434-3					1355171-1 + 1355172-1			



Technical Features

 $\label{eq:No. of Positions:} \textbf{No. of Positions:}$

2 Positions

Housing Material:

PBT Glas fibre reinforced

Wire Size Range:

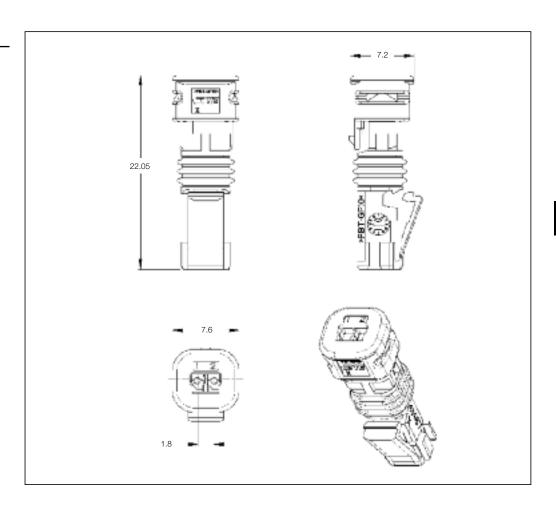
0.22-0.35 mm²

Product Specification:

108-94320

Application Specification:

114-94174



			Part Numbers								
No. of Positions	Keying Options	Housing Color	Receptacle	Cover	Locking	Cover	Mating Tab _	Mating PCB Headers			
			Housing	00101	Device	Lever	Housing	Right Angle	Vertical		
2 pos.	Coding A	Black	2141467-1	N/A	N/A	N/A 1	14-94000-14	-	-		
2 pos.	Coding B	Grey	2141467-2	N/A	N/A	N/A 1	14-94000-14	-	-		
2 pos.	Coding C	Blue	2141467-3	N/A	N/A	N/A 1	14-94000-14	-	-		



Technical Features

No. of Positions:

4 Positions

Housing Material:

PBT Glas fibre reinforced

Wire Size Range:

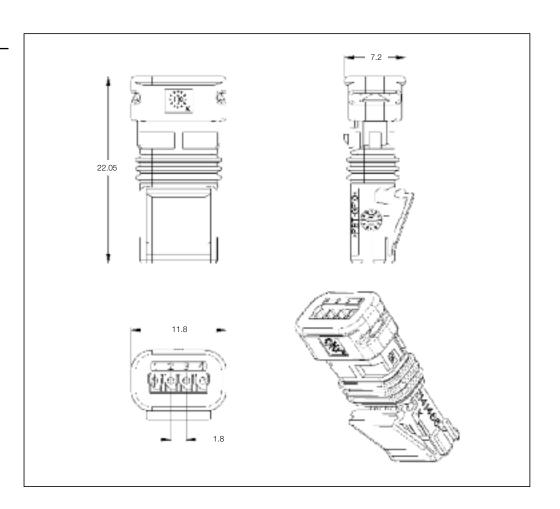
0.22-0.35 mm²

Product Specification:

108-94320

Application Specification:

114-94174



				Part Numbers						
No. of Positions	Keying Options	Housing Color	Receptacle	Cover	Locking	Cover and	Mating Tab _	Mating PCB Headers		
			Housing	0010.	Device	Lever	Housing	Right Angle	Vertical	
4 pos.	Coding A	Black	2141466-1	N/A	N/A	N/A 1	14-94000-14	-	-	



Technical Features

No. of Positions:

2-6 Positions

Housing Material:

PBT Glas fibre reinforced

Wire Size Range:

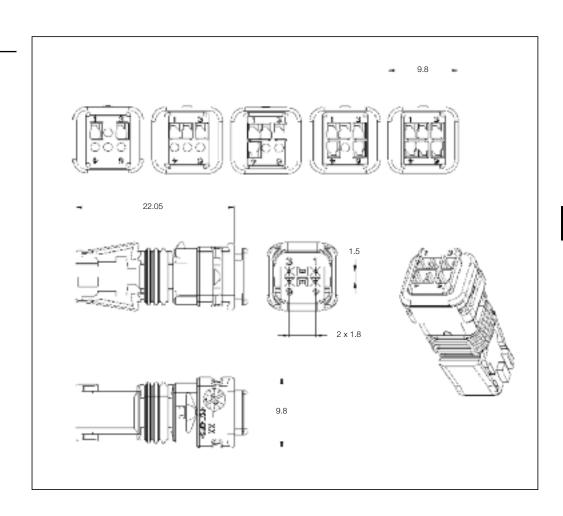
0.22-0.35 mm²

Product Specification:

108-94288-4

Application Specification:

114-94033



	Vovina	Housing				Part Nu	ımbers		
No. of Positions	Keying Options	Housing Color	Receptacle	Cover	Locking	Cover	Mating Tab	Mating PCB	Headers
	-		Housing	Cover	Device	Lever	Housing	Right Angle	Vertical
6 pos.	Coding A	Black	0-2112594-1	N/A	N/A	N/A	-	-	-
6 pos.	Coding B	Grey	0-2112594-2	N/A	N/A	N/A	-	_	-
5 pos.	Coding A	Black	5-2112594-1	N/A	N/A	N/A	-	_	-
5 pos.	Coding B	Grey	5-2112594-2	N/A	N/A	N/A	-	_	-
4 pos.	Coding A	Black	4-2112594-1	N/A	N/A	N/A	-	_	-
4 pos.	Coding B	Grey	4-2112594-2	N/A	N/A	N/A	-	_	-
3 pos.	Coding A	Black	3-2112594-1	N/A	N/A	N/A	-	_	-
3 pos.	Coding B	Grey	3-2112594-2	N/A	N/A	N/A	_	_	_
2 pos.	Coding A	Black	2-2112594-1	N/A	N/A	N/A	-	_	-
2 pos.	Coding B	Grey	2-2112594-2	N/A	N/A	N/A	-	_	-



Technical Features

No. of Positions: 6 Positions

Housing Material:

PBT Glas fibre reinforced

Wire Size Range:

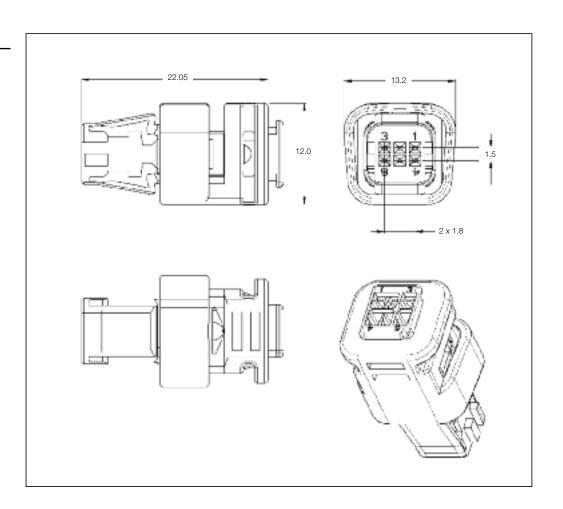
0.22-0.35 mm²

 ${\bf Product\ Specification:}$

108-94288-4

 ${\bf Application\ Specification:}$

114-94033



			Part Numbers									
No. of Positions	Keying Options	Housing Color	Receptacle	Cover	Locking Device	Cover and	Mating Tab	Mating PCB Headers				
			Housing		Device	Lever	Housing	Right Angle	Vertical			
6 pos.	Coding A	Black	0-2112593-1	N/A	N/A	N/A	-	-	-			
6 pos.	Coding B	Grey	0-2112593-2	N/A	N/A	N/A	-	-	-			



Technical Features

No. of Positions: 2 Position Assembly

Housing Material:

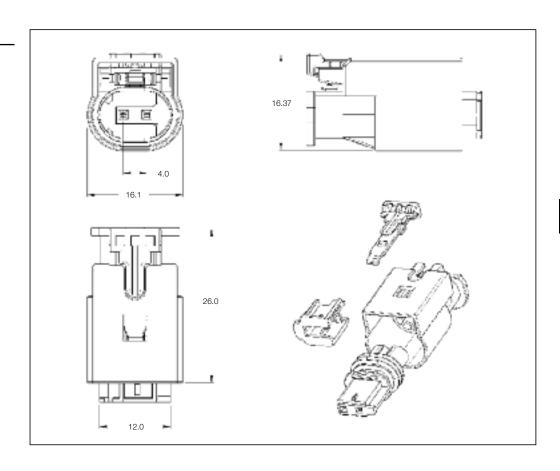
PBT GF15

Wire Size Range: 0.20-0.75 mm²

Product Specification:

Application Specification:

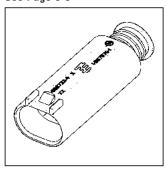
—



2 Position Receptacle Housing

No. of	Varian	Housing Color		Part Numbers								
Pos.	Keying Options		Receptacle Housing	Cover	Lever	Retainer Housing	Mating Pin Housing	Mating PC Right-Angle	B Header Vertical			
2	А	Black	1-1418463-9	-	-	-	1-967570-1	-	-			

Mating Pin Housing See Page 6-9





Technical Features

No. of Positions:

2 Positions

Housing Material:

PBT GF15

Wire Size Range:

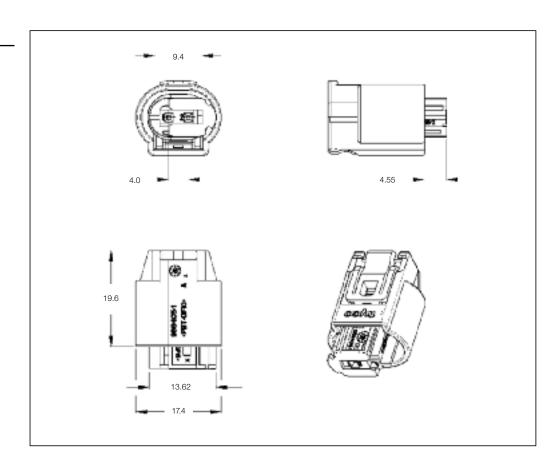
 $0.2 - 0.75 \text{ mm}^2$

Product Specification:

108-18272-0

Application Specification:

114-18061



No. of	Keying	Housing	Part Numbers							
Pos.	Options	Color	Receptacle Housing	Cover	Locking Device	Cover and Lever	Retainer Housing	Mating Pin Housing	Mating PCB Right-Angle	Header Vertical
	А	Black	1-967644-1							
0	В	Gray	2-967644-1		_					
2	С	Green	3-967644-1	_	_	_	-	_	-	_
	А	Yellow	7-967644-3							



Technical Features

 $\label{eq:No. of Positions:} \textbf{No. of Positions:}$

2 Positions

Housing Material:

PA66 GF

Wire Size Range:

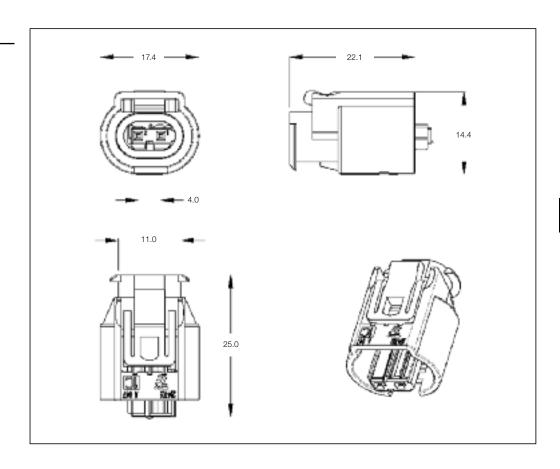
0.35-0.75 mm²

Product Specification:

108-20234

Application Specification:

411-20066



No. of	Vardaa	Housing		Part Numbers								
No. of Pos.	Keying Options	Color	Receptacle Housing	Cover	Locking Device	Cover and Lever	Retainer Housing	Mating Pin Housing	Mating PCB Right-Angle	Header Vertical		
2	А	Black	284703-1	-	-	-	-	-	-	_		



Technical Features

No. of Positions: 2 Position Assembly

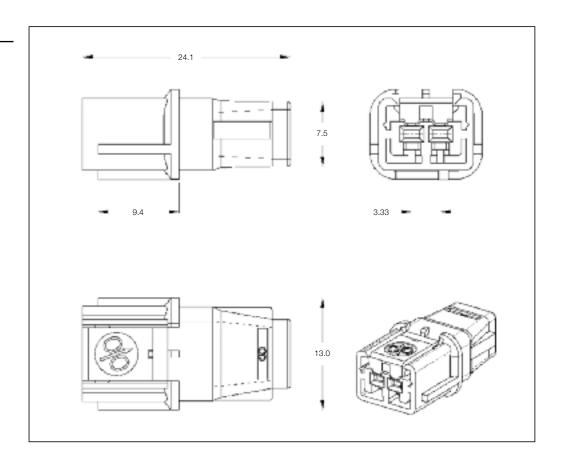
Housing Material:

PBT GF20

Wire Size Range: 0.20-0.75 mm²

Product Specification: 108-15200

Application Specification: 411-15612



2 Position Receptacle Housings Long Version

NI4	Keying Options	Housing Color	Part Numbers								
No. of Pos.			Receptacle Housing	Cover	Lever	Retainer Housing	Mating Pin Housing	Mating PCI Right-Angle	B Header Vertical		
2	See customer drawing	See customer drawing	953512-1/-9	-	-	-	-	-	-		



Pin Housings

Technical Features

No. of Positions: 2 Positions

2 1 031110113

Housing Material:

PBT GF20

Wire Size Range:

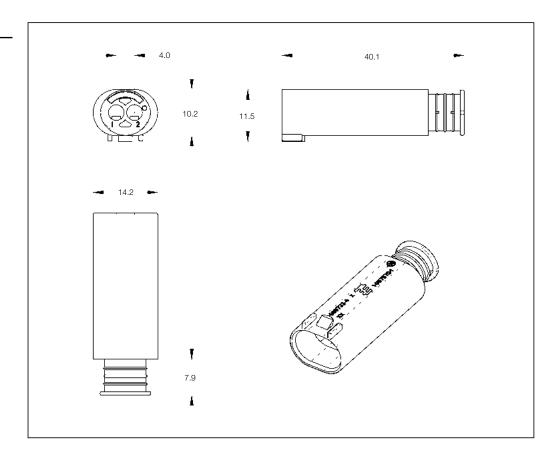
0.20-0.75 mm²

Product Specification:

108-18659-1

Application Specification:

_



2 Position Pin Housings

No of	K assina	Uavaina			Part Numbers				
 No. of Pos.	Keying Options	Housing — Color	Pin Housing	Cover	Lever	Retainer Housing	Mating Receptacle Housing		
2	٨	Black	1-967570-1		_	_	1-1418463-9		
۷	А	Yellow	7-967570-3	_	_	_	1-1410400-9		

Mating Receptacle Housing See Page 6-5





Technical Features

No. of Positions: 3 Positions

Housing Material:

PBT GF15

Wire Size Range:

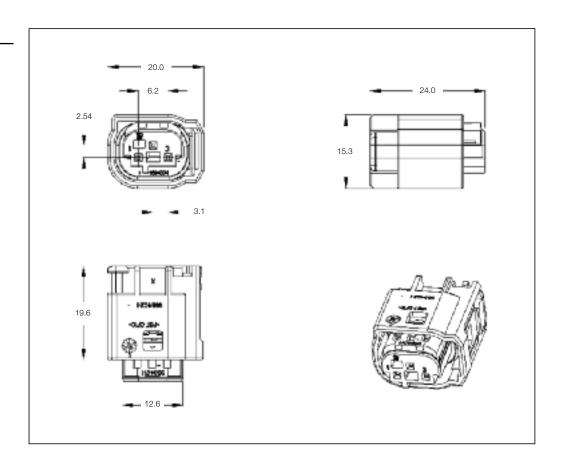
0.75 mm² Max.

 ${\bf Product\ Specification:}$

108-18272-0

 ${\bf Application\ Specification:}$

114-18061



No of	Vardaa	Housing	Part Numbers								
No. of Pos.	Keying Options	Color	Receptacle Housing	Cover	Locking Device	Cover and Lever	Retainer Housing	Mating Pin Housing	Mating PCB Right-Angle	Header Vertical	
	А	Black	1-967642-1								
0	В	Gray	2-967642-1	-	-			-	-		
3	В	Gray	2-967642-2			_	-			_	
	E	Brown	5-967642-1								



Technical Features

No. of Positions: 3 Position Assembly

Housing Material:

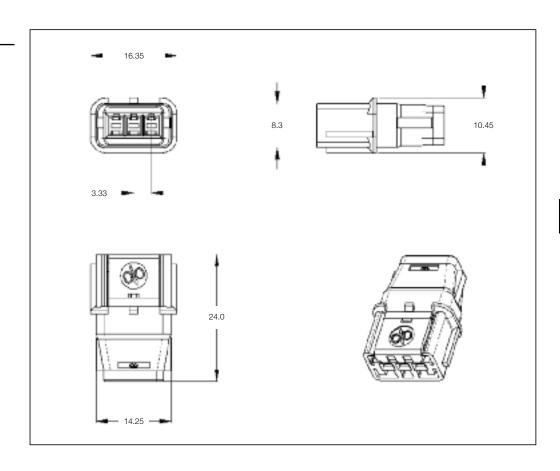
PBT GF20

Wire Size Range: 0.20-0.75 mm²

Product Specification: 108-15200

Application Specification:

--



3 Position Receptacle Housings Short Version

No of	Keying Options	Housing	Part Numbers								
No. of Pos.		Color	Receptacle Housing	Cover	Lever	Retainer Housing	Mating Pin Housing	Mating PC Right-Angle	B Header Vertical		
3	See customer drawing	See customer drawing	953520-1/-8	-	-	-	-	-	-		



Technical Features

No. of Positions:

3 Positions

Housing Material:

PBT GF15

Wire Size Range:

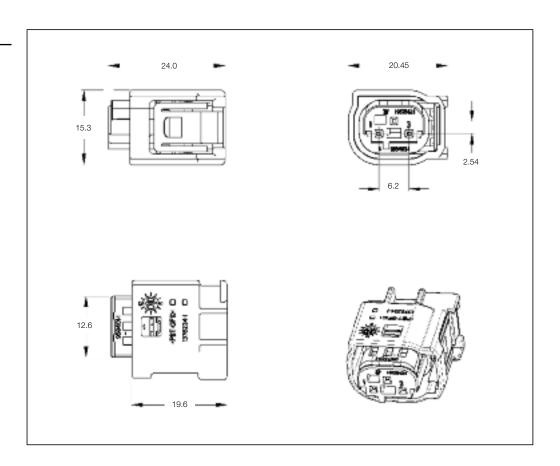
0.20-0.75 mm²

Product Specification:

108-18272

Application Specification:

114-18025



No. of	Vandaa	Housing	Part Numbers								
No. of Pos.	Keying Options	Color	Receptacle Housing	Cover	Lever	Retainer Housing	Mating Pin Housing	Mating PC Right-Angle	B Header Vertical		
	А	Black	1376235-1	1376234-1							
3	В	Gray	1376235-2	-	-	_	-	_	-		



Technical Features

No. of Positions: 3 Positions MQS

Housing Material:

PBT GF10

Wire Size Range:

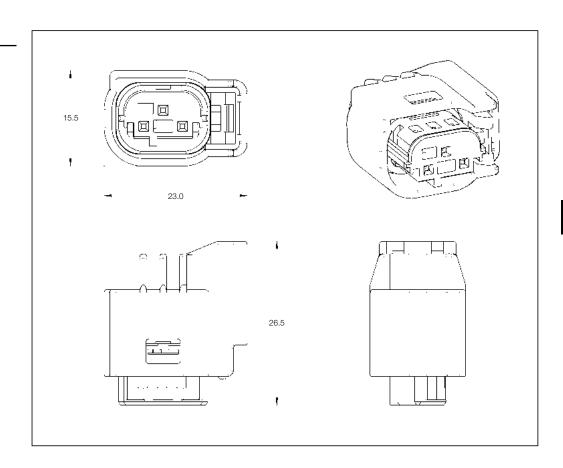
0.22-0.75 mm²

Product Specification:

108-15286

Application Specification:

411-15670



No of	Variana	Housing							
No. of Pos.	Keying Options	Color	Receptacle Housing	Cover	Lever	Retainer Housing	Mating Pin Housing	Mating PC Right-Angle	B Header Vertical
2	Α	Black	1379729-1				_		
3	В	Gray	1379729-2	_	_	_	_	_	_



Technical Features

No. of Positions: 4 Positions

Housing Material:

PBT GF15

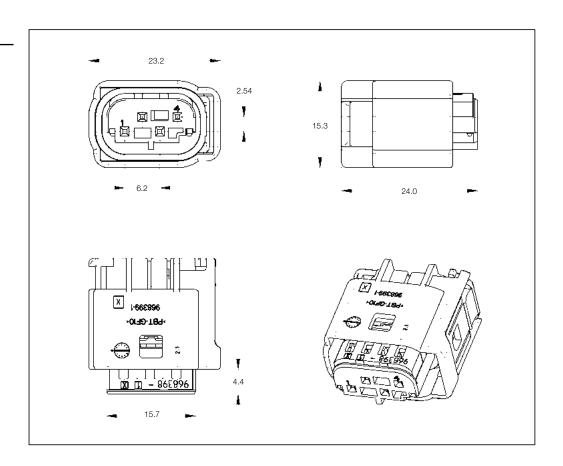
Wire Size Range: 0.75 mm² Max.

Product Specification:

108-18272-0

 ${\bf Application\ Specification:}$

114-18061



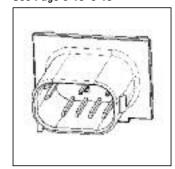
4 Position Receptacle Housings

No of	Keying	Housing		Part Numbers								
No. of Pos.	Options	Color	Receptacle Housing	Cover	Locking Device	Cover and Lever	Retainer Housing	Mating Pin Housing	Mating PCE Right-Angle	B Header Vertical		
1	Α	Black	1-967640-1				_	1-967584-1	1-967657-1	967439-1		
4	В	Gray	2-967640-1	-	_	-	-	1-907304-1	1-907007-1	907439-1		

Mating Pin Housing See Page 6-16-6-17



Mating Header See Page 6-18-6-19





Technical Features

No. of Positions:

4 Positions Positive Mate

Housing Material:

PBT GF

Wire Size Range:

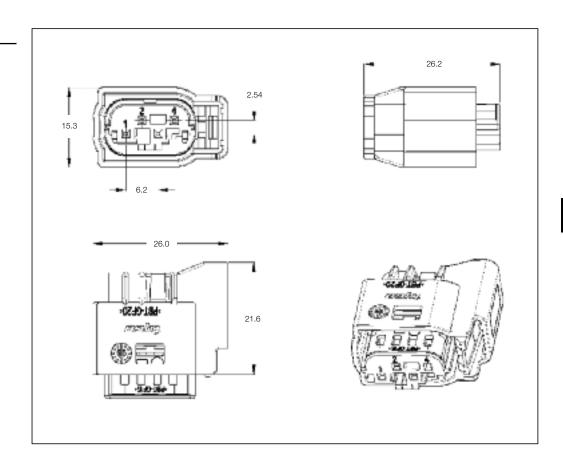
0.22-0.75 mm²

Product Specification:

108-15286

Application Specification:

411-15670



No of	Varian	ing Housing		Part Numbers								
No. of Pos.	Keying Options	Color	Receptacle Housing	Cover	Lever	Retainer Housing	Mating Pin Housing	Mating PC Right-Angle	B Header Vertical			
1	А	Black	1379799-1				1-967584-1	967657-1	967439-1			
4	В	Gray	1379799-2	_	_	_	_	-	_			



Pin Housings

Technical Features

No. of Positions: 4 Positions

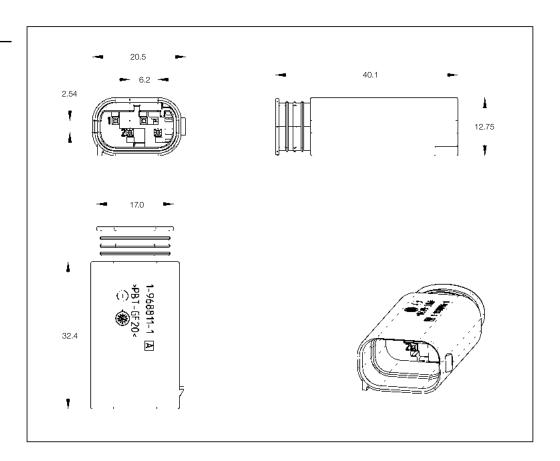
Housing Material:

PBT GF20

Wire Size Range: 0.35-0.75 mm²

Product Specification: 108-18569-0

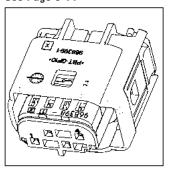
Application Specification: 114-18061



4 Position Pin Housings

No. of	W		Part Numbers							
No. of Pos.	Keying Options	Housing Color	Pin Housing	Cover	Locking Device	Cover and Lever	Retainer Housing	Mating Receptacle Housing		
		Black	1-967584-1					1-967640-1		
4	Α	DIACK	1-967584-3	-	_	_	_	1-90/040-1		
		Yellow	7-967584-3	-	-	-	-	7-967640-3		

Mating Receptacle Housing See Page 6-14





Pin Housings

Technical Features

No. of Positions:

4 Positions

Housing Material:

PBT GF10

Wire Size Range:

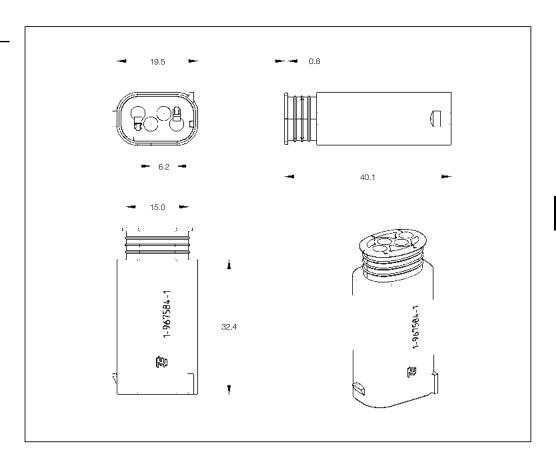
0.20-0.75 mm²

Product Specification:

__

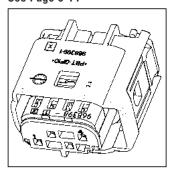
Application Specification:

—



4 Position Pin Housing

No of	Karina.	Uavaina			Part Numbers		
	Keying Options	Housing Color	Pin Housing	Cover	Lever	Retainer Housing	Mating Receptacle Housing
4	-	Black	1-968811-4	-	-	-	1-967640-1





Printed Circuit Board Headers

Technical Features

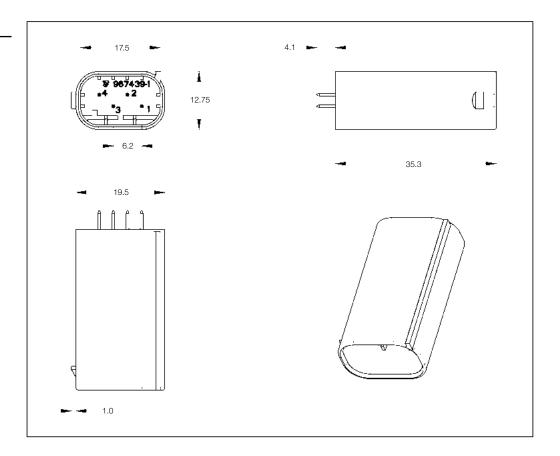
No. of Positions: 4 Position Assembly

Housing Material: PBT GF30

Material and Finish: CuSn, pre-tin plated

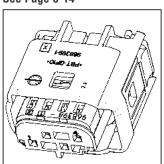
Product Specification: 108-18030

Application Specification: 114-18021



4 Position PCB Header

No. of	Varian	Ususina			P			
No. of Pos.	Keying Options	Housing Color	PCB Header Right-Angle Vertical		Cover	Cover and Lever	Retainer Housing	Mating Receptacle Housing
4	-	Black	-	967439-1	_	-	-	1-967640-1





Printed Circuit Board Headers

Technical Features

No. of Positions:

4 Positions

Housing Material:

PBT GF20

Material and Finish:

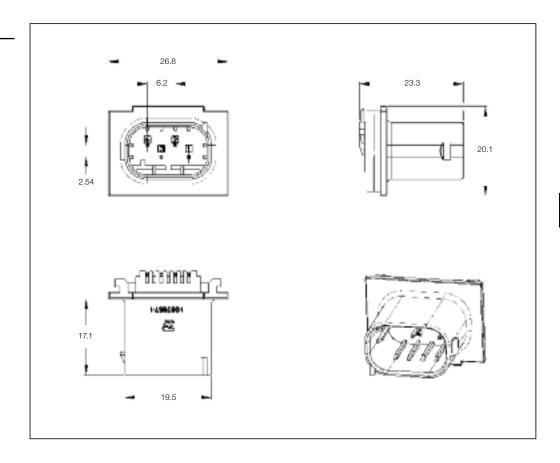
CuFe, tin plated

Product Specification:

108-18568

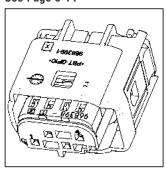
Application Specification:

—



4 Position Pin Housing

No of	Varian	Uassaina	Part Numbers							
No. of Pos.	Keying Options	Housing Color	Pin Housing	Cover	Locking Device	Cover and Lever	Retainer Housing	Mating Receptacle Housing		
4	-	Black	1-967657-1	-	-	_	-	1-967640-1		





Technical Features

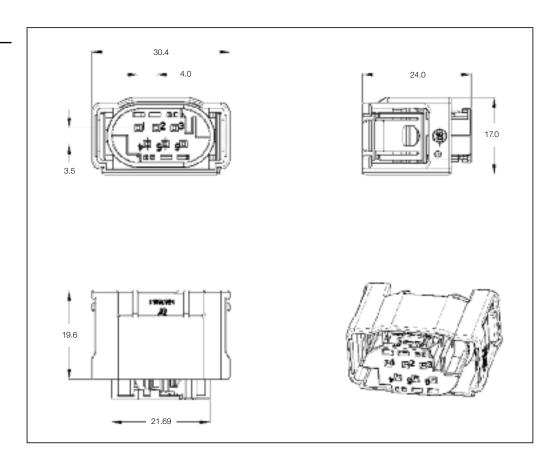
No. of Positions: 6 Positions

Housing Material: PBT GF15

Wire Size Range: 0.75 mm² Max.

Product Specification: 108-18272-0

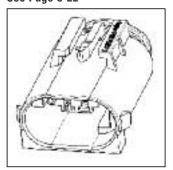
Application Specification: 114-18061



6 Position Receptacle Housings

No. of	Varian	Housing		Part Numbers								
Pos.	Keying Options	Color	Receptacle Housing	Cover	Locking Device	Cover and Lever	Retainer Housing	Mating Pin Housing	Mating PCB Right-Angle	Header Vertical		
	А	Black	1-967616-1									
6	А	Black	1-967616-2					1-967587-3				
O	В	Gray	2-967616-1	_	_	_	-	1-90/36/-3	_	-		
	С	Blue	3-967616-1									

Mating Header See Page 6-22





Technical Features

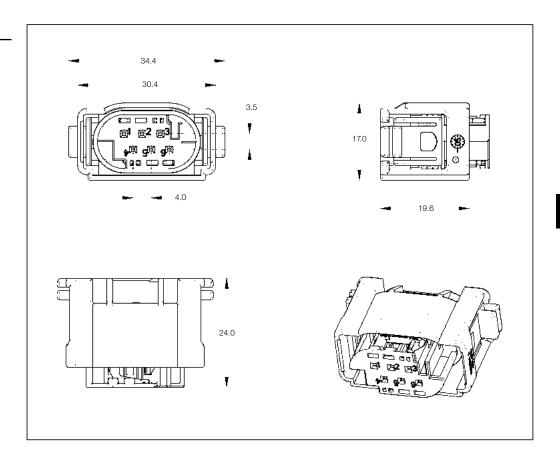
No. of Positions: 6 Position Assembly

Housing Material: PBT GF15

Wire Size Range: 0.20-0.75 mm²

Product Specification: 108-18272-0

Application Specification: 114-18061



N4	Vi	Housing	Housing Part Numbers								
No. of Pos.	Keying Options	Color	Receptacle Housing	Cover	Lever	Retainer Housing	Mating Pin Housing	Mating PCI Right-Angle	B Header Vertical		
	А	Black	1563872-1				1-967361-3				
6	В	Gray	1563872-2				2-967361-3				
0	С	Blue	1563872-3	-	_	_		_	_		
	A	Black	1-1563872-1*				1-967361-3				

^{*}Cavity 2, 3 and 6 are blanked.



Pin Housings

Technical Features

No. of Positions: 6 Positions

Housing Material:

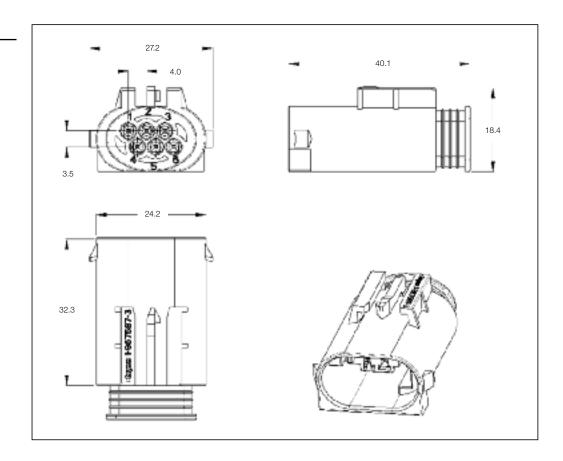
PBT GF20

Wire Size Range: 0.35-0.75 mm²

 $\label{lem:product Specification:} \textbf{Product Specification:}$

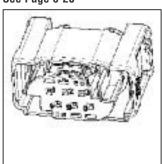
108-18569-0

Application Specification: 114-18061



6 Position Pin Housings

No. of	Vandaa	Housing	Part Numbers								
Pos.	Keying Options	Color	Pin Housing	Cover	Locking Device	Cover and Lever	Retainer Housing	Mating Receptacle Housing			
	Α	Black	1-967587-3								
6		Natural	2-967587-3	_	_	_	_	1-967616-3			
U	В	Black	6-967587-3	_	_	_	_	1-90/010-3			
		Yellow	7-967587-3								





Technical Features

No. of Positions: 8 Positions

Housing Material:

PBT GF15

Wire Size Range:

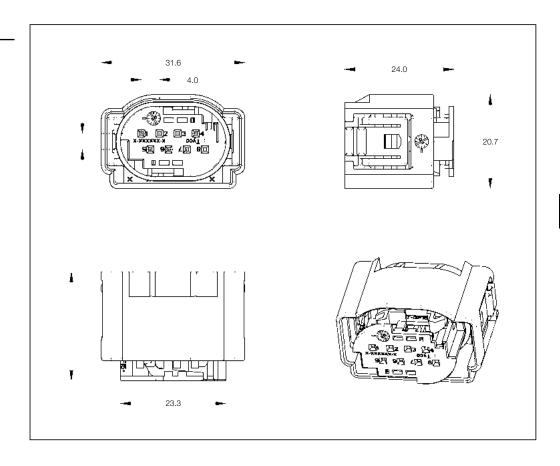
0.20-0.75 mm²

Product Specification:

_

Application Specification:

—




No of	V arring	Ususina				Part Numbers			
No. of Pos.	Keying Options	Housing Color	Receptacle Housing	Cover	Lever	Retainer Housing	Mating Pin Housing	Mating PC Right-Angle	B Header Vertical
	А	Black	1-1534229-1						
8	В	Gray	2-1534229-1	-	_	-	_	-	-
	С	Brown	2-1534229-2*						

^{*}Cavity 1, 4, 5 and 8 locked.



Engineering Notes





Technical Features

No. of Positions:

30 Position Hybrid MQS-MPQ

Housing Material:

PBT / Silicon

Wire Size Range:

MQS: 0.35-0.75 mm²

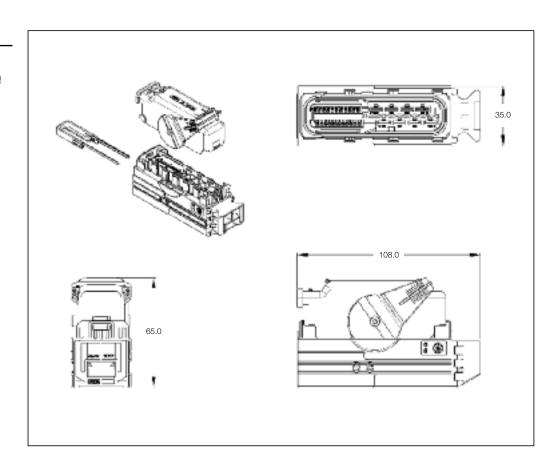
MPQ: 1-4 mm²

Product Specification:

108-15379

Application Specification:

411-15729



No. of	Varian	Uavaina				Part Numbers				
No. of Pos.	Keying Options	Housing Color	Receptacle Housing	Cover	Lever	Retainer Housing	Mating Pin Housing	Mating PCI Right-Angle	B Header Vertical	
30	٨	Black	1801263-1	1801269-2	_	1801268-1	_	1452999-1	_	
30	30 A		1-1801263-1*	1801269-1	_	1001200-1	_	1452999-1 –		

- *) •: 1801263-1: only cavities 1, 2, 3, 4, 5, 6, 7, 21 & 23 are blocked up.
 - •: 1-1801263-1: all cavities are opened.



Technical Features

No. of Positions: 40 Position Assembly

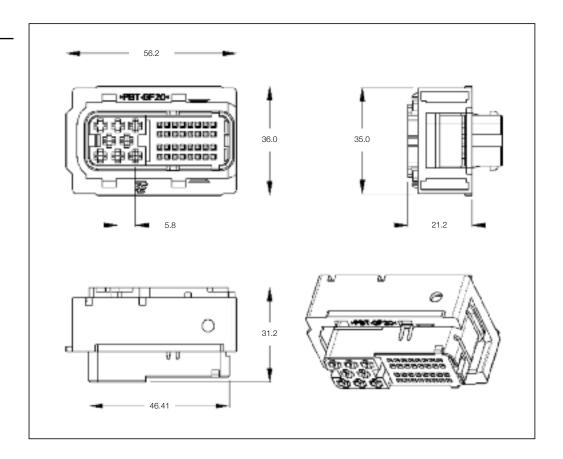
Housing Material: PBT GF20

Wire Size Range:

- 0.5-2.5 mm² Junior Power Timer
- 0.5-0.75 mm² MQS

Product Specification: 108-61036

Application Specification: 114-18021-1



40 Position Pin Housing

No of	Keying	Housing	Part Numbers								
No. of Pos.	Options	Color	Pin Housing	Cover	Locking Device	Cover and Lever	Retainer Housing	Mating Receptacle Housing			
40	_	Black	368319-1	_	_	_	_	368322-1 (Type A)			
40	_	Diack	300319-1	_	_	_	_	368323-1 (Type B)			



Technical Features

No. of Positions: 40 Position Assembly

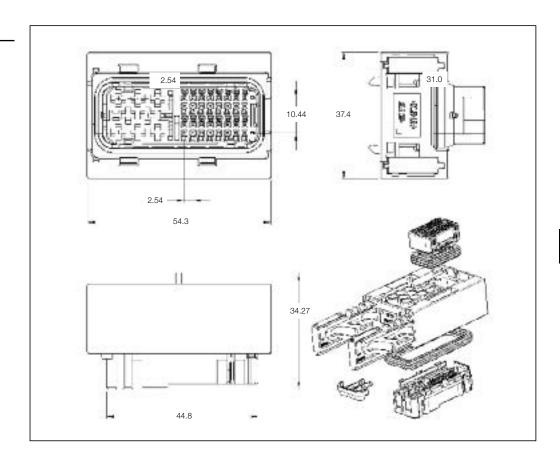
Housing Material: PBT GF

Wire Size Range:

- 0.2-0.75 mm² MQS
- 0.2-2.5 mm² Junior Power Timer

Product Specification: 108-5793

Application Specification: 411-78008



	No. of	Varian	Uavaina				Part Nu	ımbers						
Pos.	Keying Options	•	Receptacle Housing	Cover	Locking Device	Cover and Lever	Retainer Housing	Mating Pin Housing	Mating PCB Right-Angle	Header Vertical				
	40	-	-	1473252-1	-	-	1473255-1	368388-1	-	1241434-1	_			



Technical Features

No. of Positions: 40 Position Assembly

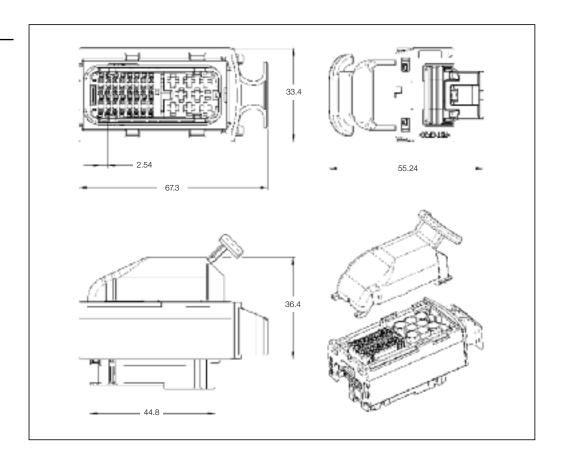
Housing Material: PBT GF20

Wire Size Range:

- 0.5–2.5 mm² Junior Power Timer
- 0.5-0.75 mm² MQS

Product Specification: 108-61039

Application Specification: 114-18021-1



No of	Keying	eying Housing		Part Numbers								
No. of Pos.	Options	Color	Receptacle Housing	Cover	Locking Device	Cover and Lever	Retainer	Mating Pin Housing	Mating PCB Right-Angle	Header Vertical		
		Black	368383-1									
		Gray	368383-2	1743277-2	_	_	_	_	_			
40	-	White	368383-3	1140211-2	_	_	_	_	_	_		
		Blue	368383-4									
		Yellow	-	-	-	-	368388-1	-	-	-		



Technical Features

No. of Positions: 60 Position Assembly

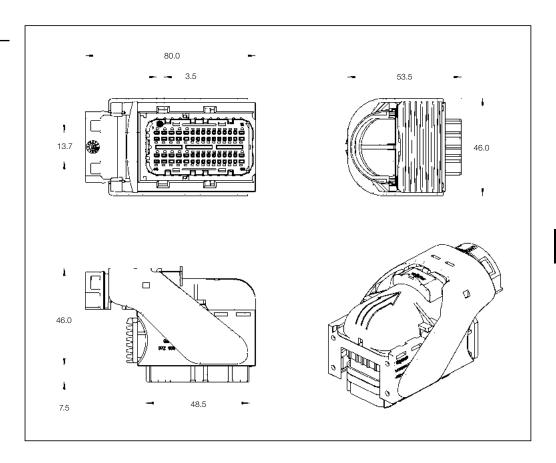
Housing Material: PA66 / PBT ASA GF

Wire Size Range:

- 0.35-0.75 mm² MQS Clean Body 0.63 mm
- 0.75-1.5 mm² MQS Clean Body 1.5 mm

Product Specification: 108-20235

Application Specification: 411-20067



No of	Varian	Hausina				Part Nu	Part Numbers			
No. of Pos.	Keying Options	Housing Color	Receptacle Housing	Cover	Locking Device	Cover and Lever	Retainer Housing	Mating Pin Housing	Mating PCB Right-Angle	Header Vertical
60	_	Black /	284742-1	_	_	_	_	_	_	_
00		Light-Brown	284742-2 *							

^{*)} No C.P.A. supplied.



Technical Features

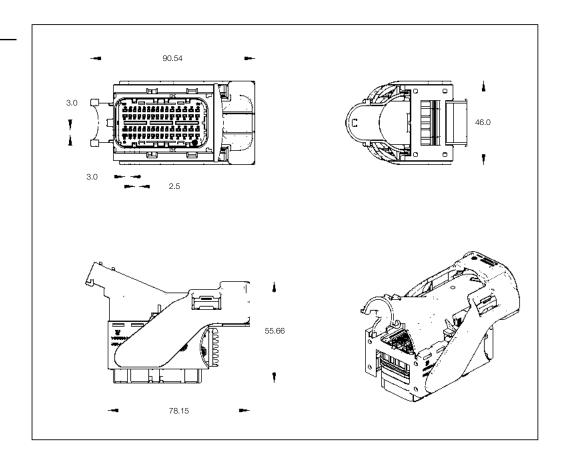
No. of Positions: 60 Position Assembly

Housing Material: PA66 GF30

Wire Size Range: 0.20-0.75 mm²

Product Specification: 108-20235

Application Specification: 114-18598



	Variana	Uavaina				Part Numbers					
No. of Pos.	Keying Options	Housing Color	Receptacle Housing	Cover	Lever	Retainer Housing	Mating Pin Housing	Mating PCI Right-Angle	3 Header Vertical		
 60	-	Black	1745010-1	284726-1	-	-	-	-	-		



Technical Features

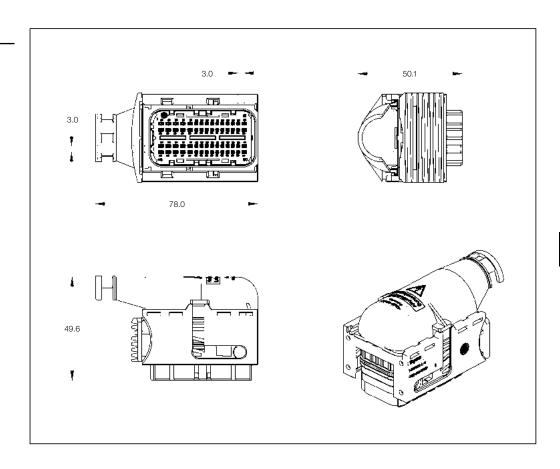
No. of Positions: 60 Position Assembly

Housing Material: PBT GF20

Wire Size Range: 0.20-0.75 mm²

Product Specification: 108-18829

Application Specification: 114-18521



No of	Keying	Ususiaa				Part Numbers	bers				
No. of Pos.	Options	Housing Color	Receptacle Housing	Cover	Lever	Retainer Housing	Mating Pin Housing	Mating PC Right-Angle	B Header Vertical		
			3-1534903-1								
60		Black	3-1534903-2								
00	_	DIACK	3-1534903-3	-	-	_	_	_	_		
			3-1534903-5								



Technical Features

No. of Positions: 64 Position Assembly

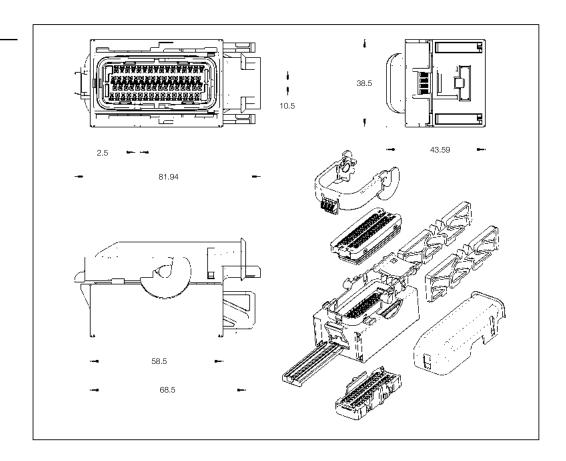
Housing Material:

PA 66 GF

Wire Size Range: 0.20-0.75 mm²

Product Specification: 108-20205

Application Specification: 411-20061



No of	Keying	Uavaina				Part Numbers			
No. of Pos.	Options	Housing Color	Receptacle Housing	Cover	Lever	Retainer Housing	Mating Pin Housing	Mating PC Right-Angle	B Header Vertical
			284272-1/-9						
			1-284272-0/-9						
64	See	See	2-284272-0/-3						
04	drawing	drawing	2-284272-7/-9	_	_	_	-	_	-
			3-284272-0/-7						
			4-284272-0						



Technical Features

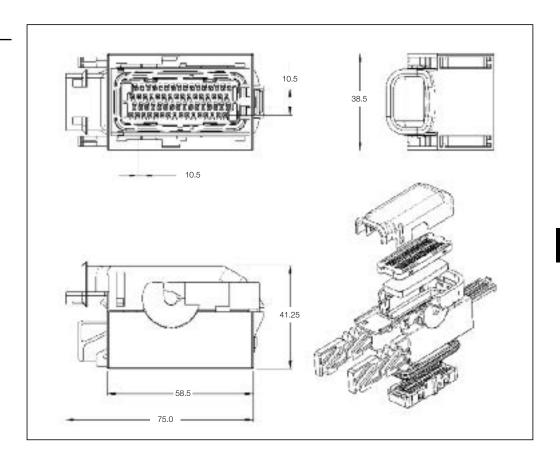
No. of Positions: 64 Position Assembly

Housing Material: PBT GF20

Wire Size Range: 0.20-0.75 mm²

Product Specification: 108-18030

Application Specification: 114-10021



No of	Vandaa	Housing				Part Nu	umbers			
No. of Pos.	Keying Options	Color	Receptacle Housing	Cover	Locking Device	Cover and Lever	Retainer Housing	Mating Pin Housing	Mating PCB Right-Angle	Header Vertical
	А	Black	368434-1	368441-1	-	-	368440-1	-	-	-
64	В	Blue	368434-2	-						
04	С	Gray	1-368434-1	-	-	-	-	-	-	-
	D	Brown	1-368434-2	-	•					



Technical Features

No. of Positions: 81 Position Assembly

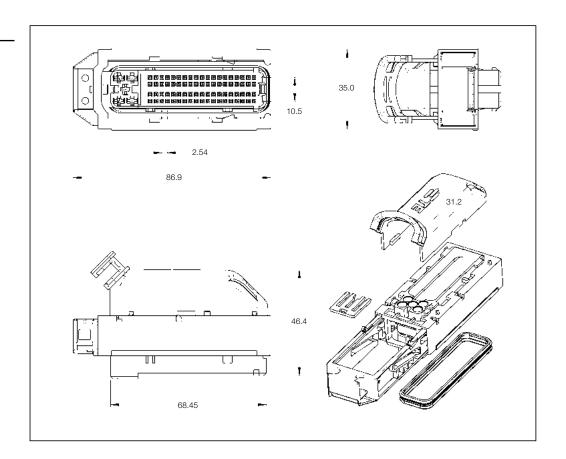
Housing Material: PBT GF20

Wire Size Range:

- 0.3-0.75 mm² MQS
- 0.5-2.5 mm² Junior Power Timer

Product Specification: 108-61036

Application Specification: 114-18021



	No. of	Vandaa	Uavaina				Part Nu	ımbers			
_	Pos.	Keying Options	Housing Color	Receptacle Housing	Cover	Locking Device	Cover and Lever	Retainer Housing	Mating Pin Housing	Mating PCB Right-Angle	Header Vertical
Ī	81	-	Black	936274-1	368333-1	-	-	-	-	-	-



Technical Features

No. of Positions:

81 Position Assembly for Junior Power Timer and MOS

Housing Material:

PBT GF20

Wire Size Range:

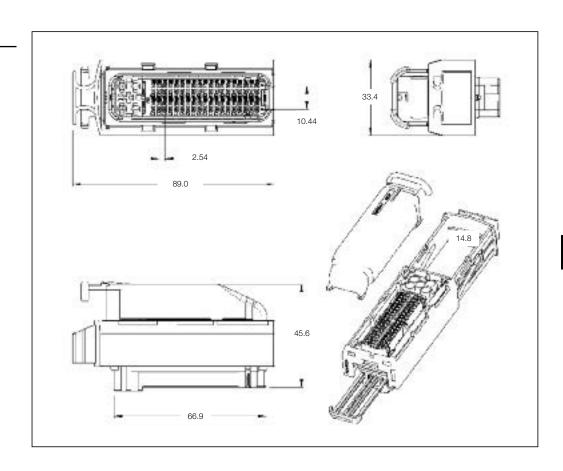
- 0.5-2.5 mm² Junior Power Timer
- 0.5-0.75 mm² MQS

${\bf Product\ Specification:}$

108-61036

${\bf Application\ Specification:}$

114-18021-1



N4	Vi					Part No	ımbers			
No. of Pos.	Keying Options	Housing Color	Receptacle Housing	Cover	Locking Device	Cover and Lever	Retainer Housing	Mating Pin Housing	Mating PCE Right-Angle	Header Vertical
		Black	368376-1	368389-1	-	-	-	-	368146-1 368146-2 368146-3	-
		Gray	368376-2	-	-	-	-			
81	-	White	368376-3	-	-	-	-	_		
		Blue	368376-4	-	-	-	-	_	-	-
		Yellow	-	-	_	-	368382-1	_		
	_	Red	-	368389-2	-	-	-	_		



Technical Features

No. of Positions: 81 Position Assembly

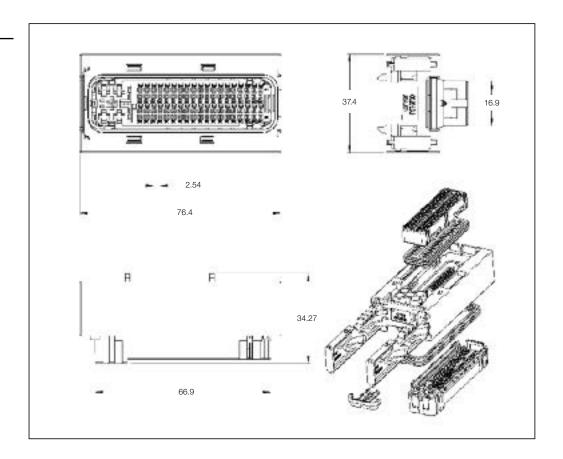
Housing Material: PA66 GF

Wire Size Range:

- 0.2-0.75 mm² MQS
- 0.5-2.5 mm² Junior Power Timer

Product Specification: 108-5793

Application Specification: 114-18021 / 18050



No of	Keying	Uavaina				Part Nu	ımbers					
No. of Pos.	Options	Housing Color	Receptacle Housing	Cover	Locking Device	Cover and Lever	Retainer Housing	Mating Pin Housing	Mating PCE Right-Angle	Header Vertical		
81	-	Black	1473244-1	-	-	1473247-1 (Type A) 1473250-1 (Type B)	368382-1	-	1241434-1	-		



Technical Features

No. of Positions:

81 Position Assembly (2 x 36 MQS; 5 JPT) Junior Power Timer and MOS

Housing Material:

PBT GF20

Wire Size Range:

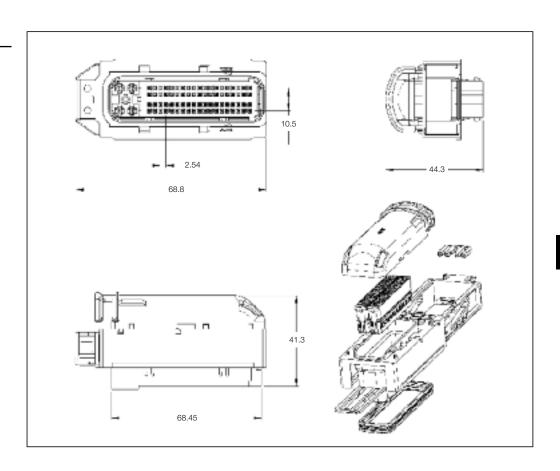
- 0.5-2.5 mm² Junior Power Timer
- 0.5-0.75 mm² MQS

 ${\bf Product\ Specification:}$

108-61036

Application Specification:

114-18021-1



N 4	Keying					Part Numbers					
No. of Pos.	Options	Housing Color	Receptacle Housing	Cover	Locking Device	Cover and Lever	Retainer Housing	Mating Pin Housing	Mating PCB Right-Angle	Header Vertical	
36		Black	368293-1 (Type A)	368291-1	_	_	368297-1				
36		DIACK	368294-1 (Type B)	300291-1	_	_	(MQS)	_	_	_	
5	-	-	368290-1	-	-	-	-	-	-	-	



Technical Features

No. of Positions: 94 Position Assembly

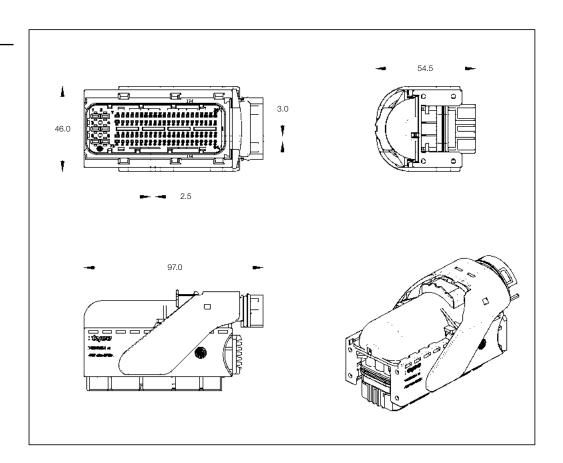
Housing Material: PA66 / PBT ASA GF

Wire Size Range:

- 0.35-0.75 mm² MQS Clean Body 0.63 mm
- 0.5–2.5 mm² AMP MCP 2.8K
- 0.75-1.5 mm² MQS Clean Body 1.5 mm

Product Specification: 108-20235

Application Specification: 411-20067



No. of	Varian	Uarraina				Part Nu	Part Numbers					
No. of Pos.	Keying Options	Housing Color	Receptacle Housing	Cover	Locking Device	Cover and Lever	Retainer Housing	Mating Pin Housing	Mating PCB Right-Angle	Header Vertical		
94		Black /	284743-1	_	_	_	_	_	_	_		
94	_	Light-Brown	284743-2 *	_	_	_	-	_	_	_		

^{*)} No C.P.A. supplied.



Technical Features

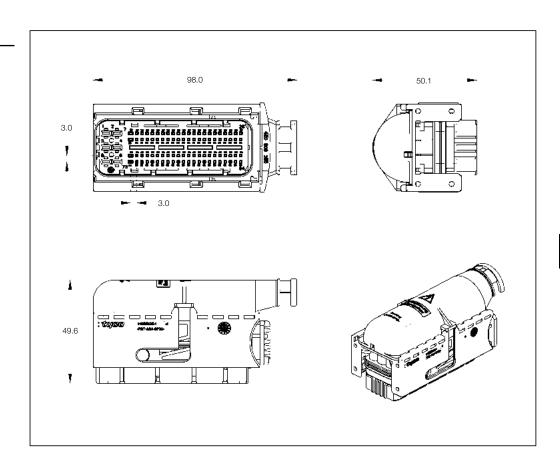
No. of Positions: 94 Position Assembly

Housing Material: PBT GF20

Wire Size Range: 0.20-0.75 mm²

Product Specification: 108-18829


Application Specification: 114-18521



No of	Keying	Uavaina				Part Numbers				
No. of Pos.	Options	Housing Color	Receptacle Housing	Cover	Lever	Retainer Housing	Mating Pin Housing	Mating PC Right-Angle	B Header Vertical	
			3-1534904-1							
			3-1534904-2							
94		Black	3-1534904-3	_	_					
94	_	DIACK	3-1534904-4	_	_	-	_	_	-	
			3-1534904-5							
			9-1534904-4							



Engineering Notes





Introduction



Application Tooling and Equipment Portfolio

- Applicators
- Crimp Machines and Equipment
- FFC-FPC Equipment
- Hand Tools
- IDC Machines
- Pin Insertion and Press-Fit Machines
- Lead Makers

- Magnet Wire Equipment
- MOST Equipment
- SOLARLOK Equipment
- Wire Preparation Equipment
- Installation, Inspection and Service as well as Training and Short Term Rental Crimp Applicators within EMEA region



Insertion Machines for Single Contacts

P 100 Pin Insertion Machine





The semi-automatic P100 machine belongs to the TE Connectivity pin insertion system line. Designed and manufactured with a focus on midvolume level production, the P100 machine provides a broad range of features at a very competitive price. With the ability to apply products from TE Connectivity and other manufacturers, the P100 machine does not limit your production to "TE Connectivity only" applications and provides flexibility to address both current and future tooling needs.

The P100 machine uses a pneumatic power unit together with product specific "quick change" tooling packs. The insertion heads can be equipped with a rotary insertion finger that can apply products at different angles without decreasing the insertion rate. The tooling packs can be exchanged within 30 minutes to meet your full range of application requirements.


CE approval is in process.

- X/Y-Table with stepper motors
- Database driven software for simple programming and automatic setup
- "Quick change" tooling packs allow easy and fast setup
- Wide range of tooling packs for TE and non-TE products available
- Easy-to-use operator interface






P 300 Fully-Automatic Machine for PCB Processing







For the automatic assembly of printed circuit boards, the basic P 300 machine is equipped with a product specific insertion head. A speciality is the rotary insertion finger which allows the products to be inserted in different angles of rotation.

A XY table, powered by servo drives, positions the printed circuit boards under the insertion head. Up to 4 motor driven insertion heads, each equipped with a terminal specific conversion kit, allow the application of up to 4 different products. Available accessories like

- Insertion Force Monitoring
- Vision System for position detection and program correction
- Flip unit to insert terminals on both sides of a PCB
- PCB transfer belts for an in-line installation
- Pin length detection
- Traceability features such as reel scan, board scan, etc.
- Motor driven insertion head for continuous wire products
- Tool changer for up to 4 Insertion heads and lower tools allows the P 300 to be adapted to the most varied manufacturing tasks.





Insertion Machines for Single Contacts


P 50 Insertion Machine

The successful product line of single pin insertion machines has been expanded with the addition of a manual operated bench machine for low volume production, repair work and sample production.

The P 50 manual bench insertion machine uses a tracer slide to position the PCB under the pneumatic insertion head. A regular PCB is used as master to position the indexing pin above the insertion hole. When activating the two hand start, the indexing pin extracts. If a hole is detected, the terminal is inserted into the board in production.

To fulfil automotive requirements, the P 50 insertion machine can be equipped with an insertion force monitoring system. In cooperation with an optional barcode scanner, the insertion forces can be stored for traceability purposes.


- Pneumatic insertion head can also be used on other machines of the product line.
- Conversion kits can be changed without too much difficulty to run different terminal types.
- Conversion kits can also be installed on motor-driven insertion heads used on P 200, P 300 and P 350 machines
- Terminal insertion is possible at different angles without the need to re-load the PCB in different orientations.



M200C Mulserter Insertion Machine

The Mulserter series of insertion machines from TE Connectivity provides the flexibility and the cost savings to meet a wide range of customer requirements in the through hole technology. Our full range of systems can help with the application of insertion from reeled components, loose components to odd shaped components.

The M200C Mulserter machine is designed to insert eyelet, round pin, gripper, etc. into PCBs automatically with insertion program made by operator. The head for tooling can be chosen from 1 to max. 4 and each head can have individual tooling depending on customer's parts.







Application Tooling for Processing Small Wire Sizes

A range of application tooling solutions is available to embrace the current trend in the automotive industry towards using wires with increasingly smaller cross sections.


Thinner stranded wires require crimp connections with smaller contacts such as the NanoMQS, MQS and other contact systems that allow stranded wires to be processed up to a minimum of 0.13 mm² cross section.


Miniaturization of the connectors place higher demand both on the processing machines and tools as well as the machine operator. The hand tool, crimp tool, and fully automatic machine manufacturers have addressed the issue of processing small wire sizes by equipping the machines with tailored components to ensure reliable and secure processing.

To process crimp contacts both hand tools and applicators with pneumatic feed or motorized contact feed can be used.

For automatic processing the quality of the crimp connection can be recorded with standard commercial crimp monitoring systems, modified to accommodate the small cross section. Available tooling and accessories for the processing of small wire sizes:

- Hand tools for crimping NanoMQS and MQS contacts
- Ocean Applicator with pneumatic or servo-motor contact feed
- Fully automatic crimping machines, equipped with special part kit to apply small wire sizes from 0.13-0.22 mm².
- Komax Zeta, with automatic housing loading, customized for small wire applications
















MQS Interconnection **Application Tooling and Equipment**


Lead Makers

Gamma 255 Fully Automatic Crimping Machine

The Gamma 255 lead maker is a flexible fully automatic crimping machine for efficient wire processing. It processes cross sections in a range from 0.0123 mm²/AWG 36 to 2.5 mm²/AWG 14. It is compatible with all commercially available applications. It also handles double-sided crimped wires as short as 20 mm. The entire cross section is processed using programmable, highly dynamic servo-drives and V stripping blades.

As part of its standard equipment, the machine has a prefeeder, splice, wire-end and knot detection, as well as two wire straightening units. A bad wire handling system with automatic post-production is also integrated in the Gamma 255 lead maker. To verify quality, you can also integrate devices for measuring crimp height and pull-out force right into the production process. The compact layout is carefully thought-out and allows you to change over from crimping to twisting, fluxing and tinning very fast.

With its vertically opening safety cover, the Gamma 255 lead maker is readily accessible from all sides. Operations and material handling are convenient and simple. The reliable TopWin software user interface adds to this high level of user convenience in over 20 different languages.




Gamma 263 Fully Automatic Crimping Machine

The combination of simplicity, functionality, efficiency and process safety, in addition to high production output on a small footprint offers an excellent price-performance ratio for this fully automatic crimping machine. Whether roller or belt drive, the application can

crimping and for one-sided seal loading. The wire transport system ensures gentle processing of varying conductors with cross-sections ranging from 0.13 mm² to 4 mm² (26-12 AWG). Proven quality monitoring systems are integrated. A second integrated encoder ensures maximum length and repetition accuracy for stripping and wire length.

The machine is designed for one and two-sided



- Small investment for high production output
- Belt or roller drive in one machine for gentle
- Well known and proven crimping press technology
- Compact and user friendly on very small floor space
- Highly ergonomic thanks to the touch screen control



Gamma 333 PC-B Flexible Wire Processing







The Gamma 333 PC-B lead maker is a flexible fully automatic crimping machine for efficient wire processing. It processes cross sections in a range from 0.13-5.0 mm² (AWG 26-AWG 10).

Short conversion times, additional applications and a user-friendly user interface with multiple-language capability. The Gamma 333 PC-B lead makers with belt-drive makes it all possible! With its third processing station and state of the art control software, you are provided high flexibility and an even more efficient way of meeting your wire processing needs.

With an additional processing station on side 1, the Gamma 333 PC-B lead maker enables you to crimp both ends of the wire, to create double crimp connections with three different contacts, to carry out one-ended seal application, tinning or inkjet marking.

In addition, process monitoring is all integrated to ensure that the wire is cut to length and stripped perfectly.

- Exact reproducible settings for processing stations
- Maintenance-free step and servo motor of top quality
- Very short conversion times thanks to integrated processing modules
- Highly comfortable and convenient to operate thanks to graphic-based
 TopWin software
- User specified language more than ten different languages to choose from
- Integrated good/bad sorting
- Can be networked with additional WPCS (Wire Processing Communication Standard) software



Alpha 355 and Alpha 355 S Fully Automatic Crimping Machines





Short setup and changeover times, integrated quality measurements, and top performance are the three main features of the Alpha 355 fully automatic crimping machines.

Alpha 355 Lead Maker

The Alpha 355 lead maker is designed for one and two-sided crimping and seal loading. It even handles double-crimp connections involving varying lengths and the same wire types without any problem. The precise dual-channel blade system allows for a large range of wire sizes without blade changes. With options like the manual wire selector and/or the quick-change system for crimping tools, materials and tools can be prepared for the next job while the machine is running.

- Short changeover times
- Reliable process monitoring
- High production output
- Setup of next job while production of current job is underway
- WPCS (Wire Processing Communication Standard)
- Q-monitoring, CFA+ (Crimp Force Analyzer), SPM (Seal Position Monitor)

Alpha 355 S Lead Maker

The Alpha 355 fully automatic crimping machine is a proven performer and now available in a model offering the flexible selection of modules. The high safety cover and the flat table design is the most striking difference between this version and the Alpha 355 lead maker. It allows processing modules not specifically designed for certain machines to be mounted. One of the two module slots on each processing side is fitted with special mounting tables to accommodate the various mounting methods. Combined with the ingenious open-ended software interface, the flexibility of the Alpha 355 S lead maker can be increased.

- Flexibility in module selection
- Reliable basic machine
- Open-ended software interface
- WPCS
- Q-monitoring, CFA+ (Crimp Force Analyzer), SPM (Seal Position Monitor)



Alpha 356 Fully Automatic Crimping Machine



The Alpha 356 fully automatic crimping machine has room for up to seven processing stations.

A wide variety of configurations are possible, in fact, almost any combination of crimping, seal loading, fluxing/tinning, twisting, fitting with insulating sleeves and end sleeves for strands as well as bulk turned contacts and customer-specific processes. In a configuration featuring three crimping presses, for example, you can crimp the three wire ends for double-crimp connections with different contacts or select different articles without a machine changeover.

With the rotating wire selector and the TopWin user software, you can complete most of the preparations for the next job while the current one is still being produced on the machine.

Crimping tools, contact rolls and other application-specific parts can be changed without tools. Thanks to the use of the modern technology, the production output – and the degree of process control – is extremely high in this machine generation.

- High flexibility with up to seven processing stations
- Both standard and customerspecific processes can be integrated
- Wide choice of different processing configurations
- High productivity thanks to the latest technology
- Integrated quality measurements
- Next job can be prepared while machine is processing current job
- Combinable in networks using WPCS (Wire Processing Communication Standard) interface







Alpha 433 H Fully Automatic Crimping Machine



The Alpha 433 lead maker is a flexible fully automatic crimping machine for efficient wire processing. Large wires no longer pose a problem. The machine is capable of processing large wires from 0.20-16 mm² / AWG 24-6 (finewire conductors). The P104 crimping press delivers the requisite force to process large terminals. Terminals can be crimped on both ends but seals can also be loaded at one end. Wire processing to the most exacting standards - great versatility without conversion. The Alpha 433 fully automatic crimping machine is based on state of the art technology and is designed for processing single conductors as well as double crimp connections.

- High flexibility with up to five processing stations
- Short conversion times
- Maximum ease of operation thanks to TopWin user software
- Networkable with WPCS interface
- Modern quality monitoring
- Belt drive for high processing speed
- Extensive range of accessories










Alpha 477 Fully Automatic Crimping Machine







The Alpha 477 fully automatic double crimping machine allows you to process two different wires simultaneously to produce your choice of double crimp or single wires. The two wire drives are fitted with highly dynamic AC-servo axes and an integrated anti-slip system. With this sophisticated handling technology, two wires can be fed in parallel and their ends cut to length and terminated in a controlled process. Wires are handled gently throughout.

With four processing stations at the lead termination and two at the trailing end, you have a large number of possible processes at your command.

- No conversion required when switching from double crimp to single wire production
- Double crimp connections can be produced side-by-side or one above the other
- Integrated head separation and batch sorting
- Active good/bad wire sorting
- An ergonomic layout assures the operator optimum accessibility and minimal walking/reaching distances
- mci 722/mci 712 module assure superb flexibility and shorter changeover times
- Integrated quality monitoring
 - CFA (Crimp Force Analyzer),
 - SPM (Seal Position Monitor) with automatic post-production of defective parts
- Accommodates up to six processing stations
- Great ease of operation thanks to TopWin software
- Networking possibilities with reliable WPCS and special software



Alpha 488 Fully Automatic Processing Machine



The high machine output of twisted wires results from the parallel processing of the two conductors and a division of overall processing into three main processes, all optimally synchronized with each other. The linear wire draw-in unit with integrated delta length analyzer (DLA) assures the gentle handling of the wires. The twisting head with AC servo-drive is the heart of the Alpha 488 lead maker. The integrated twist force analyzer (TFA) enables uniform twisting by analyse the forces during the twisting process.


Drawing on continuous stock, the Alpha 488 fully automatic twister produces twisted pairs completely cut to length and terminated. It can handle wire cross sections ranging from 2x 0.13 mm² to 2x 2.5 mm² with no trouble at all. Four stations on side 1 and two stations on side 2 open up flexible processing possibilities such as two-ended seals loading and crimping.

- Complete processing of continuous stock into twisted pairs with processed ends
- Gentle handling of base stock to ensure high-quality end products
- Also possible to process different open ends up to 125 mm in length on side 1 (as an option)
- Usable as well for two-end crimping and seal loading on two identical single wires
- High degree of flexibility and reduction of conversion times
- Integrated quality monitoring
 - DLA (Delta Length Analyzer),
 - CFA+ (Crimp Force Analyzer),
 - SPM (Seal Position Monitor), also during twisting
 - TFA (Twist Force Analyzer)
- Active good/bad sorting
- Accommodates up to six processing stations
- Great ease of operation thanks to TopWin software
- Networking possibilities with reliable WPCS (Wire Processing Communication Standard) and special software





Zeta 633 L Fully Automatic Processing Machine











Zeta 633 harness maker is a highly flexible fully automatic crimping machine used for just-in-time production. With its flexible machine concept, the Zeta 633 harness maker opens up many possibilities for handling small jobs and wire sequences.

Up to 36 conductors are available for wire feed without changeover. Wire transport can be adapted to the specific properties of each conductor. Applying the loop transfer principle, the device feeds the two wire ends of the loop individually one after the other to the appropriate processing station.

Modules can be configured as desired along the entire length of the Zeta 633 harness maker. That means total flexibility for each area of application. The Zeta 633 standard machine accommodates up to five processing stations, the Zeta 633 L Version even 8 processing station. If need be, both Zeta versions can be successively expanded and still have space for additional processing stations.

The wires can be bundled or deposited in predefined order as a chain.

- Up to 36 different conductors can be processed without changeover
- Station layout can be defined as desired
- Full integration of existing processing
- High processing quality
- TopWin software: Existing user expertise can be applied immediately.
- Excellent accessibility and safety
- Expandable
- Prepared for Zeta 651 and Zeta 655 machines
- Fully integrated quality monitoring with good/bad sorting
- Customer specified special applications possible



Harness Makers

Zeta 651 Fully Automatic Processing Machine



Together, the Zeta 633 and Zeta 651 harness makers offer a reliable and attractively priced complete solution for the single-sided loading of single and double row blocks.

The Zeta 633 fully automatic crimping machine applies the loop transfer principle to feed the two wire ends of the loop individually one after the other to the appropriate processing station. With the Zeta 651 harness maker, the contacts are mechanically centered prior to loading and optionally rotated, if needed. The use of the reliable loading head and the process monitoring systems of the Zeta 655 harness maker ensure optimum loading. The entire loading process is monitored, from insert in chamber to correct locking. Blocks are fed automatically and can be replenished while the machine is running.

Feed and deposit can be adapted to meet the respective needs of the specific customer.

The long deposit system with batch separation and integrated bad part cutter is used for producing harnesses with long conductors up to 3000 mm in length.


- Fully automatic block loading
- Full integration into TopWin software
- Integrated process monitoring with good/bad separation
- Automatic block feed
- Blocks can be replenished while machine is running.
- Economical production of harnesses undergoing single-sided loading





Harness Makers

Zeta 656 Fully Automatic Processing Machine



The Zeta 656 harness maker is a block loading robot designed to take into account the ever smaller sizes of production batches. Thanks to its machine design, the Zeta 656 harness maker allows investment costs to be amortized in parallel on different types of wire harnesses, markedly reducing the cost per lead set. The Zeta 656 harness maker allows new applications to be subsequently incorporated. With the flexible pallet carousel, the most varied types of wire harnesses can be produced just-in-time and changeover times are very short. All the operator has to do to change over to a new type of block is switch the two pallets. The loading of each and every block is monitored and controlled by a force sensor.

The Zeta 633 basic machine has a 36-wire changer and several crimping stations with automatic crimp height adjustment, allowing far more than 300 different wire/terminal variations to be processed without any changeover

at all. In combination with a machine extension, another four processing stations can be accommodated.

Moreover, wire marking systems can be connected, allowing different wires within the same harness to be marked with the operator's choice of black or colored text.

- Extremely broad variety of harnesses on one machine no application-specific parts
- New applications can be easily added later on
- Economical even for tiny production batches
- Non-contact position recognition for the terminals
- Uniform top quality processing high degree of process reliability
- Integrated quality monitoring with good/bad sorting
- Short amortization period




Applicators

Ocean Applicator Series

Crimping standards continue to rise to higher levels of quality and repeatability. Taking customer input and market demands into consideration, TE Application Tooling has created the Ocean Applicator series to meet those higher demands and to take terminal crimping to a new level.

By consolidating our applicator offering, TE can provide design consistency and tooling standardization to the market. One of the resulting benefits to customers of this consolidation is flexibility in the choice of feeding options: new and improved mechanical and pneumatic feeds along with the innovative and precise servo feed option. The Ocean Applicator series design also allows customers to perform field upgrades to system III technology. It provides an upgrade path for terminal intelligence that allows the machine to obtain set-up features as the applicator is upgraded.

- One applicator platform modular family design
- Two ram interface styles
- Three interchangeable feed options:
 - Mechanical
 - Pneumatic
 - Servo

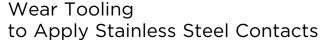




Applicator Wear Parts

Applicator Wear Parts Stocking Programme

To ensure the support of our installed Applicator base, we have established a stocking programme for wear parts. Subsequently, all crimpers and anvils for your applicator are normally available ex stock, ensuring the shortest possible lead times.



The application of nickel plated stainless steel terminals has always been a problem with regard to the uptime of the crimp tooling. We have developed crimpers and anvils, using special base materials and surface treatments in the crimp area. These have enabled us to significantly increased the tool life and thus reduce the applied cost of these products.

If you are experiencing specific wear problems in your production, please contact your TE Connectivity Service representative.



Applicators

Applicator for Large Wire Sizes

For processing of large contacts, eg for battery terminals, we offer heavy and solidly built tools, which are extremely precise in repetitive work for end-feed and side-feed contacts with large cross sections.



A pneumatically driven feed which is efficient and precisely adjustable, as well as a specially robust crimping unit, produce reliable connections which are extremely stable over the long term.




Smart Applicator

Now it is possible to have smart applicators in any of the feed styles of the Ocean Applicator series. The system III applicator data is now extended to an entire smart applicator strategy. It allows the operator to conveniently view all the data about the applicator. The data contains serial numbers, part numbers, wearable tooling part numbers (and tooling cycle counters), strip length, instruction sheet numbers and more. This data includes the terminals, with acceptable crimp heights, that can be terminated with the applicator. With this information conveniently available to the operator, programming and verifying the crimp application has never been easier. Setup will be less time consuming and more accurate.

This system also extends the availability of the high-precision servo feeder technology recently developed by TE Application Tooling.

- Smart applicator data module stores complete information about the applicator
- Feeder automatically reads terminal information from the applicator data chip



TE Application Tooling has teamed up with Komax Wire to provide a fully integrated smart applicator system into a wire-processing machine. This smart applicator solution is a must for any demanding harness manufacturer. Your wireprocessing machine is now able to verify that the applicator installed in the machine is capable of terminating the programmed terminal and that the crimp height specification is correct. This integration allows the operator to view all

strip length and list terminals that can be used. When a smart applicator is attached to the machine, the operator can select the terminal from a list while programming the article. This makes setup less time consuming and more accurate. With other information provided by the applicator programming parts and verifying application is easy.

- Verification of the installed applicator
- View applicator data
- Less time consuming and more accurate setup





AMP 3/K-40 und AMP 5/K-40

The AMP 3/K-40 and AMP 5/K-40 terminators use a DC motor with gearbox drive. The result is a small-foot-print design that is fast and quiet.

Cycle time is less than 0.4 seconds with an operation sound level of 76 dB(A) with AMP 3/K-40 or 80 dB(A) with AMP 5/K-40 terminator.

Standard features such as tool-less precision crimp height adjust, CQM capability, batch counter and a work light are integral parts of serial equipment. By offering options the AMP 3/K-40 and AMP 5/K-40 terminators can be tailored to the specific application requirements without inflating the price for unwanted features.

With a crimp force capacity of 1.361 kg [3,000 lb], the AMP 3/K-40 is capable of crimping 0.03-2.5 mm² [32-14 AWG] wire size.

The AMP 5/K-40 and it's 2.268 kg [5,000 lb] crimp force is capable of crimping 0.03-6.0 mm² [32-10 AWG] wire size.

Tooling for processing larger wire sizes is available upon request.

Both the AMP 3/K-40 and AMP 5/K-40 terminators are CE approved.



Features

- Tool-less removal of applicators and guards for quick and simple maintenance and product change over
- Universal electrical input
- Quiet and fast operation
- Customer Manual 409-10204



AMP 5/K-40 Splice Terminator

Applying thru-splices is fast and efficient when you have access to both sides of the applicator for placing and holding the wires.

The AMP 5/K-40 splice terminator with a standard splice applicator provides front and rear access to maximize production efficiency. And it has full guarding for operator safety.

The splice terminator is offered in two versions, with and without crimp quality monitoring. Equipped with optional CQM II, force and position can be measured during every crimp cycle, providing real-time monitoring of crimp height, the fundamental crimp characteristic. The CQM II also monitors the shape of the work curve for every termination. Variations in the work curve may indicate improper wire placement, incorrect wire size, insulation in the wire barrel, tooling wear, etc. CQM II details and part numbers are shown on the other side of this sheet. Like other AMP 5/K-40 terminators, the splice version includes fine crimp height adjustment, full guarding with interlocks, and capabilities for jog operation. Splice terminators do not accept heavy-duty mini (HDM), heavy duty industrial (HDI) and Ocean applicators.



Features

- Open access behind crimper maximizes production efficiency
- All the features of the proven AMP 5/K-40 terminating machine
- Magnet-wire splice capability
- Crimp Quality Monitor II (CQM II) option

- Precision manual crimpheight adjustment
- Low maintenance
- Standard 15/8 [41.3] stroke
- Manufactured under an ISO 9001 Certified Quality System
- Universal electric input 100/240 VAC, 50/60 Hz
- Customer Manual 409-10204

Crimp Quality Monitor II (CQM II)

When used on TE terminators the CQM II provides a complete crimp detection analysis. It checks every crimp as it is produced, measuring crimp height of each termination and evaluating the quality of each crimp. If a crimp has questionable characteristics, visual and audible alarms alert the operator. The CQM II includes data ports for printing and networking.

CQM II offers five different crimp analysis methods.

- Crimp height
- Work index
- Peak force
- FFT (Fast Fourier Transform)
- Point-to-point

Features

- Good measurement to check compliance with crimp design
- Real time measurement during crimp cycle
- Inspects 100% of terminations
- Crimp height measurement accuracy: +/-0.012 mm
- Data can be saved to a USB flash drive
- 5 unique analysis methods capable of detecting most crimp faults.







SC15 QC Stripper Crimper

With the SC 15 QC, you can strip and crimp solid and stranded wire with or without insulation as needed in one machine cycle each. The machine processes side-feed contacts with 1 or 2 carrier strips up to a max. 0.5 mm material thickness.

The machine cycle is cam and pneumatic controlled. With the cam control system, a high level of crimping force and repetitive accuracy can be attained. The pneumatic control allows for product-independent, individual settings of the remaining machine functions.

The tool holder of the machine was conceived for a three-piece interchangeable tool. When a non-specified crimp connection is recognised by the crimping force monitoring system, the cable clamping device remains closed. It will only open if the reset button on the crimp quality monitor is pressed. The starting requirements and the complete cycle sequence can be monitored with the LED display on the front of the machine.

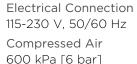
When the guard door is opened in automatic mode, the electrical and pneumatic energy supply is interrupted by means of the emergency-off function. The design of the machine is service-friendly. There are interfaces for the parameter remote diagnosis.





Features

- Automatic bare wire detection during crimping to deactivate stripping and suction and to switch the CQM at this level.
- Crimp force monitoring with statistic analysis (optional).
- Individual parameter setting via software.
- Testing and setting the various functions in setup creep speed.
- Wire sizes range from 0.09 to 4.00 mm
- Insulation diameter: 0.5 to 3.6 mm
- Stripping length: 12 mm and less, depending on the number of wires
- Wire insertion depth: 10 mm
- Flexible work light
- Excellent work area visibility
- Low operational noise



Repeatability

Crimp height: 0,01 mm [0.0004 in.] Stripping length: 0,1 mm [0.004 in.]

Dimensions (H x W x D)

460 x 480 x 625 mm [18.1 x 18.9 x 24.6 in.]


Noise Level <70 dB(A)

Weight

55 kg [121.3 lb.] (without reel)



BT 752 Stripping, Sealing and Crimping Machine




BT 712 Bench Top Crimping Machine

This all-purpose press accommodates the use of all common commercial crimping tools.

The software (in 12 languages) can be operated from a small touch screen interface (TCI). The bench top press is also a service tool with a data memory for storing up to 500 articles, for making backups and for uploading updates. The crimp force analyzer that comes with the press detects good and bad wires reliably and gives a detailed description of errors.

Proven and useful options such as short projecting cable, bad contact cutter (BCC), fine adjustment and a contact strip chopper can all be integrated in the press to boost efficiency and process quality even more.





Crimping Machines and Accessories

BT 722 Crimping Machine

The BT 722 crimping machine is used for the manual crimping of contacts. The BT 722 is operated from a touch screen. The new TopTouch user interface allows jobs to be set-up quickly and easily. Even during production set-up, the machine operator is prompted to conduct quality measurements. Following the input of the calculated values in the user interface, the crimp height is automatically corrected. This prevents errors arising from the manual setting of the crimp height.



Short setup and cycle times

- Active quality control
- Simple operation with TopTouch
- Integrated crimp force analysis
- Integrated handling of bad terminals

Gauge for Presses

In order to help you to ensure that our applicators are placed correctly in the presses we offer you this press gauge.

It is possible to have a mis-alignment between the center of the applicator and the terminator due to the way they mount in the terminator. If this happens, a side load is applied to the applicator which can lead to pre-mature wear and/or quality problems with the crimped terminals.

The use of the gauge is simple: You install the press gauge into the press like an applicator. Then you unlock the gauge head, on which is mounted a gauge ring. A spring in the gauge is now pressing the gauge head upwards. The gauge ring should now fit easily into the press head. If this is not the case the applicator ram would not be in a centred position and the mounting plate of the press has to be adjusted. The special design of the press gauge base plate allows free access to the press mounting plate fixing screws.



This can be set-up without any mechanical

adjustment. Thanks to the functions zero cut and pull back, as well as the pre-programmable cutting depth, the perfect stripping is ensured.



Crimpmatic 970/971 Crimp Machines for Reeled or Loose Piece Terminals

Both machine versions permit the cost effective manufacturing of crimp connections with a high production efficiency. The Crimpmatic 970 machines are cabable of processing wires of up to approx. 16 mm² (AWG 5), depending on the terminal stock thickness.

- Compact, space-saving design
- Compatible with MQC applicators
- Step mode during set-up


The Crimpmatic 971 machine is capable of processing wires of up to approx. 50 mm² (AWG 0), depending on the terminal stock thickness. The machines can be equipped with a quick change device for power crimp tools. MQC applicators with a lower dead center of 135.78 mm can be mounted by means of an adapter plate. These machines can be utilized as manual work stations and can be integrated into fully-automatic processing lines. The terminator as shown is a manual work station Crimpmatic 971. The unit can be supplied with or without crimp process monitoring, or it maybe retrofitted later.

Options are available upon request

- Crimp force monitoring
- Paper spooler
- Adapter plate for MQC applicator

Applicators

- Especially designed for larger wire sizes
- Pneumatic feed
- Can be used with both crimp presses Crimpmatic 970 and Crimpmatic 971











AT-SC Pneumatic Safety Crimping Machine for Loose Piece Terminals

Maximum ease of use with optimum safety was the challenge when developing this pneumatic crimping machine for loose contacts.

This pneumatic crimping machine features a newly developed safety mechanism, and is designed to crimp connections up to 50.0 mm2 depending on the terminal design. By means of a fitted safety valve, crimping is not released where the size of the opening between the impact surfaces of the dies exceeds 5.9 mm. Consequently, there is no need to specify any safety covers to protect the operator.

- Parallel closing mechanism
- Variable closing speed
- Electronic piece counter
- Safety system



AT-55 Pneumatic Crimping Machine for Loose Piece Terminals

This pneumatic crimping machine was designed for crimping insulated and non-insulated terminals from 0.14 mm2 to 120.0 mm2 depending on the terminal.

With the additional of an optional cutting unit, the AT-55 crimping machine is able to cut ribbon cable up to a width of 30.0 mm as well as copper conductors up to max. \varnothing 28.0 mm.

This series is equipped with a battery cycle counter. Safety guards allow crimp terminals up to a diameter of 25.0 mm.

Larger terminals can be applied upon request.





AT-66 Hydraulic Crimping Machine for Loose Piece Terminals

The AT-66 hydraulic crimping machine features an extremely compact design resulting in low space requirement. The hydraulic power is provided by a separate hydraulic unit with main switch, power distribution and pump. The machine offers possibilities for various applications with a crimp force of 150 kN and an open operating space of 100.0 mm in height.

A key operated switch protects the basic and operation data. It permits adapting and safeguarding the particular procedure for the application. The fitted memory module allows 250 different programs to be stored.

- Programmable
- Key operated switch protected user interface
- Fast changeover times
- Compact design
- Short cycle time









Wire Preparation Equipment

AT-ST Wire Stripping and Twisting Machine



The AT-ST machine strips and twists wires with sizes from $0.03~\text{mm}^2$ up to $6~\text{mm}^2$ / AWG 32-10. The adjustable turret head with 8 guide tubes for different wire sizes centralizes positioning of wires. Special ground blades cut and strip special insulations

The machine can be set either clockwise or anticlockwise dependent on wire drilling direction.

- Adjustable turret head
- Cutting/Stripping blades for special insulation
- Stripping and twisting process

AT-FE 0400 Strip Box

The strip box is an electric driven machine to strip standard PVC (polyvinylchlorid) wires up to an outside diameter of 4.2 mm. Except of power supply no further equipment required. Due to the low weight the AT-FE 0400 machine can be placed on nearly every workplace.

- Electrically driven
- Simple adjustment
- Easy handling
- Stepping switch for manual operation
- Small space required
- Practically maintenance-free
- Clear cut through insulation by special shape of cutting blades / 4 cutting blades
- Continues adjustment of wire size and stripping length

Kappa Cut and Strip Family

The Kappa family strippers are ideal for cutting individual and special wires to length and stripping them. They can strip in sections, allowing them to strip even extremely long length in perfect quality. The machines cover an extraordinarily broad range of cross sections.

Kappa 310, 320, 321, 330 and 350 strippers support a variety of processing options such as wire marking with hot-stamp or ink jet markers. Hot stamp marking can even be done on the Kappa 310 stripper, the entry-level model.

New Kappa Generation:

- Dynamic, flexible cutting and stripping unit
- New intelligent sensors
- New electronic and software
- Optional TopWin[™] connection







Cross Section Laboratories

Micrograph Laboratories for IDC and Crimp Contact Systems

The micrograph laboratory is designed for TE Connectivity terminal systems but is not restricted to them. With a modified sample holder, cross sections of competitors products are also possible.

The flexibility of the laboratory allows cross sections of a variety of terminals.


Better than conventional processes the new cutting method makes potting

and long drying times a thing of the past. So processing time can be reduced dramatically.

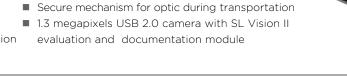
For special requirements an optional impregnation module is available. With it the cutting area can be lightly fixed.

If you need more detailed information please contact your local TE Application Tooling representative.

The relevant contact can be found on the website below.



- Quick process flow of 5 to 10 minutes
- Sample range: 0.22 mm² up to 100 mm², depending on sample holder
- No cross section potting
- Evaluation according to DIN and different electrical and physical parameters
- PC specific software for micrograph evaluation
- Compact, easy to operate
- Sample range: 0.22 mm² up to 6 mm²
- Optional electrolyte etching module
- Easy fixation station for sample holder




Automatic Micrograph Laboratory for Crimp Terminal Systems

The automatic micrograph laboratory allows continuous preparation and analysis of micrographs.

It is the ideal solution for production lines especially in the automotive wire harness industry, thanks to small footprint, low weight (app. 35 kg) and short cycle time for micrograph production time down to 1 minute per sample.

Cutting and grinding are done fully automatically. Therefore the automatic micrograph laboratory provides excellent repeatability.

- Compact automatic micrograph laboratory for production of micrographs within shortest time.
- Automatic sample transport system conveying the mobile sample holder through the stations for sample cutting and grinding
- Accurate alignment of the sample with the sample holder by laser
- Sample range: 0.08 mm² up to 6 mm²
- Integrated etching system
- Integrated optical evaluation system for micrograph analysis






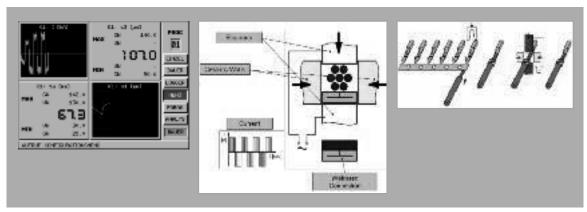
Resistance Welding Equipment

Resistance Welding Module

TE Application Tooling offers semi- and fully-automatic modules for resistance compact welding of terminals. This resistance welding process allows us to achieve minimum transitional resistance between conductor and contact, higher current capacity and long-term stability of the wire termination.

In this process, the bundle of strands in the conductor is condensed into a block by side-mounted ceramic plates. After this the strand bundle is welded to the contact by the introduction of a powerful current via an electrode. Typical features of the resistance welding unit offered by TE Application Tooling are a very short cycle time, a long electrode life time, a fully-automatical parameter setting process and the recording of all process relevant data.







MOST Equipment


MOST™ Sets



The MOST Sets are simple and inexpenisve solutions for repair work in the workshop. To meet your requirements we offer several different versions of sets.

The basic version is equipped with two hand tools. One for stripping and cutting of POF (Plastic Optical Fibres), another one for crimping of POF and an additional spare cutting unit.

A further version contains such items as a 20 meters POF, some male and female contacts and one position inline couplings. Other accessories are available in different equipment versions.







SDE Equipment

SDE Standard Die Envelope

SDE is a flexible approach to crimp tooling that allows the use of the same dies with tooling across a range of application platforms. A large selection of die options are already available for crimping a broad range of terminals and wire sizes. Many die sets have multiple cavities for crimping more than one wire or terminal size and we can provide custom designs where volumes permit.





SDE Crimp Tools

SDE dies are interchangeable in tools from portable hand tools (manually or battery-powered) to pneumatic hand tools and electric bench terminators. It's a family of tools that you can take from bench to production or into the field, without the need for different dies to fit each kind of tool.

You can rely on SDE to provide for your long term needs because of our commitment to continued development of dies and the tool range.







Hand Tools and Hand Tool Kits

Hand Tool Kits

TE Connectivity provides standard kits that contain the necessary equipment to carry out specific tasks to the high professional standards. We can also provide custom kits for volume requirements containing only tools, or a combination of tools and terminals tailored to your specific requirements. Please visit our tooling website to view our online hand tool catalogue for standard kits, or find your local contact to discuss custom kits.





Insertion and Extraction Tools

Insertion and extraction tools are used for inserting discrete terminals into connector housings or removing them, without causing damage to either the terminals or housings. Our new standard design features a comfortable handle and snap-in/out protective cover that allows users to stow the business end of the tool to help protect from inadvertent personal injury when the tools are not in use.



Many different design types currently exist for our vast terminal product range, which we continue to convert. If you would like the tool you use converted to the new design, want a custom kit or tools in this design for other manufacturers products – contact us, and where volumes permit we will be pleased to provide you with a quotation for your requirement.






FFC-FPC Equipment


Flexible Flat Cable (FFC) Termination Machine

The termination machine is an electrical driven semi-automatic assembly machine that uses different applicators to terminate reel-feed FFC contacts to manually supplied FFC cables.

The machine terminates a predefinded number of contacts to the supplied cable end. Individual wire positions can be skipped during the assembly sequence.



- Alignment of the cable is effected in the machine
- Number of pins can be programmed
- Pitches between 1.27 mm and 5.08 mm can be programmed
- Individual wire positions can be skipped
- Operator friendly interface via touch screen
- Interchangeable applicators available for different products
- Quick change of the applicator



FFC Applicator

The FFC applicator was desinged for the FFC termination machine.


The adjustment of the crimp hight is similar to other

TE Application Tooling crimp applicators.

All wear parts are easy to change.

Different types are available for following terminals:

- FFC MQS and MQS+ terminals
- FFC Junior Timer terminals
- FFC AMPMODU .100 terminals
- FFC AMPMODU .050 terminals
- FFC Card Edge
- ACTION PIN contacts
- FFC soldering contacts





Hand Tool for FFC Connections

This tool allows crimp connections to be made between foil and FFC terminals. Flexibility is built in, through the hand tools variable

settings. The settings have to correspond to the specification. The crimp height is adjustable according to the foil thickness.

The hand tool was designed for FFC loose piece terminals with multi-crimp barrel.

- FFC foils with 2.54 mm pitch
- Max. width of the foil 88 mm
- Manual foil feed by hand wheel
- Table clamp for ergonomic handling





FFC-FPC Equipment

FFC/FPC Machine

The FFC/FPC bench machine creates electrical connections between TE Connectivity FFC terminals and flexible flat cables. Thanks to its adaptable circuit fixture the machine is simple and easy to load.

Prior to initializing a crimp cycle, the vision system establishes the precise location of the first conductor track. A positional correction is effected as appropriate.

The equipment combines the functions of terminal feed, cutting the product off the carrier strip, crimping and chopping of the carrier strip. An integrated crimp force monitor ensures high quality crimp connections. An optional faulty crimp cut off device prevents the further use of defect circuits.





Flexible Flat Cable (FFC) Termination Machine

Pneumatic machine for the semi-automatic termination of AMP splices with sensor foil on one side and flexible leads or diodes on the other.

After inserting the sensor foil, diode and the stripped wires, 4 terminals are supplied for each separate function. The upper and lower tooling is brought together with the manual lever.

The power stroke which produces the complete assembly is initiated by means of a 2-handed operation. An automatic back stroke control causes the ram to reverse after Bottom Dead Centre has been reached. After opening the upper and lower tooling with the manual lever, the finished assemblies can be removed.

Conversion kits allow different configurations of foils, diodes and wires to be accommodated.

The maximum pressure of 25 kN at 500 kPa is achieved by means of a 5-fold tandem cylinder with a diameter of 125 mm.

Compatible TE Connectivity Terminals

FFC/F-Crimp Splice



Equipment for Heat Shrink Products

TE heat and shrink application equipment is designed and engineered specifically for the installation of TE Raychem heat-shrinkable products.

It provides the optimal heating temperatures, performance, and control features for maximum production efficiency. It is designed for general industry use or developed specifically in close collaboration with customers, using standard heater components.

Raychem AD-3050 Seal Test Equipment

The AD-3050 seal test equipment is a manually operated pneumatic device, intended for use as a convenient 'inprocess' sampling technique for checking sealed splices. Different combinations of in-line or stub splices can be pressure tested in any of the combination of fixtures (8 in total).

There is also a facility to allow leak testing of various connectors. The tool is also intended for use as a quick and easy sampling technique for the preliminary selection of installation conditions where Raychem products are used for protection of the splice.

TE Connectivity has seen good correlation between results obtained with the AD-3050 seal test and those obtained through water immersion testing.

However testing in accordance with the OEM (Original Equipment Manufacturer) specification is the only way of confirming that the OEM specification is being met. The splice products are located in clamps which deliver the test pressure.

The product is immersed in water and pressure is delivered down the wire(s) to the sealed area. The test result is determined visually by looking for bubbles in the area of the sealing products.




Raychem RBK-ILS Processor Mark II

The RBK-ILS processor MarkII is a semi-automatic unit designed specifically to install splice sealing products onto ultrasonically welded or crimped splice joints used in auto-motive harnesses.

The tool can operate in several modes:

- Stand-alone operator sets time and temperature.
- Sequenced preset times and temperatures can be sequenced automatically (and can also be randomly selected from sequence stored.)
- Automatic communication with upstream ultrasonic welder can allow time and temperature to be automatically set without operator intervention.



In this way the operator is able to efficiently load both machines and so minimise 'dead time'. Installing Raychem splice sealing products immediately after welding gives reduced installation time and earliest possible mechanical protection for the welded joint. The operator positions the splice sealing product centrally over the splice joint and then locates the assembly into the gripper mechanism.

Pushing the two start buttons initiates the machine cycle thus bringing the heating chamber into place over the joint area. The heating chamber remains in place for the set period and then returns to the rest position. The wire assembly is automatically ejected, with the splice sealing product installed and the joint area sealed, insulated and strain relieved. The machine can install sealing product on in-line or stub-type splices.



Catalog 1307999-3 Revised 10-2012

Application Tooling Field Service Organization

TE Connectivity provides global field service support on our application tooling. Field specialists are located across every continent to provide timely response to customer needs. In addition to installation, warranty and repair service, TE Connectivity field specialists can help you with equipment choices, training of maintenance and operation personnel, troubleshooting assistance and spare parts. Service contracts to cover all your

application equipment needs are also available. We have implemented a service management tool that provides standardization of reporting that gives us the ability to continuously improve our global service organization. Throughout the year we educate our field service engineers on the latest industry technologies and equipment. See for yourselves the advantages of our professional consultation and individual services. Our qualified service teams are ready to assist you.

Service Offerings:

Standard Service

Includes troubleshooting problems, making repairs, and/or installing parts.

Equipment Installations

Providing installation, set-up and training of application equipment at the time of delivery.

Training

Providing customers with practical training programs addressing machine operation, set-up, maintenance, inspection, and connector application. Training programs can be scheduled at the customer's site or a TE Connectivity training center. A training certificate will be issued upon the completion of each formal training course.

We are proud to be able to offer a comprehensive range of customer training programs. The following are some of the standard training programs we offer:

- The Fundamentals of Crimp Technology, 4901
- The Proper Handling of Crimping Applicators, 4902
- Crimping Training Program, 4903 (combination of 4901 and 4902)
- The Proper Handling of Crimping Hand Tools, 4904
- FFC Crimp Technology, 4906
- Fundamentals of Crimping Technology for Machine Operators, 4907
- Magnet Wire Connection Technology, 4910
- Advanced Seminar on Crimping Quality, 4911
- Advanced Seminar on Crimp Force Monitoring, 4912
- Advanced Cross Sectioning Photos, 4913
- Pin Insertion and Press-Fit Technology, 4914
- Insulation Displacement Technology, 4930

Service Contracts

Preventive Maintenance and/or Inspection Calibration

Provides service for periodic visits to perform preventive maintenance and/or inspection calibration service on hand tools, applicators, bench and automatic equipment.

Comprehensive Service

Provides for a specified number of field specialist visits. A visit can be used for services such as standard service, installation, set-up and training for all application equipment, preventive maintenance and/or inspection calibration, spare parts management, equipment process evaluation and technical assistance on application tooling and/or product related problems or concerns.

"A customized service / training contract ensures equipment optimization"

Short Term Rental of Crimping Applicators

Applicators are being increasingly required at short notice for a limited period. This may include preproduction runs, prototype series, and the subsequent production of single part requirement or simply small series production. It is often uneconomical to purchase a crimp tool or to rent it on a long-term basis, when it is only required for a few weeks in the year. Our short-term rental service has applicators readily available for you, which you can return when complete with your rental period.

Your local TE Connectivity representative will gladly inform you about the availability of an appropriate applicator for your specific need.







Europe, Middle East, Africa and India

Austria

Phone: +43-1-90-560-0 gatd.at@te.com

Belarus - Russia - Ukraine Phone: +7-910-452-3571 gatd.ru@te.com

gatd.nl@te.com

Belgium - Netherlands - Luxemburg Phone: +31-73-6246246

Bulgaria - Hungary - Latvia Lithuania - Poland - Romania

Phone: +48-601-522-935 gatd.pl@te.com Czech - Slovakia

Phone: +420-541-162-150

gatd.cz@te.com Denmark - Norway - Sweden

Phone: +46-8-50-72-50-00 gatd.se@te.com

Egypt - Ireland - United Kingdom Phone: +44-1237-42-8657 gatd.gb@te.com

Phone: +46-8-50-72-50-00 gatd.se@te.com

France - Morocco - Tunisia Phone: +33-1-34-20-87-70 gatd.fr@te.com

Germany - Slovenia Phone: +49-6251-133-1376 gatd.de@te.com

India - Middle East Phone: +91-981-002-7244 gatd.in@te.com

Italy - Greece Phone: +39-011-401-2272 gatd.it@te.com

Spain - Portugal Phone: +34-93-291-03-96 gatd.sp@te.com

Switzerland Phone: +41-71-447-02-84 gatd.ch@te.com

Phone: +90-212-339-92-18 e.davasli@te.com

Product Information Center France Phone: +33-134208943 Fax: +33-134208623

pic.france@te.com

Product Information Center Germany Phone: +49-6251-133-1999

Fax. +49-6251-133-1998 germany-pic@te.com

Product Information Center Netherlands

Phone: +31-736246999 Fax: +31-736246931 picbenelux@te.com

Product Information Center Poland

Phone: +48-224576704 Fax: +48-224576720 jmatasz@te.com

Product Information Center Spain

Phone: +34-932910330 Fax: +34-932017879 pic.spain@te.com







Asia / Pacific

China

Beijing

Phone +86-10-65693488 Fax +86-10-65693208

Changchun

Phone +86-431-88964709 Fax +86-431-88961143

Hongkong

Phone +852-27351628 Fax +852-27350243

Shanghai

Phone +86-21-24071588 Fax +86-21-24071599

Shenzhen

Phone +86-755-25154700 Fax +86-755-25980416

Taibei

Phone +886-2-87682788 Fax +886-2-87681866

Wuhan

Phone +86-27-85778391 Fax +86-27-85778390

Others

Australia

Phone +61-2-95542612 Fax +61-2-9554-3859

Japan

Phone +81-44-900-5027 Fax +81-44-900-5037

Korea

Phone +82-2-3415-4636 Fax +82-2-3486-6873

Malaysia

Phone +60-3-7906-7688 Fax +60-3-7805-3066

Singapore

Phone +65-64164567 Fax +65-6482-1012

Thailand

Phone +66-2-834-6271 Fax +66-2-955-0515



Part Number						
0-0058589-1 1-19 0-0185308-3 3-5 0-0185890-1 5-7 0-0058590-1 1-18 0-0185308-4 3-5 0-018590-1 5-14 0-0058591-1 1-18 0-0185309-1 3-5 0-0185904-1 5-6 0-0058591-1 1-19 0-0185311-1 3-33 0-0185904-1 5-7 0-0058593-1 1-21 0-0185311-1 3-44 0-0185904-1 5-16 0-0058594-1 1-21 0-0185311-1 3-45 0-0185904-2 5-16 0-0058595-1 1-22 0-0185311-1 3-46 0-0185904-3 5-16 0-0058596-1 1-22 0-0185311-1 3-47 0-0284126-1 5-37 0-0058596-1 1-22 0-0185311-1 3-49 0-0284126-2 5-36 0-0058596-1 1-22 0-0185311-1 3-49 0-0284126-2 5-36 0-0085188-1 5-20 0-0185341-1 4-4 0-0284134-1 4-3 0-0085188-1 5-20 0-0185343-1 4-4 0-0284134-1 4-3	Part Number	Page	Part Number	Page	Part Number	Page
0-0058590-1 1-18 0-0185308-4 3-5 0-0185890-1 5-14 0-0058591-1 1-19 0-0185309-1 3-5 0-018590-2 5-14 0-0058591-1 1-19 0-0185309-1 3-5 0-018590-2 5-14 0-0058591-1 1-19 0-0185311-1 3-33 0-0185904-1 5-76 0-0058594-1 1-22 0-0185311-1 3-45 0-0185904-2 5-16 0-0058594-1 1-22 0-0185311-1 3-46 0-0185904-2 5-16 0-0058595-1 1-21 0-0185311-1 3-47 0-0284126-1 5-36 0-0058596-1 1-22 0-0185311-1 3-49 0-0284126-2 5-36 0-0058596-1 1-22 0-0185341-1 4-4 0-0284134-1 4-39 0-0085188-1 5-20 0-0185341-1 4-4 0-0284134-1 4-39 0-0085188-1 5-20 0-018534-1 5-6 0-0284134-5 5-34 0-0144930-1 5-6 0-0185454-1 5-6 0-0284134-1 5-7	0-0058589-1	1-18	0-0185308-2	3-5	0-0185890-1	5-6
0-0058590-1 1-19 0-0185309-1 3-5 0-0185890-2 5-14 0-0058591-1 1-18 0-0185309-1 3-12 0-0185904-1 5-6 0-0058591-1 1-19 0-0185311-1 3-33 0-0185904-1 5-7 0-0058594-1 1-21 0-0185311-1 3-44 0-0185904-2 5-16 0-0058594-1 1-21 0-0185311-1 3-45 0-0185904-2 5-16 0-0058595-1 1-21 0-0185311-1 3-46 0-0185904-3 5-16 0-0058596-1 1-21 0-0185311-1 3-48 0-0284126-1 5-37 0-0058596-1 1-21 0-0185311-1 3-49 0-0284126-2 5-36 0-0058596-1 1-22 0-0185311-1 3-49 0-0284126-2 5-36 0-0085188-1 5-20 0-0185341-2 4-4 0-0284134-1 4-39 0-0085188-1 5-20 0-0185343-1 4-4 0-0284134-1 4-30 0-0144930-1 5-6 0-0185454-1 5-6 0-0284134-1 5-6 <td>0-0058589-1</td> <td>1-19</td> <td>0-0185308-3</td> <td>3-5</td> <td>0-0185890-1</td> <td>5-7</td>	0-0058589-1	1-19	0-0185308-3	3-5	0-0185890-1	5-7
0-0058591-1 1-18 0-0185309-1 3-12 0-0185904-1 5-6 0-0058593-1 1-29 0-0185311-1 3-33 0-0185904-1 5-7 0-0058593-1 1-22 0-0185311-1 3-44 0-0185904-2 5-16 0-0058594-1 1-21 0-0185311-1 3-45 0-0185904-3 5-16 0-0058595-1 1-22 0-0185311-1 3-47 0-0284126-1 5-36 0-0058596-1 1-21 0-0185311-1 3-48 0-0284126-2 5-36 0-0058596-1 1-22 0-0185311-1 3-49 0-0284126-2 5-36 0-0058596-1 1-22 0-0185341-1 4-4 0-0284136-2 5-36 0-0085188-1 5-20 0-0185341-1 4-4 0-0284134-1 4-4 0-0085188-1 5-20 0-0185343-2 4-4 0-0284134-1 5-6 0-0144930-1 5-7 0-0185454-1 5-6 0-0284136-1 5-7 0-0144934-1 5-6 0-0185545-1 5-7 0-0284137-1 5-36	0-0058590-1	1-18	0-0185308-4	3-5	0-0185890-1	5-14
0-0058591-1 1-19 0-0185311-1 3-33 0-0185904-1 5-7 0-0058594-1 1-22 0-0185311-1 3-44 0-0185904-1 5-16 0-0058594-1 1-22 0-0185311-1 3-45 0-0185904-2 5-16 0-0058595-1 1-21 0-0185311-1 3-46 0-0185904-3 5-16 0-0058596-1 1-22 0-0185311-1 3-47 0-0284126-1 5-36 0-0058596-1 1-22 0-0185311-1 3-49 0-0284126-2 5-37 0-0058596-1 1-22 0-0185341-1 4-4 0-0284126-2 5-37 0-0085188-1 5-20 0-0185341-2 4-4 0-0284136-1 5-37 0-0085188-1 5-20 0-0185343-1 4-4 0-0284134-1 4-30 0-0144930-1 5-6 0-0185454-1 5-6 0-0284134-1 5-34 0-0144934-1 5-6 0-0185458-1 4-29 0-0284137-1 5-36 0-0144935-1 5-6 0-0185526-2 4-20 0-0284137-1 5-36 <td>0-0058590-1</td> <td>1-19</td> <td>0-0185309-1</td> <td>3-5</td> <td>0-0185890-2</td> <td>5-14</td>	0-0058590-1	1-19	0-0185309-1	3-5	0-0185890-2	5-14
0-0058593-1 1-22 0-0185311-1 3-44 0-0185904-1 5-16 0-0058594-1 1-21 0-0185311-1 3-45 0-0185904-2 5-16 0-0058595-1 1-21 0-0185311-1 3-46 0-0185904-3 5-16 0-0058595-1 1-22 0-0185311-1 3-48 0-0284126-1 5-36 0-0058596-1 1-21 0-0185311-1 3-48 0-0284126-2 5-36 0-0058596-1 1-22 0-0185311-1 3-49 0-0284126-2 5-36 0-0058596-1 1-22 0-0185341-1 4-4 0-0284134-1 4-39 0-0085188-1 5-20 0-0185341-1 4-4 0-0284134-1 4-30 0-0085188-1 5-20 0-0185343-1 4-4 0-0284134-1 5-30 0-0144930-1 5-6 0-0185454-1 5-6 0-0284134-5 5-34 0-0144930-1 5-6 0-0185526-1 4-20 0-0284137-1 5-36 0-0144935-1 5-16 0-0185526-1 4-20 0-0284137-1 5-36 </td <td>0-0058591-1</td> <td>1-18</td> <td>0-0185309-1</td> <td>3-12</td> <td>0-0185904-1</td> <td>5-6</td>	0-0058591-1	1-18	0-0185309-1	3-12	0-0185904-1	5-6
0-0058594-1 1-21 0-0185311-1 3-45 0-0185904-2 5-16 0-0058595-1 1-21 0-0185311-1 3-46 0-0185904-3 5-16 0-0058595-1 1-22 0-0185311-1 3-48 0-0284126-1 5-36 0-0058596-1 1-22 0-0185311-1 3-49 0-0284126-2 5-36 0-0058596-1 1-22 0-0185341-1 4-4 0-0284126-2 5-36 0-0085188-1 5-20 0-0185341-1 4-4 0-0284134-1 4-39 0-0085188-9 5-20 0-0185341-1 4-4 0-0284134-1 4-30 0-0085188-9 5-20 0-0185343-2 4-4 0-0284134-5 5-34 0-0144930-1 5-6 0-0185454-1 5-6 0-0284136-2 4-31 0-0144930-1 5-6 0-0185454-1 5-7 0-0284136-2 4-31 0-0144935-1 5-6 0-0185526-1 4-20 0-0284137-1 5-36 0-0144935-1 5-11 0-0185526-1 4-20 0-0284152-1 5-39	0-0058591-1	1-19	0-0185311-1	3-33	0-0185904-1	5-7
0-0058594-1 1-22 0-0185311-1 3-46 0-0185904-3 5-16 0-0058595-1 1-21 0-0185311-1 3-47 0-0284126-1 5-36 0-0058596-1 1-21 0-0185311-1 3-48 0-0284126-2 5-36 0-0058596-1 1-21 0-0185311-1 3-49 0-0284126-2 5-37 0-0085188-1 5-20 0-0185341-1 4-4 0-0284126-2 5-37 0-0085188-1 5-20 0-0185341-1 4-4 0-0284134-1 4-39 0-0085188-1 5-20 0-0185343-1 4-4 0-0284134-1 5-34 0-0144930-1 5-6 0-0185454-1 5-6 0-0284134-6 5-34 0-0144934-1 5-6 0-0185526-1 4-29 0-0284134-1 5-34 0-0144934-2 5-6 0-0185526-1 4-20 0-0284137-1 5-37 0-0144935-1 5-11 0-0185526-3 4-20 0-0284137-1 5-37 0-0144935-1 5-13 0-0185534-1 5-7 0-0284223-3 5-2	0-0058593-1	1-22	0-0185311-1	3-44	0-0185904-1	5-16
0-0058595-1 1-21 0-0185311-1 3-47 0-0284126-1 5-36 0-0058596-1 1-21 0-0185311-1 3-48 0-0284126-1 5-37 0-0058596-1 1-21 0-0185311-1 3-49 0-0284126-2 5-36 0-0085188-1 5-20 0-0185341-2 4-4 0-0284134-1 4-39 0-0085188-9 5-20 0-0185343-1 4-4 0-0284134-1 4-40 0-0085189-1 5-20 0-0185343-2 4-4 0-0284134-5 5-34 0-0144930-1 5-6 0-0185454-1 5-6 0-0284134-1 5-34 0-0144930-1 5-7 0-0185458-1 4-29 0-0284136-2 4-31 0-0144934-1 5-6 0-0185526-1 4-20 0-0284137-1 5-36 0-0144935-1 5-6 0-0185526-2 4-20 0-0284137-1 5-36 0-0144935-1 5-11 0-0185526-1 4-20 0-0284122-1 5-39 0-0144935-1 5-13 0-0185534-1 5-6 0-0284122-3 5-2	0-0058594-1	1-21	0-0185311-1	3-45	0-0185904-2	5-16
0-0058595-1 1-22 0-0185311-1 3-48 0-0284126-2 5-36 0-0058596-1 1-21 0-0185341-1 3-49 0-0284126-2 5-36 0-0085188-1 5-20 0-0185341-2 4-4 0-0284134-1 4-39 0-0085188-9 5-20 0-0185341-2 4-4 0-0284134-1 4-40 0-0085189-1 5-20 0-0185343-2 4-4 0-0284134-5 5-34 0-0144930-1 5-6 0-0185454-1 5-6 0-0284134-6 5-34 0-0144930-1 5-7 0-0185458-1 5-7 0-0284134-1 5-7 0-0144934-1 5-6 0-0185526-1 4-20 0-0284137-1 5-36 0-0144935-1 5-6 0-0185526-1 4-20 0-0284137-1 5-36 0-0144935-1 5-10 0-0185526-2 4-20 0-0284137-1 5-36 0-0144935-1 5-11 0-0185534-1 5-6 0-0284123-2 5-39 0-0144935-1 5-13 0-0185534-1 5-6 0-0284223-3 5-2	0-0058594-1	1-22	0-0185311-1	3-46	0-0185904-3	5-16
0-0058596-1 1-21 0-0185311-1 3-49 0-0284126-2 5-36 0-0058596-1 1-22 0-0185341-1 4-4 0-0284126-2 5-37 0-0085188-1 5-20 0-0185341-2 4-4 0-0284134-1 4-39 0-0085189-1 5-20 0-0185343-1 4-4 0-0284134-5 5-34 0-0144930-1 5-6 0-0185454-1 5-6 0-0284134-6 5-34 0-0144930-1 5-7 0-0185454-1 5-6 0-0284136-2 4-31 0-0144934-1 5-6 0-0185458-1 4-29 0-0284136-2 4-31 0-0144934-1 5-6 0-0185526-1 4-29 0-0284137-1 5-36 0-0144935-1 5-6 0-0185526-1 4-20 0-0284137-1 5-37 0-0144935-1 5-11 0-0185526-3 4-20 0-0284137-1 5-37 0-0144935-1 5-13 0-0185534-1 5-6 0-0284223-3 5-2 0-0144935-1 5-13 0-0185534-1 5-6 0-0284223-3 5-2	0-0058595-1	1-21	0-0185311-1	3-47	0-0284126-1	5-36
0-0058596-1 1-22 0-0185341-1 4-4 0-0284126-2 5-37 0-0085188-9 5-20 0-0185343-1 4-4 0-0284134-1 4-39 0-0085189-1 5-20 0-0185343-1 4-4 0-0284134-1 4-40 0-0144930-1 5-6 0-0185343-2 4-4 0-0284134-5 5-34 0-0144930-1 5-6 0-0185454-1 5-6 0-0284136-1 4-31 0-0144934-1 5-6 0-0185526-1 4-29 0-0284136-1 4-31 0-0144935-1 5-6 0-0185526-1 4-20 0-0284137-1 5-36 0-0144935-1 5-6 0-0185526-2 4-20 0-0284137-1 5-37 0-0144935-1 5-11 0-0185526-2 4-20 0-0284137-1 5-37 0-0144935-1 5-12 0-0185534-1 5-6 0-0284223-3 5-2 0-0144935-1 5-13 0-0185534-1 5-7 0-0284223-3 5-2 0-0144935-1 5-16 0-0185534-2 5-16 0-0284223-3 5-2 <	0-0058595-1	1-22	0-0185311-1	3-48	0-0284126-1	5-37
0-0085188-1 5-20 0-0185341-2 4-4 0-0284134-1 4-39 0-0085188-9 5-20 0-0185343-1 4-4 0-0284134-5 5-34 0-0144930-1 5-6 0-0185454-1 5-6 0-0284134-6 5-34 0-0144930-1 5-7 0-0185454-1 5-7 0-0284136-1 4-31 0-0144934-1 5-6 0-0185458-1 4-29 0-0284136-2 4-31 0-0144934-2 5-6 0-0185526-1 4-20 0-0284137-1 5-36 0-0144935-1 5-6 0-0185526-2 4-20 0-0284137-1 5-36 0-0144935-1 5-11 0-0185526-2 4-20 0-0284137-1 5-36 0-0144935-1 5-11 0-0185534-1 5-6 0-0284223-3 5-2 0-0144935-1 5-14 0-0185534-1 5-7 0-0284223-3 5-2 0-0144935-1 5-15 0-0185534-2 5-16 0-0284223-5 5-2 0-0144936-1 4-32 0-0185534-3 5-16 0-0284223-5 5-2 <	0-0058596-1	1-21	0-0185311-1	3-49	0-0284126-2	5-36
0-0085188-9 5-20 0-0185343-1 4-4 0-0284134-1 4-40 0-0085189-1 5-20 0-0185343-2 4-4 0-0284134-5 5-34 0-0144930-1 5-6 0-0185454-1 5-6 0-0284136-6 5-34 0-0144934-1 5-6 0-0185458-1 4-29 0-0284136-1 4-31 0-0144934-2 5-6 0-0185526-1 4-20 0-0284137-1 5-37 0-0144935-1 5-6 0-0185526-2 4-20 0-0284137-1 5-37 0-0144935-1 5-11 0-0185526-3 4-20 0-0284152-1 5-39 0-0144935-1 5-12 0-0185534-1 5-6 0-0284223-3 5-2 0-0144935-1 5-13 0-0185534-1 5-7 0-0284223-3 5-2 0-0144935-1 5-14 0-0185534-1 5-76 0-0284223-3 5-2 0-0144935-1 5-16 0-0185534-2 5-16 0-0284223-5 5-2 0-0144935-1 5-16 0-0185534-3 5-16 0-0284223-7 5-2	0-0058596-1	1-22	0-0185341-1	4-4	0-0284126-2	5-37
0-0085189-1 5-20 0-0185343-2 4-4 0-0284134-5 5-34 0-0144930-1 5-6 0-0185454-1 5-6 0-0284134-6 5-34 0-0144930-1 5-7 0-0185458-1 5-7 0-0284136-1 4-31 0-0144934-1 5-6 0-0185526-1 4-20 0-0284136-2 4-31 0-0144935-1 5-6 0-0185526-2 4-20 0-0284137-1 5-36 0-0144935-1 5-11 0-0185526-2 4-20 0-0284152-1 5-39 0-0144935-1 5-12 0-0185534-1 5-6 0-0284223-3 5-2 0-0144935-1 5-13 0-0185534-1 5-6 0-0284223-3 5-2 0-0144935-1 5-13 0-0185534-1 5-16 0-0284223-3 5-2 0-0144935-1 5-15 0-0185534-2 5-16 0-0284223-3 5-2 0-0144935-1 5-16 0-0185534-3 5-16 0-0284223-5 5-2 0-0144936-1 4-32 0-0185680-1 4-29 0-0284224-1 5-3 <	0-0085188-1	5-20	0-0185341-2	4-4	0-0284134-1	4-39
0-0144930-1 5-6 0-0185454-1 5-6 0-0284134-6 5-34 0-0144930-1 5-7 0-0185454-1 5-7 0-0284136-1 4-31 0-0144934-1 5-6 0-0185526-1 4-29 0-0284136-2 4-31 0-0144935-1 5-6 0-0185526-2 4-20 0-0284137-1 5-36 0-0144935-1 5-10 0-0185526-3 4-20 0-0284137-1 5-36 0-0144935-1 5-11 0-0185526-3 4-20 0-0284152-1 5-39 0-0144935-1 5-13 0-0185534-1 5-6 0-0284223-3 5-2 0-0144935-1 5-13 0-0185534-1 5-7 0-0284223-3 5-2 0-0144935-1 5-15 0-0185534-1 5-16 0-0284223-5 5-2 0-0144935-1 5-16 0-0185534-2 5-16 0-0284223-5 5-2 0-0144936-1 4-4 0-0185534-3 5-16 0-0284223-6 5-2 0-0144936-1 4-32 0-0185683-1 4-29 0-0284224-1 5-3 <	0-0085188-9	5-20	0-0185343-1	4-4	0-0284134-1	4-40
0-0144930-1 5-7 0-0185454-1 5-7 0-0284136-1 4-31 0-0144934-1 5-6 0-01855458-1 4-29 0-0284136-2 4-31 0-0144935-1 5-6 0-0185526-2 4-20 0-0284137-1 5-36 0-0144935-1 5-11 0-0185526-2 4-20 0-0284137-1 5-37 0-0144935-1 5-11 0-0185534-1 5-6 0-0284152-1 5-39 0-0144935-1 5-13 0-0185534-1 5-6 0-0284223-3 5-2 0-0144935-1 5-14 0-0185534-1 5-16 0-0284223-3 5-2 0-0144935-1 5-15 0-0185534-2 5-16 0-0284223-5 5-2 0-0144935-1 5-16 0-0185534-3 5-16 0-0284223-6 5-2 0-0144936-1 4-3 0-0185534-3 5-16 0-0284223-7 5-2 0-0144936-1 4-3 0-0185680-1 4-29 0-0284223-7 5-2 0-0144950-1 4-32 0-0185683-1 4-29 0-0284224-1 5-3	0-0085189-1	5-20	0-0185343-2	4-4	0-0284134-5	5-34
0-0144934-1 5-6 0-0185458-1 4-29 0-0284136-2 4-31 0-0144935-1 5-6 0-0185526-1 4-20 0-0284137-1 5-36 0-0144935-1 5-6 0-0185526-2 4-20 0-0284137-1 5-37 0-0144935-1 5-11 0-0185526-3 4-20 0-0284152-1 5-39 0-0144935-1 5-12 0-0185534-1 5-6 0-0284223-3 5-2 0-0144935-1 5-13 0-0185534-1 5-7 0-0284223-3 5-2 0-0144935-1 5-14 0-0185534-1 5-16 0-0284223-3 5-2 0-0144935-1 5-15 0-0185534-2 5-16 0-0284223-3 5-2 0-0144935-1 5-16 0-0185534-2 5-16 0-0284223-5 5-2 0-0144936-1 4-4 0-0185534-3 5-16 0-0284223-7 5-2 0-0144936-1 4-32 0-0185683-1 4-29 0-0284224-1 5-3 0-0144950-1 4-32 0-0185683-1 4-29 0-0284224-5 5-3	0-0144930-1	5-6	0-0185454-1	5-6	0-0284134-6	5-34
0-0144934-2 5-6 0-0185526-1 4-20 0-0284137-1 5-36 0-0144935-1 5-6 0-0185526-2 4-20 0-0284137-1 5-37 0-0144935-1 5-11 0-0185526-3 4-20 0-0284152-1 5-39 0-0144935-1 5-12 0-0185534-1 5-6 0-0284223-3 5-2 0-0144935-1 5-13 0-0185534-1 5-7 0-0284223-3 5-2 0-0144935-1 5-15 0-0185534-1 5-16 0-0284223-4 5-2 0-0144935-1 5-15 0-0185534-2 5-16 0-0284223-5 5-2 0-0144935-1 5-16 0-0185534-3 5-16 0-0284223-6 5-2 0-0144936-1 4-4 0-0185534-3 5-16 0-0284223-7 5-2 0-0144936-1 4-32 0-0185683-1 4-29 0-0284224-1 5-3 0-0144950-1 4-32 0-0185683-1 4-29 0-0284224-2 5-3 0-0144951-3 4-32 0-0185683-1 4-36 0-0284224-5 5-3	0-0144930-1	5-7	0-0185454-1	5-7	0-0284136-1	4-31
0-0144935-1 5-6 0-0185526-2 4-20 0-0284137-1 5-37 0-0144935-1 5-11 0-0185526-3 4-20 0-0284152-1 5-39 0-0144935-1 5-12 0-0185534-1 5-6 0-0284152-2 5-39 0-0144935-1 5-13 0-0185534-1 5-7 0-0284223-3 5-2 0-0144935-1 5-14 0-0185534-1 5-16 0-0284223-4 5-2 0-0144935-1 5-15 0-0185534-2 5-16 0-0284223-5 5-2 0-0144936-1 4-4 0-0185534-3 5-16 0-0284223-7 5-2 0-0144936-1 4-32 0-0185680-1 4-29 0-0284224-1 5-3 0-0144950-1 4-32 0-0185683-1 4-29 0-0284224-2 5-3 0-0144951-1 4-32 0-0185683-1 4-29 0-0284224-5 5-3 0-0144951-2 4-32 0-0185683-2 4-36 0-0284224-5 5-3 0-0144951-3 4-32 0-0185740-1 4-3 0-0284229-1 5-3	0-0144934-1	5-6	0-0185458-1	4-29	0-0284136-2	4-31
0-0144935-1 5-11 0-0185526-3 4-20 0-0284152-1 5-39 0-0144935-1 5-12 0-0185534-1 5-6 0-0284152-2 5-39 0-0144935-1 5-13 0-0185534-1 5-7 0-0284223-3 5-2 0-0144935-1 5-15 0-0185534-1 5-16 0-0284223-5 5-2 0-0144935-1 5-16 0-0185534-2 5-16 0-0284223-6 5-2 0-0144936-1 4-4 0-0185534-3 5-16 0-0284223-7 5-2 0-0144936-1 4-32 0-0185680-1 4-29 0-0284224-1 5-3 0-0144936-1 5-6 0-0185683-1 4-29 0-0284224-2 5-3 0-0144950-1 4-32 0-0185683-1 4-36 0-0284224-5 5-3 0-0144951-1 4-32 0-0185730-1 3-12 0-0284224-5 5-3 0-0144951-2 4-32 0-0185740-1 4-3 0-0284229-2 5-39 0-0144951-3 4-32 0-0185740-1 4-3 0-0284272-1 7-8 <	0-0144934-2	5-6	0-0185526-1	4-20	0-0284137-1	5-36
0-0144935-1 5-12 0-0185534-1 5-6 0-0284152-2 5-39 0-0144935-1 5-13 0-0185534-1 5-7 0-0284223-3 5-2 0-0144935-1 5-14 0-0185534-1 5-16 0-0284223-5 5-2 0-0144935-1 5-16 0-0185534-2 5-16 0-0284223-5 5-2 0-0144936-1 4-4 0-0185534-3 5-16 0-0284223-7 5-2 0-0144936-1 4-32 0-0185680-1 4-29 0-0284223-7 5-2 0-0144936-1 5-6 0-0185683-1 4-29 0-0284224-1 5-3 0-0144950-1 4-32 0-0185683-1 4-29 0-0284224-2 5-3 0-0144951-1 4-32 0-0185683-1 4-36 0-0284224-5 5-3 0-0144951-2 4-32 0-0185683-2 4-36 0-0284224-5 5-3 0-0144951-3 4-32 0-0185730-1 3-12 0-0284229-1 5-39 0-0144951-4 4-32 0-0185740-1 4-3 0-0284272-1 7-8 <	0-0144935-1	5-6	0-0185526-2	4-20	0-0284137-1	5-37
0-0144935-1 5-13 0-0185534-1 5-7 0-0284223-3 5-2 0-0144935-1 5-14 0-0185534-1 5-16 0-0284223-4 5-2 0-0144935-1 5-15 0-0185534-2 5-16 0-0284223-5 5-2 0-0144936-1 4-4 0-0185534-3 5-16 0-0284223-7 5-2 0-0144936-1 4-32 0-0185680-1 4-29 0-0284224-1 5-3 0-0144936-1 5-6 0-0185683-1 4-29 0-0284224-2 5-3 0-0144950-1 4-32 0-0185683-1 4-29 0-0284224-5 5-3 0-0144951-1 4-32 0-0185683-1 4-36 0-0284224-5 5-3 0-0144951-2 4-32 0-0185683-2 4-36 0-0284224-5 5-3 0-0144951-3 4-32 0-0185740-1 4-3 0-0284229-1 5-39 0-0144951-4 4-32 0-0185740-1 4-4 0-0284272-1 7-8 0-0185180-1 4-32 0-0185740-3 4-4 0-0284317-1 5-3 <td>0-0144935-1</td> <td>5-11</td> <td>0-0185526-3</td> <td>4-20</td> <td>0-0284152-1</td> <td>5-39</td>	0-0144935-1	5-11	0-0185526-3	4-20	0-0284152-1	5-39
0-0144935-1 5-14 0-0185534-1 5-16 0-0284223-4 5-2 0-0144935-1 5-15 0-0185534-2 5-16 0-0284223-5 5-2 0-0144936-1 4-4 0-0185534-3 5-16 0-0284223-7 5-2 0-0144936-1 4-32 0-0185680-1 4-29 0-0284223-7 5-2 0-0144936-1 5-6 0-0185683-1 4-29 0-0284224-1 5-3 0-0144950-1 4-32 0-0185683-1 4-29 0-0284224-2 5-3 0-0144951-1 4-32 0-0185683-1 4-36 0-0284224-5 5-3 0-0144951-2 4-32 0-0185683-2 4-36 0-0284224-5 5-3 0-0144951-3 4-32 0-0185730-1 3-12 0-0284224-5 5-3 0-0144951-3 4-32 0-0185740-1 4-3 0-0284229-2 5-39 0-0144951-4 4-32 0-0185740-1 4-4 0-0284272-9 7-8 0-0185180-1 4-32 0-0185740-3 4-4 0-0284317-1 5-3 </td <td>0-0144935-1</td> <td>5-12</td> <td>0-0185534-1</td> <td>5-6</td> <td>0-0284152-2</td> <td>5-39</td>	0-0144935-1	5-12	0-0185534-1	5-6	0-0284152-2	5-39
0-0144935-1 5-15 0-0185534-2 5-16 0-0284223-5 5-2 0-0144936-1 4-4 0-0185534-3 5-16 0-0284223-7 5-2 0-0144936-1 4-3 0-0185680-1 4-29 0-0284224-1 5-3 0-0144936-1 5-6 0-0185683-1 4-29 0-0284224-2 5-3 0-0144950-1 4-32 0-0185683-1 4-36 0-0284224-5 5-3 0-0144951-1 4-32 0-0185683-2 4-36 0-0284224-5 5-3 0-0144951-2 4-32 0-0185683-2 4-36 0-0284224-5 5-3 0-0144951-3 4-32 0-0185730-1 3-12 0-0284229-1 5-39 0-0144951-3 4-32 0-0185740-1 4-3 0-0284229-2 5-39 0-0144951-4 4-32 0-0185740-1 4-4 0-0284272-1 7-8 0-0185180-1 4-32 0-0185740-1 4-12 0-0284372-9 7-8 0-0185226-1 5-6 0-0185740-3 4-4 0-0284317-1 5-3 <td>0-0144935-1</td> <td>5-13</td> <td>0-0185534-1</td> <td>5-7</td> <td>0-0284223-3</td> <td>5-2</td>	0-0144935-1	5-13	0-0185534-1	5-7	0-0284223-3	5-2
0-0144935-1 5-16 0-0185534-3 5-16 0-0284223-6 5-2 0-0144936-1 4-4 0-0185534-4 5-16 0-0284223-7 5-2 0-0144936-1 4-32 0-0185680-1 4-29 0-0284224-1 5-3 0-0144936-1 5-6 0-0185683-1 4-29 0-0284224-2 5-3 0-0144950-1 4-32 0-0185683-1 4-36 0-0284224-5 5-3 0-0144951-1 4-32 0-0185683-2 4-36 0-0284224-6 5-3 0-0144951-2 4-32 0-0185730-1 3-12 0-0284229-1 5-39 0-0144951-3 4-32 0-0185740-1 4-3 0-0284229-2 5-39 0-0144951-4 4-32 0-0185740-1 4-4 0-0284272-1 7-8 0-014951-4 4-32 0-0185740-1 4-4 0-0284272-9 7-8 0-014951-4 4-32 0-0185740-1 4-12 0-0284272-9 7-8 0-0185180-1 4-32 0-0185740-2 4-12 0-0284316-1 5-39 </td <td>0-0144935-1</td> <td>5-14</td> <td>0-0185534-1</td> <td>5-16</td> <td>0-0284223-4</td> <td>5-2</td>	0-0144935-1	5-14	0-0185534-1	5-16	0-0284223-4	5-2
0-0144936-1 4-4 0-0185534-4 5-16 0-0284223-7 5-2 0-0144936-1 4-32 0-0185680-1 4-29 0-0284224-1 5-3 0-0144936-1 5-6 0-0185683-1 4-29 0-0284224-2 5-3 0-0144950-1 4-32 0-0185683-1 4-36 0-0284224-5 5-3 0-0144951-1 4-32 0-0185683-2 4-36 0-0284224-6 5-3 0-0144951-2 4-32 0-0185730-1 3-12 0-0284229-1 5-39 0-0144951-3 4-32 0-0185740-1 4-3 0-0284229-2 5-39 0-0144951-4 4-32 0-0185740-1 4-4 0-0284272-1 7-8 0-0144952-1 4-32 0-0185740-1 4-12 0-0284272-9 7-8 0-0185180-1 4-32 0-0185740-2 4-12 0-0284316-1 5-39 0-0185226-1 5-6 0-0185740-3 4-4 0-0284317-1 5-34 0-0185226-1 5-7 0-0185875-1 5-7 0-0284317-2 5-34 <	0-0144935-1	5-15	0-0185534-2	5-16	0-0284223-5	5-2
0-0144936-1 4-32 0-0185680-1 4-29 0-0284224-1 5-3 0-0144936-1 5-6 0-0185683-1 4-29 0-0284224-2 5-3 0-0144950-1 4-32 0-0185683-1 4-36 0-0284224-5 5-3 0-0144951-1 4-32 0-0185683-2 4-36 0-0284224-6 5-3 0-0144951-2 4-32 0-0185730-1 3-12 0-0284229-1 5-39 0-0144951-3 4-32 0-0185740-1 4-3 0-0284229-2 5-39 0-0144951-4 4-32 0-0185740-1 4-4 0-0284272-1 7-8 0-0144952-1 4-32 0-0185740-1 4-12 0-0284272-9 7-8 0-0185180-1 4-32 0-0185740-2 4-12 0-0284316-1 5-39 0-0185226-1 5-6 0-0185740-3 4-4 0-0284317-1 5-34 0-0185226-1 5-7 0-0185740-3 4-12 0-0284317-1 5-35 0-0185226-1 5-12 0-0185875-1 5-7 0-0284317-2 5-34	0-0144935-1	5-16	0-0185534-3	5-16	0-0284223-6	5-2
0-0144936-1 5-6 0-0185683-1 4-29 0-0284224-2 5-3 0-0144950-1 4-32 0-0185683-1 4-36 0-0284224-5 5-3 0-0144951-1 4-32 0-0185683-2 4-36 0-0284224-6 5-3 0-0144951-2 4-32 0-0185730-1 3-12 0-0284229-1 5-39 0-0144951-3 4-32 0-0185740-1 4-3 0-0284229-2 5-39 0-0144951-4 4-32 0-0185740-1 4-4 0-0284272-1 7-8 0-0184952-1 4-32 0-0185740-1 4-4 0-0284272-9 7-8 0-0185180-1 4-32 0-0185740-2 4-12 0-0284316-1 5-39 0-0185226-1 5-6 0-0185740-3 4-4 0-0284317-1 5-34 0-0185226-1 5-7 0-0185740-3 4-12 0-0284317-1 5-35 0-0185226-1 5-12 0-0185875-1 5-7 0-0284317-2 5-34 0-0185226-3 5-12 0-0185875-1 5-13 0-0284321-1 4-5	0-0144936-1	4-4	0-0185534-4	5-16	0-0284223-7	5-2
0-0144950-1 4-32 0-0185683-1 4-36 0-0284224-5 5-3 0-0144951-1 4-32 0-0185683-2 4-36 0-0284224-6 5-3 0-0144951-2 4-32 0-0185730-1 3-12 0-0284229-1 5-39 0-0144951-3 4-32 0-0185740-1 4-3 0-0284229-2 5-39 0-0144951-4 4-32 0-0185740-1 4-4 0-0284272-1 7-8 0-0144952-1 4-32 0-0185740-1 4-12 0-0284272-9 7-8 0-0185180-1 4-32 0-0185740-2 4-12 0-0284316-1 5-39 0-0185226-1 5-6 0-0185740-3 4-4 0-0284317-1 5-34 0-0185226-1 5-7 0-0185740-3 4-12 0-0284317-1 5-35 0-0185226-1 5-12 0-0185740-3 4-12 0-0284317-1 5-35 0-0185226-1 5-12 0-0185875-1 5-7 0-0284317-2 5-34 0-0185226-2 5-12 0-0185875-1 5-12 0-0284321-1 4-5	0-0144936-1	4-32	0-0185680-1	4-29	0-0284224-1	5-3
0-0144951-1 4-32 0-0185683-2 4-36 0-0284224-6 5-3 0-0144951-2 4-32 0-0185730-1 3-12 0-0284229-1 5-39 0-0144951-3 4-32 0-0185740-1 4-3 0-0284229-2 5-39 0-0144951-4 4-32 0-0185740-1 4-4 0-0284272-1 7-8 0-0144952-1 4-32 0-0185740-1 4-12 0-0284272-9 7-8 0-0185180-1 4-32 0-0185740-2 4-12 0-0284316-1 5-39 0-0185226-1 5-6 0-0185740-3 4-4 0-0284317-1 5-34 0-0185226-1 5-7 0-0185740-3 4-12 0-0284317-1 5-35 0-0185226-1 5-12 0-0185875-1 5-7 0-0284317-2 5-34 0-0185226-2 5-12 0-0185875-1 5-12 0-0284317-2 5-35 0-0185226-3 5-12 0-0185875-1 5-13 0-0284321-1 4-5 0-0185300-1 4-4 0-0185875-1 5-15 0-0284422-1 5-25	0-0144936-1	5-6	0-0185683-1	4-29	0-0284224-2	5-3
0-0144951-2 4-32 0-0185730-1 3-12 0-0284229-1 5-39 0-0144951-3 4-32 0-0185740-1 4-3 0-0284229-2 5-39 0-0144951-4 4-32 0-0185740-1 4-4 0-0284272-1 7-8 0-0144952-1 4-32 0-0185740-1 4-12 0-0284272-9 7-8 0-0185180-1 4-32 0-0185740-2 4-12 0-0284316-1 5-39 0-0185226-1 5-6 0-0185740-3 4-4 0-0284317-1 5-34 0-0185226-1 5-7 0-0185740-3 4-12 0-0284317-1 5-35 0-0185226-1 5-12 0-0185740-3 4-12 0-0284317-1 5-35 0-0185226-1 5-12 0-0185875-1 5-7 0-0284317-2 5-34 0-0185226-2 5-12 0-0185875-1 5-12 0-0284321-1 4-5 0-0185226-3 5-12 0-0185875-1 5-13 0-0284322-1 4-5 0-0185300-1 4-4 0-0185875-1 5-15 0-0284423-1 5-25	0-0144950-1	4-32	0-0185683-1	4-36	0-0284224-5	5-3
0-0144951-3 4-32 0-0185740-1 4-3 0-0284229-2 5-39 0-0144951-4 4-32 0-0185740-1 4-4 0-0284272-1 7-8 0-0144952-1 4-32 0-0185740-1 4-12 0-0284272-9 7-8 0-0185180-1 4-32 0-0185740-2 4-12 0-0284316-1 5-39 0-0185226-1 5-6 0-0185740-3 4-4 0-0284317-1 5-34 0-0185226-1 5-7 0-0185740-3 4-12 0-0284317-1 5-35 0-0185226-1 5-12 0-0185875-1 5-7 0-0284317-2 5-34 0-0185226-2 5-12 0-0185875-1 5-12 0-0284317-2 5-35 0-0185226-3 5-12 0-0185875-1 5-13 0-0284321-1 4-5 0-0185226-4 5-12 0-0185875-1 5-14 0-0284322-1 4-5 0-0185300-1 4-4 0-0185875-1 5-15 0-0284422-1 5-25 0-0185300-1 4-10 0-0185879-1 5-7 0-0284423-3 5-23	0-0144951-1	4-32	0-0185683-2	4-36	0-0284224-6	5-3
0-0144951-4 4-32 0-0185740-1 4-4 0-0284272-1 7-8 0-0144952-1 4-32 0-0185740-1 4-12 0-0284272-9 7-8 0-0185180-1 4-32 0-0185740-2 4-12 0-0284316-1 5-39 0-0185226-1 5-6 0-0185740-3 4-4 0-0284317-1 5-34 0-0185226-1 5-7 0-0185740-3 4-12 0-0284317-1 5-35 0-0185226-1 5-12 0-0185875-1 5-7 0-0284317-2 5-34 0-0185226-2 5-12 0-0185875-1 5-12 0-0284317-2 5-35 0-0185226-3 5-12 0-0185875-1 5-13 0-0284321-1 4-5 0-0185226-4 5-12 0-0185875-1 5-14 0-0284322-1 4-5 0-0185300-1 4-4 0-0185875-1 5-15 0-0284422-1 5-25 0-0185300-1 4-10 0-0185879-1 5-7 0-0284423-3 5-23 0-0185300-1 4-12 0-0185879-2 5-7 0-0284423-5 5-23	0-0144951-2	4-32	0-0185730-1	3-12	0-0284229-1	5-39
0-0144952-1 4-32 0-0185740-1 4-12 0-0284272-9 7-8 0-0185180-1 4-32 0-0185740-2 4-12 0-0284316-1 5-39 0-0185226-1 5-6 0-0185740-3 4-4 0-0284317-1 5-34 0-0185226-1 5-7 0-0185740-3 4-12 0-0284317-1 5-35 0-0185226-1 5-12 0-0185875-1 5-7 0-0284317-2 5-34 0-0185226-2 5-12 0-0185875-1 5-12 0-0284317-2 5-35 0-0185226-3 5-12 0-0185875-1 5-13 0-0284321-1 4-5 0-0185226-4 5-12 0-0185875-1 5-14 0-0284322-1 4-5 0-0185300-1 4-4 0-0185875-1 5-15 0-0284422-1 5-25 0-0185300-1 4-10 0-0185875-1 5-16 0-0284423-3 5-23 0-0185300-1 4-11 0-0185879-1 5-7 0-0284423-4 5-23 0-0185300-1 4-12 0-0185879-2 5-7 0-0284423-5 5-23	0-0144951-3	4-32	0-0185740-1	4-3	0-0284229-2	5-39
0-0185180-1 4-32 0-0185740-2 4-12 0-0284316-1 5-39 0-0185226-1 5-6 0-0185740-3 4-4 0-0284317-1 5-34 0-0185226-1 5-7 0-0185740-3 4-12 0-0284317-1 5-35 0-0185226-1 5-12 0-0185875-1 5-7 0-0284317-2 5-34 0-0185226-2 5-12 0-0185875-1 5-12 0-0284317-2 5-35 0-0185226-3 5-12 0-0185875-1 5-13 0-0284321-1 4-5 0-0185226-4 5-12 0-0185875-1 5-14 0-0284322-1 4-5 0-0185300-1 4-4 0-0185875-1 5-15 0-0284422-1 5-25 0-0185300-1 4-10 0-0185875-1 5-16 0-0284423-3 5-23 0-0185300-1 4-11 0-0185879-1 5-7 0-0284423-4 5-23 0-0185300-1 4-12 0-0185879-2 5-7 0-0284423-5 5-23 0-0185300-1 4-13 0-0185879-3 5-7 0-0284423-6 5-23	0-0144951-4	4-32	0-0185740-1	4-4	0-0284272-1	7-8
0-0185226-1 5-6 0-0185740-3 4-4 0-0284317-1 5-34 0-0185226-1 5-7 0-0185740-3 4-12 0-0284317-1 5-35 0-0185226-1 5-12 0-0185875-1 5-7 0-0284317-2 5-34 0-0185226-2 5-12 0-0185875-1 5-12 0-0284317-2 5-35 0-0185226-3 5-12 0-0185875-1 5-13 0-0284321-1 4-5 0-0185226-4 5-12 0-0185875-1 5-14 0-0284322-1 4-5 0-0185300-1 4-4 0-0185875-1 5-15 0-0284422-1 5-25 0-0185300-1 4-10 0-0185875-1 5-16 0-0284423-3 5-23 0-0185300-1 4-11 0-0185879-1 5-7 0-0284423-4 5-23 0-0185300-1 4-12 0-0185879-2 5-7 0-0284423-5 5-23 0-0185300-1 4-13 0-0185879-3 5-7 0-0284423-6 5-23	0-0144952-1	4-32	0-0185740-1	4-12	0-0284272-9	7-8
0-0185226-1 5-7 0-0185740-3 4-12 0-0284317-1 5-35 0-0185226-1 5-12 0-0185875-1 5-7 0-0284317-2 5-34 0-0185226-2 5-12 0-0185875-1 5-12 0-0284317-2 5-35 0-0185226-3 5-12 0-0185875-1 5-13 0-0284321-1 4-5 0-0185226-4 5-12 0-0185875-1 5-14 0-0284322-1 4-5 0-0185300-1 4-4 0-0185875-1 5-15 0-0284422-1 5-25 0-0185300-1 4-10 0-0185875-1 5-16 0-0284423-3 5-23 0-0185300-1 4-11 0-0185879-1 5-7 0-0284423-4 5-23 0-0185300-1 4-12 0-0185879-2 5-7 0-0284423-5 5-23 0-0185300-1 4-13 0-0185879-3 5-7 0-0284423-6 5-23	0-0185180-1	4-32	0-0185740-2	4-12	0-0284316-1	5-39
0-0185226-1 5-12 0-0185875-1 5-7 0-0284317-2 5-34 0-0185226-2 5-12 0-0185875-1 5-12 0-0284317-2 5-35 0-0185226-3 5-12 0-0185875-1 5-13 0-0284321-1 4-5 0-0185226-4 5-12 0-0185875-1 5-14 0-0284322-1 4-5 0-0185300-1 4-4 0-0185875-1 5-15 0-0284422-1 5-25 0-0185300-1 4-10 0-0185875-1 5-16 0-0284423-3 5-23 0-0185300-1 4-11 0-0185879-1 5-7 0-0284423-4 5-23 0-0185300-1 4-12 0-0185879-2 5-7 0-0284423-5 5-23 0-0185300-1 4-13 0-0185879-3 5-7 0-0284423-6 5-23	0-0185226-1	5-6	0-0185740-3	4-4	0-0284317-1	5-34
0-0185226-2 5-12 0-0185875-1 5-12 0-0284317-2 5-35 0-0185226-3 5-12 0-0185875-1 5-13 0-0284321-1 4-5 0-0185226-4 5-12 0-0185875-1 5-14 0-0284322-1 4-5 0-0185300-1 4-4 0-0185875-1 5-15 0-0284422-1 5-25 0-0185300-1 4-10 0-0185875-1 5-16 0-0284423-3 5-23 0-0185300-1 4-11 0-0185879-1 5-7 0-0284423-4 5-23 0-0185300-1 4-12 0-0185879-2 5-7 0-0284423-5 5-23 0-0185300-1 4-13 0-0185879-3 5-7 0-0284423-6 5-23	0-0185226-1	5-7	0-0185740-3	4-12	0-0284317-1	5-35
0-0185226-3 5-12 0-0185875-1 5-13 0-0284321-1 4-5 0-0185226-4 5-12 0-0185875-1 5-14 0-0284322-1 4-5 0-0185300-1 4-4 0-0185875-1 5-15 0-0284422-1 5-25 0-0185300-1 4-10 0-0185875-1 5-16 0-0284423-3 5-23 0-0185300-1 4-11 0-0185879-1 5-7 0-0284423-4 5-23 0-0185300-1 4-12 0-0185879-2 5-7 0-0284423-5 5-23 0-0185300-1 4-13 0-0185879-3 5-7 0-0284423-6 5-23	0-0185226-1	5-12	0-0185875-1	5-7	0-0284317-2	5-34
0-0185226-4 5-12 0-0185875-1 5-14 0-0284322-1 4-5 0-0185300-1 4-4 0-0185875-1 5-15 0-0284422-1 5-25 0-0185300-1 4-10 0-0185875-1 5-16 0-0284423-3 5-23 0-0185300-1 4-11 0-0185879-1 5-7 0-0284423-4 5-23 0-0185300-1 4-12 0-0185879-2 5-7 0-0284423-5 5-23 0-0185300-1 4-13 0-0185879-3 5-7 0-0284423-6 5-23	0-0185226-2	5-12	0-0185875-1	5-12	0-0284317-2	5-35
0-0185300-1 4-4 0-0185875-1 5-15 0-0284422-1 5-25 0-0185300-1 4-10 0-0185875-1 5-16 0-0284423-3 5-23 0-0185300-1 4-11 0-0185879-1 5-7 0-0284423-4 5-23 0-0185300-1 4-12 0-0185879-2 5-7 0-0284423-5 5-23 0-0185300-1 4-13 0-0185879-3 5-7 0-0284423-6 5-23	0-0185226-3	5-12	0-0185875-1	5-13	0-0284321-1	4-5
0-0185300-1 4-10 0-0185875-1 5-16 0-0284423-3 5-23 0-0185300-1 4-11 0-0185879-1 5-7 0-0284423-4 5-23 0-0185300-1 4-12 0-0185879-2 5-7 0-0284423-5 5-23 0-0185300-1 4-13 0-0185879-3 5-7 0-0284423-6 5-23	0-0185226-4	5-12	0-0185875-1	5-14	0-0284322-1	4-5
0-0185300-1 4-11 0-0185879-1 5-7 0-0284423-4 5-23 0-0185300-1 4-12 0-0185879-2 5-7 0-0284423-5 5-23 0-0185300-1 4-13 0-0185879-3 5-7 0-0284423-6 5-23	0-0185300-1	4-4	0-0185875-1	5-15	0-0284422-1	5-25
0-0185300-1 4-12 0-0185879-2 5-7 0-0284423-5 5-23 0-0185300-1 4-13 0-0185879-3 5-7 0-0284423-6 5-23	0-0185300-1	4-10	0-0185875-1	5-16	0-0284423-3	5-23
0-0185300-1 4-13 0-0185879-3 5-7 0-0284423-6 5-23	0-0185300-1	4-11	0-0185879-1	5-7	0-0284423-4	5-23
	0-0185300-1	4-12	0-0185879-2	5-7	0-0284423-5	5-23
0-0185308-1 3-5 0-0185879-4 5-7 0-0284423-7 5-23	0-0185300-1	4-13	0-0185879-3	5-7	0-0284423-6	5-23
	0-0185308-1	3-5	0-0185879-4	5-7	0-0284423-7	5-23



Part Number	Page	Part Number	Page	Part Number	Page	Part Number	Page
0-0953442-3	3-33	0-0953736-1	5-6	0-0967439-1	6-18	0-0968221-6	1-7
0-0953442-3	3-47	0-0953736-1	5-7	0-0967598-1	5-27	0-0968265-1	5-21
0-0953442-4	3-33	0-0953736-1	5-11	0-0967598-4	5-27	0-0968265-1	5-27
0-0953442-4	3-47	0-0953736-2	5-7	0-0967607-1	1-23	0-0968473-1	4-2
0-0953444-1	3-33	0-0953736-2	5-11	0-0967608-1	1-23	0-0968473-1	4-9
0-0953444-1	3-48	0-0953736-3	5-7	0-0967609-1	1-20	0-0968678-2	1-18
0-0953444-2	3-48	0-0953736-3	5-11	0-0967610-1	1-20	0-0968678-5	1-18
0-0953466-1	4-31	0-0953736-4	5-7	0-0967618-1	4-43	0-0968679-2	1-19
0-0953466-1	4-39	0-0953736-4	5-11	0-0967618-2	4-43	0-0968679-5	1-19
0-0953466-2	4-31	0-0953736-5	5-11	0-0967618-3	4-43	0-0968680-2	1-18
0-0953466-2	4-39	0-0953892-1	4-23	0-0967618-4	4-43	0-0968680-5	1-18
0-0953472-1	5-6	0-0953892-1	4-25	0-0967646-1	4-18	0-0968681-2	1-19
0-0953472-1	5-7	0-0953893-1	4-23	0-0967646-2	4-18	0-0968681-5	1-19
0-0953472-1	5-15	0-0953893-1	4-25	0-0967646-3	4-18	0-0968685-1	4-49
0-0953472-2	5-15	0-0963142-1	1-11	0-0967646-6	4-18	0-0968987-1	1-6
0-0953486-1	5-32	0-0963142-1	1-16	0-0967646-9	4-18	0-0969587-1	3-64
0-0953486-2	5-32	0-0963142-2	1-11	0-0967652-1	1-23	0-0969682-1	3-53
0-0953512-1	6-8	0-0963142-2	1-16	0-0967653-1	1-20	0-1238043-0	1-5
0-0953512-9	6-8	0-0963143-1	1-11	0-0967657-1	6-15	0-1238043-0	1-7
0-0953520-1	6-11	0-0963143-1	1-16	0-0967741-1	3-68	0-1238043-0	1-9
0-0953520-8	6-11	0-0965383-1	3-56	0-0967741-2	3-68	0-1238043-0	1-10
0-0953599-1	5-34	0-0965413-1	3-37	0-0968072-2	1-21	0-1238051-0	1-5
0-0953599-1	5-35	0-0965601-2	3-55	0-0968073-2	1-21	0-1238051-0	1-7
0-0953599-1	5-36	0-0965601-2	3-59	0-0968074-2	1-18	0-1238051-0	1-9
0-0953599-1	5-37	0-0966658-1	5-22	0-0968074-5	1-18	0-1238051-0	1-10
0-0953697-1	3-6	0-0966658-1	5-28	0-0968075-2	1-18	0-1241434-1	5-56
0-0953697-1	3-9	0-0966658-2	5-22	0-0968075-5	1-18	0-1241434-1	7-3
0-0953697-2	3-6	0-0966658-2	5-28	0-0968119-2	1-18	0-1241434-1	7-12
0-0953697-2	3-9	0-0966870-1	4-24	0-0968119-4	1-18	0-1241434-2	5-56
0-0953697-3	3-6	0-0966870-1	4-26	0-0968119-5	1-18	0-1241434-3	5-56
0-0953697-3	3-9	0-0967056-1	1-11	0-0968120-2	1-18	0-1241601-2	1-21
0-0953697-4	3-6	0-0967056-1	1-16	0-0968120-5	1-18	0-1241602-2	1-21
0-0953697-4	3-9	0-0967067-1	1-11	0-0968121-2	1-21	0-1241603-1	1-14
0-0953697-5	3-6	0-0967067-1	1-16	0-0968121-4	1-21	0-1241605-1	1-14
0-0953697-5	3-9	0-0967067-1	1-11	0-0968122-2	1-21	0-1241608-1	1-14
0-0953697-6	3-6	0-0967067-2	1-16	0-0968122-4	1-21	0-1241614-2	1-22
0-0953697-6	3-9	0-0967250-1	4-1	0-0968131-2	1-22	0-1241615-2	1-22
0-0953698-1	3-6	0-0967250-1	4-8	0-0968132-2	1-22	0-1241634-1	3-19
0-0953698-1	3-9	0-0967267-1	5-19	0-0968133-2	1-22	0-1241634-2	3-19
0-0953698-2	3-6	0-0967279-1	3-7	0-0968134-2	1-22	0-1241634-3	3-19
0-0953698-2	3-9	0-0967279-1	3-11	0-0968136-2	1-19	0-1241637-1	3-13
0-0953698-3	3-6	0-0967279-4	3-7	0-0968136-5	1-19	0-1241637-1	3-51
0-0953698-3	3-9	0-0967279-4	3-11	0-0968137-2	1-19	0-1241719-1	5-1
0-0953698-4	3-9	0-0967279-4	4-14	0-0968137-5	1-19	0-1241719-1	5-26
0-0953698-4	3-0	0-0967290-1	4-14	0-0968138-2	1-19	0-1241724-1	5-26
0-0953698-5	3-9	0-0967290-1	4-46 4-46	0-0968138-5	1-19	0-1241724-2	5-20 5-1
0-0953698-5	3-6	0-0967321-1	4-40 4-41	0-0968139-2	1-19	0-1241720-1	5-1 5-44
0-0953698-6	3-9	0-0967321-1	6-14	0-0968139-5	1-19	0-1241727-1	5-44 5-5
0-0953698-6	3-9	0-0967439-1	6-14	0-0968220-6	1-19	0-1241765-2	5-3 5-41
0-0933090-0	ე-შ	0-030 <i>1</i> 433-1	0-10	0-0300220-0	1-7	0-1241/05-2	J-41



Part Number	Page						
0-0284438-1	5-34	0-0368146-3	7-11	0-0539712-1	1-18	0-0953122-6	5-38
0-0284442-1	4-6	0-0368213-1	5-46	0-0539712-1	1-19	0-0953122-7	5-38
0-0284443-1	4-6	0-0368213-5	5-46	0-0585891-1	1-18	0-0953122-8	5-38
0-0284443-2	4-6	0-0368231-1	5-46	0-0929051-1	4-2	0-0953130-1	4-3
0-0284443-3	4-6	0-0368231-5	5-46	0-0929053-1	5-21	0-0953130-1	4-4
0-0284443-4	4-6	0-0368233-1	5-46	0-0929053-2	5-21	0-0953130-1	4-10
0-0284443-5	4-6	0-0368290-1	7-13	0-0929387-1	1-6	0-0953130-2	4-10
0-0284443-6	4-6	0-0368291-1	7-13	0-0936119-1	3-16	0-0953130-3	4-4
0-0284520-1	5-34	0-0368293-1	7-13	0-0936119-1	3-22	0-0953130-3	4-10
0-0284520-1	5-35	0-0368294-1	7-13	0-0936119-1	3-25	0-0953221-1	5-33
0-0284522-1	4-40	0-0368297-1	7-13	0-0936119-2	3-16	0-0953222-1	5-33
0-0284582-1	4-40	0-0368312-1	3-14	0-0936119-2	3-22	0-0953236-1	5-6
0-0284703-1	6-7	0-0368319-1	7-2	0-0936119-2	3-25	0-0953236-1	5-7
0-0284714-1	5-3	0-0368322-1	7-2	0-0936121-1	3-16	0-0953236-1	5-13
0-0284714-2	5-3	0-0368323-1	7-2	0-0936121-1	3-22	0-0953236-2	5-13
0-0284714-3	5-3	0-0368333-1	7-10	0-0936121-1	3-24	0-0953264-1	4-29
0-0284714-4	5-3	0-0368376-1	5-54	0-0936121-2	3-16	0-0953264-1	4-45
0-0284715-1	5-25	0-0368376-1	7-11	0-0936121-2	3-22	0-0953264-2	4-45
0-0284726-1	7-6	0-0368376-2	7-11	0-0936121-2	3-24	0-0953302-1	4-29
0-0284742-1	7-5	0-0368376-3	7-11	0-0936124-1	4-21	0-0953302-1	4-34
0-0284742-2	7-5	0-0368376-4	7-11	0-0936124-1	4-22	0-0953302-2	4-34
0-0284743-1	7-14	0-0368382-1	7-11	0-0936124-2	4-21	0-0953302-3	4-34
0-0284743-2	7-14	0-0368382-1	7-12	0-0936124-2	4-22	0-0953363-1	3-33
0-0284802-1	3-34	0-0368383-1	7-4	0-0936126-1	4-21	0-0953363-1	3-46
0-0284802-2	3-34	0-0368383-2	7-4	0-0936126-1	4-22	0-0953363-2	3-46
0-0284803-1	3-63	0-0368383-3	7-4	0-0936126-2	4-21	0-0953363-3	3-33
0-0284869-1	3-54	0-0368383-4	7-4	0-0936126-2	4-22	0-0953363-3	3-46
0-0284869-1	3-58	0-0368388-1	7-3	0-0936274-1	7-10	0-0953363-4	3-46
0-0284972-1	5-47	0-0368388-1	7-4	0-0936287-2	3-32	0-0953381-1	3-33
0-0284972-1	5-48	0-0368389-1	7-11	0-0936287-2	3-43	0-0953382-0	3-45
0-0284972-2	5-47	0-0368389-2	7-11	0-0936289-2	3-32	0-0953382-0	3-46
0-0284972-2	5-48	0-0368434-1	7-9	0-0936289-5	3-32	0-0953382-0	3-47
0-0284975-1	5-47	0-0368434-2	7-9	0-0936289-5	3-43	0-0953382-0	3-48
0-0284975-1	5-48	0-0539635-1	1-5	0-0936399-1	3-16	0-0953382-1	3-33
0-0284975-2	5-47	0-0539635-1	1-7	0-0936399-1	3-25	0-0953382-2	3-33
0-0284975-2	5-48	0-0539635-1	1-9	0-0936399-5	3-16	0-0953382-3	3-33
0-0284976-1	5-37	0-0539635-1	1-10	0-0936399-5	3-25	0-0953382-4	3-33
0-0284977-1	4-51	0-0539635-1	1-14	0-0936640-2	3-52	0-0953440-1	3-33
0-0284979-1	4-27	0-0539682-2	1-5	0-0936640-3	3-52	0-0953440-1	3-49
0-0284999-3	5-24	0-0539682-2	1-7	0-0953002-1	5-18	0-0953440-2	3-33
0-0284999-4	5-24	0-0539682-2	1-9	0-0953118-1	5-40	0-0953440-2	3-49
0-0284999-5	5-24	0-0539682-2	1-10	0-0953118-8	5-40	0-0953440-3	3-33
0-0284999-6	5-24	0-0539685-2	1-5	0-0953119-1	5-38	0-0953440-3	3-49
0-0284999-7	5-24	0-0539685-2	1-10	0-0953119-2	5-38	0-0953440-4	3-33
0-0368146-1	5-54	0-0539692-2	1-14	0-0953122-1	5-38	0-0953440-4	3-49
0-0368146-1	7-11	0-0539692-2	1-15	0-0953122-2	5-38	0-0953442-1	3-33
0-0368146-2	5-54	0-0539693-2	1-14	0-0953122-3	5-38	0-0953442-1	3-47
0-0368146-2	7-11	0-0539711-1	1-18	0-0953122-4	5-38	0-0953442-2	3-33
0-0368146-3	5-54	0-0539711-1	1-19	0-0953122-5	5-38	0-0953442-2	3-47



Part Number Page	Part Number	Page	Part Number	Page	Part Number	Page
0-1355081-1 3-38	0-1379046-2	5-50	0-1379816-1	3-33	0-1488973-2	3-67
0-1355081-2 3-38	0-1379046-3	5-50	0-1379816-1	3-45	0-1530107-6	1-4
0-1355081-3 3-38	0-1379046-4	5-50	0-1379816-3	3-33	0-1534027-1	3-1
0-1355081-4 3-38	0-1379046-5	5-50	0-1379816-3	3-45	0-1534027-1	3-3
0-1355082-1 3-38	0-1379095-1	4-3	0-1379816-4	3-33	0-1534100-1	4-7
0-1355082-2 3-38	0-1379095-2	4-3	0-1379816-4	3-45	0-1534100-1	4-8
0-1355082-3 3-38	0-1379096-1	4-3	0-1379913-1	4-48	0-1534101-1	4-26
0-1355082-4 3-38	0-1379096-2	4-3	0-1379913-2	4-48	0-1534102-1	4-47
0-1355082-5 3-38	0-1379096-3	4-3	0-1394005-1	3-39	0-1534112-1	3-1
0-1355171-1 5-56	0-1379100-1	4-29	0-1418776-1	3-30	0-1534112-1	3-3
0-1355171-2 5-56	0-1379100-2	4-29	0-1418776-2	3-30	0-1534125-1	3-64
0-1355172-1 5-56	0-1379101-1	4-29	0-1418939-1	5-49	0-1534131-1	3-17
0-1355348-1 4-30	0-1379101-2	4-29	0-1418939-9	5-49	0-1534131-1	3-23
0-1355348-1 4-33	0-1379102-1	4-29	0-1420000-1	5-22	0-1534149-1	3-17
0-1355348-1 4-37	0-1379102-1	4-34	0-1420000-1	5-28	0-1534149-1	3-23
0-1355348-1 4-38	0-1379102-1	4-35	0-1420001-1	5-22	0-1534193-0	4-7
0-1355505-1 4-2	0-1379102-1	4-36	0-1420001-1	5-28	0-1534196-0	4-7
0-1355505-1 4-9	0-1379114-1	4-3	0-1426108-0	1-5	0-1534222-1	5-22
0-1355505-3 4-9	0-1379114-1	4-4	0-1426108-0	1-10	0-1534222-1	5-28
0-1355505-4 4-9	0-1379114-1	4-11	0-1426123-0	1-5	0-1534222-2	5-22
0-1355541-1 5-26	0-1379114-2	4-11	0-1426123-0	1-10	0-1534222-2	5-28
0-1355541-2 5-26	0-1379114-3	4-4	0-1426196-0	1-14	0-1534346-1	5-44
0-1355543-1 5-5	0-1379114-3	4-11	0-1426196-0	1-15	0-1534346-2	5-44
0-1355543-1 5-44	0-1379118-1	3-33	0-1426259-0	1-18	0-1534346-3	5-44
0-1355543-2 5-44	0-1379118-1	3-44	0-1426259-0	1-19	0-1534841-1	4-7
0-1355553-1 1-14	0-1379118-2	3-33	0-1426313-0	1-21	0-1563872-1	6-21
0-1355556-1 1-14	0-1379118-2	3-44	0-1426402-0	1-5	0-1563872-2	6-21
0-1355717-1 1-5	0-1379118-3	3-33	0-1426402-0	1-10	0-1563872-3	6-21
0-1355717-5 1-5	0-1379118-3	3-44	0-1426403-0	1-14	0-1565416-1	5-55
0-1355719-1 1-10	0-1379118-4	3-33	0-1438992-1	3-29	0-1565422-1	5-55
0-1355719-2	0-1379118-4	3-44	0-1438992-2	3-29	0-1579001-4	1-6
0-1355950-2	0-1379165-1	3-27	0-1438992-3	3-29	0-1599178-1	4-52
0-1355964-2 1-19	0-1379165-3	3-27	0-1438992-4	3-29	0-1599180-1	5-36
0-1376234-1 6-12	0-1379165-7	3-27	0-1438992-5	3-29	0-1599644-1	4-28
0-1376235-1 6-12	0-1379219-1	4-3	0-1452128-1	1-10	0-1703032-1	1-8
0-1376235-2 6-12	0-1379219-1	4-10	0-1452158-1	1-14	0-1703032-5	1-8
0-1379029-1 3-20	0-1379219-1	4-11	0-1452349-1	3-65	0-1703874-1	3-41
0-1379029-2 3-20	0-1379219-1	4-12	0-1452368-1	5-30	0-1718162-1	5-41
0-1379029-3 3-20	0-1379219-1	4-13	0-1452690-1	5-5	0-1718162-3	5-41
0-1379029-4 3-20	0-1379640-2	4-19	0-1452999-1	7-1	0-1719532-1	1-8
0-1379029-5 3-20	0-1379640-3	4-19	0-1456736-1	5-17	0-1719532-5	1-8
0-1379029-6 3-20	0-1379729-1	6-13	0-1456736-2	5-17	0-1719545-1	1-8
0-1379030-1 4-3	0-1379729-2	6-13	0-1456736-3	5-17	0-1719545-5	1-8
0-1379030-1 4-13	0-1379731-1	4-29	0-1473244-1	7-12	0-1743156-1	3-15
0-1379030-3 4-4	0-1379731-1	4-35	0-1473247-1	7-12	0-1743156-2	3-15
0-1379030-3 4-13	0-1379731-2	4-35	0-1473250-1	7-12	0-1743164-1	3-8
0-1379040-1 4-42	0-1379731-3	4-35	0-1473252-1	7-3	0-1743164-2	3-8
0-1379046-1 5-23	0-1379799-1	6-15	0-1473255-1	7-3	0-1743218-5	3-26
0-1379046-1 5-50	0-1379799-2	6-15	0-1488973-1	3-67	0-1743277-2	7-4



0-1743282-1 3-57	Part Number	Page						
0-1745000-1 3-56 0-2141466-1 6-2 0-2177587-1 2-7 1-0284272-9 7-8 0-1745000-3 3-54 0-2141467-2 6-1 0-2177587-2 2-3 1-0368213-2 5-56 0-1745000-4 3-54 0-2141576-1 2-5 0-2177587-2 2-7 1-0368231-9 5-56 0-1745010-1 7-6 0-2141576-1 2-5 0-2177587-2 2-7 1-0368231-9 5-56 0-1745034-1 5-4 0-2141576-1 2-5 0-2177587-3 2-7 1-0368231-9 5-56 0-1745034-1 5-4 0-2141576-1 2-5 0-2177587-3 2-7 1-0368231-9 5-56 0-1745034-3 5-4 0-2141576-2 2-5 0-2177587-3 2-7 1-0368231-9 5-56 0-1745034-3 5-4 0-2141576-2 2-5 0-2177587-3 2-7 1-0368231-9 5-56 0-1745034-3 5-4 0-2141576-2 2-5 0-2177587-3 2-7 1-0368231-9 3-56 0-1745004-3 5-4 0-2141576-2 2-5 0-2177587-4 2-7 1-0936119-2 3-25 0-1745004-1 5-10 0-2141576-3 2-5 0-2177587-4 2-7 1-0936118-4 5-30 0-1801040-1 5-10 0-2141576-3 2-5 0-2177588-1 2-4 1-0933118-4 5-30 0-1801065-1 4-44 0-2141576-4 2-5 0-2177588-1 2-4 1-0933118-4 5-30 0-1801065-1 4-44 0-2141576-4 2-5 0-2177588-2 2-4 1-0953118-4 5-30 0-1801065-1 7-1 0-2177367-1 2-4 0-2177588-3 2-1 1-0953118-4 5-30 0-1801065-1 7-1 0-2177367-2 2-4 0-2177588-3 2-4 1-0953118-4 5-30 0-1801268-1 7-1 0-2177367-3 2-10 0-2177588-3 2-12 1-0953264-1 4-45 0-1801269-2 7-1 0-2177367-3 2-14 0-2177588-3 2-14 1-0953382-1 4-25 0-1801317-4 5-45 0-2177367-3 2-14 0-2177588-3 2-14 1-0953382-1 4-25 0-1801317-4 5-45 0-2177367-3 2-14 0-2177588-3 2-14 1-0953382-1 4-25 0-1801317-4 5-45 0-2177367-3 2-14 0-2177588-3 2-14 1-0953382-1 4-25 0-1801337-4 5-45 0-2177367-3 2-14 0-2177588-3 2-14 1-0953382-1 4-25 0-1801337-4 5-45 0-2177367-3 2-14 0-2177588-3 2-14 1-0953382-1 4-25 0-1807338-3 4-25 0-1807338-3 4-25 0-1807338-3 4-25 0-1807338-3 4-25 0-1807338-3 4-25 0-1807338-3 4-25 0-1807338-3 4-25 0-1807338	0-1743282-1	3-57	0-2112594-1	6-3	0-2177586-4	2-10	1-0185904-2	5-16
0-1745000-1 3-58	0-1743284-1	3-61	0-2112594-2	6-3	0-2177587-1	2-3	1-0284272-0	7-8
0-1745000-3 3-54	0-1743386-1	3-62	0-2141466-1	6-2	0-2177587-1	2-7	1-0284272-9	7-8
0-1745000-4 3-54 0-2141467-3 6-1 0-2177587-2 2-7 1-0368231-2 5-46 0-1745034-1 5-4 0-2141576-1 2-5 0-2177587-3 2-3 1-0368434-1 7-9 0-1745034-2 5-4 0-2141576-1 2-13 0-2177587-3 2-3 1-0368434-1 7-9 0-1745034-3 5-4 0-2141576-2 2-5 0-2177587-3 2-7 1-0368434-1 7-9 0-1745034-3 5-4 0-2141576-2 2-13 0-2177587-3 2-7 1-0368434-2 4-21 0-1745034-4 5-4 0-2141576-2 2-13 0-2177587-4 2-3 1-0936112-2 3-25 0-1745034-5 5-4 0-2141576-3 2-5 0-2177587-4 2-7 1-0935118-3 5-40 0-1745034-5 5-43 0-2141576-3 2-15 0-2177587-4 2-7 1-0953118-4 5-30 0-1801040-1 5-10 0-2141576-3 2-13 0-2177588-1 2-4 1-0953118-4 5-30 0-1801065-1 4-44 0-2141576-4 2-5 0-2177588-1 2-2 1-0953118-3 5-30 0-1801065-2 4-44 0-2141576-4 2-5 0-2177588-2 2-4 1-0953119-3 5-30 0-1801268-1 7-1 0-2177367-1 2-4 0-2177588-2 2-4 1-0953119-3 5-30 0-1801268-1 7-1 0-2177367-1 2-4 0-2177588-3 2-2 1-0953119-4 5-38 0-1801269-2 7-1 0-2177367-1 2-4 0-2177588-3 2-2 1-0953472-1 5-15 0-1801317-1 5-45 0-2177307-3 2-4 0-2177588-3 2-12 1-0953472-1 5-15 0-1801317-6 5-45 0-2177307-3 2-4 0-2177588-3 2-12 1-0953472-1 5-15 0-1801317-6 5-45 0-2177307-3 2-3 0-2177768-4 2-4 1-0953892-1 4-23 0-1807334-2 5-8 0-2177370-3 2-3 0-2177766-0 2-8 1-0963892-1 4-23 0-1807355-3 5-8 0-2177372-3 2-10 0-2177766-1 2-8 1-0963589-1 4-25 0-1807335-1 1-5 0-2177372-3 2-10 0-2177768-1 2-7 1-096750-1 6-9 0-206330-1 1-10 0-2177419-3 2-5 0-2177768-3 2-10 1-0967581-3 6-21 0-206330-1 1-10 0-2177586-3 2-10 0-2177768-3 2-10 1-0967581-3 6-22 0-206330-1 1-10 0-2177586-3 2-2 0-2177768-3 2-10 1-0967589-1 5-27 0-206356-1 1-10 0-2177586-3 2-10 0-2177768-3 2-10 0-2067598-5 5-21 0-206356-1 1-10 0-2177586-3 2-10 0-2177768-3 2-10 0-2067598-5 5-21	0-1745000-1	3-58	0-2141467-1	6-1	0-2177587-1	2-11	1-0368213-2	5-46
0-1745010-1	0-1745000-3	3-54	0-2141467-2	6-1	0-2177587-2	2-3	1-0368213-9	5-46
0-1745034-1	0-1745000-4	3-54	0-2141467-3	6-1	0-2177587-2	2-7	1-0368231-2	5-46
0-1745034-2	0-1745010-1	7-6	0-2141576-1	2-5	0-2177587-2	2-11	1-0368231-9	5-46
0-1745034-3	0-1745034-1	5-4	0-2141576-1	2-13	0-2177587-3	2-3	1-0368434-1	7-9
0-1745034-4 5-4	0-1745034-2	5-4	0-2141576-1	2-9	0-2177587-3	2-7	1-0368434-2	7-9
0-1745034-5	0-1745034-3	5-4	0-2141576-2		0-2177587-3		1-0936119-2	3-25
0-1745034-5	0-1745034-4	5-4	0-2141576-2	2-13	0-2177587-4	2-3	1-0936124-2	4-21
0-1745060-1 5-43 0-2141576-3 2-5 0-2177588-1 2-4 1-0953118-4 5-38 0-1801040-1 5-10 0-2141576-3 2-13 0-2177588-1 2-8 1-0953118-4 5-38 0-1801065-1 4-44 0-2141576-3 2-13 0-217588-1 2-8 1-0953119-3 5-38 0-1801065-2 4-44 0-2141576-4 2-5 0-2177588-1 2-12 1-0953119-3 5-38 0-1801065-2 4-44 0-2141576-4 2-13 0-2177588-2 2-4 1-0953119-4 5-38 0-1801263-1 7-1 0-2177367-0 2-4 0-2177588-2 2-12 1-0953264-1 4-45 0-1801269-1 7-1 0-2177367-1 2-4 0-2177588-3 2-12 1-0953264-2 4-45 0-1801269-2 7-1 0-2177367-2 2-4 0-2177588-3 2-12 1-0953264-2 4-45 0-1801317-1 5-45 0-2177367-3 2-12 0-2177588-4 2-4 1-0953264-2 5-15 0-1801317-1 5-45 0-2177307-3 2-12 0-2177588-4 2-4 1-0953892-1 4-23 0-1801317-6 5-45 0-2177370-1 2-3 0-2177588-4 2-4 1-0953892-1 4-23 0-1801344-4 4-15 0-2177370-2 2-3 0-2177588-4 2-12 1-0953893-1 4-23 0-1801434-1 4-15 0-2177370-3 2-3 0-2177768-3 2-13 1-0953893-1 4-23 0-1897352-2 5-8 0-2177370-3 2-3 0-2177766-1 2-8 1-0963893-1 4-23 0-1897352-2 5-8 0-2177372-3 2-11 0-2177766-3 2-8 1-0963539-1 4-38 0-1976156-1 1-4 0-2177372-3 2-2 0-2177766-3 2-8 1-0963539-1 4-38 0-1976157-1 1-4 0-2177372-3 2-2 0-2177766-3 2-8 1-0963539-1 4-38 0-1976157-1 1-4 0-2177372-3 2-10 0-2177766-3 2-8 1-0963539-1 4-38 0-1976157-1 1-4 0-2177372-3 2-10 0-2177766-3 2-8 1-0963539-1 4-38 0-1976157-1 1-4 0-2177372-3 2-2 0-2177766-3 2-8 1-0963539-1 4-38 0-1976157-1 1-4 0-2177372-3 2-10 0-2177766-3 2-8 1-0967584-1 6-16 0-2063433-1 1-15 0-2177586-1 2-5 0-2177768-3 2-6 1-0967584-1 6-16 0-2063525-1 1-5 0-2177586-1 2-6 0-2177768-3 2-6 1-0967584-1 6-16 0-2063530-1 1-10 0-2177586-3 2-2 1-0085188-9 5-20 1-0967598-1 5-2 0-2063576-1 1-5 0-2177586-3 2-10 0-2177586-3 2-10 0-2177586-3		5-4					1-0953118-3	5-40
0-1801040-1 5-10 0-2141576-3 2-13 0-2177588-1 2-4 1-0953118-4 5-40 0-1801065-1 4-44 0-2141576-3 2-9 0-2177588-1 2-12 1-0953119-3 5-38 0-1801065-2 4-44 0-2141576-4 2-13 0-2177588-2 2-4 1-0953119-4 5-38 0-1801263-1 7-1 0-2141576-4 2-9 0-2177588-2 2-4 1-0953119-4 5-38 0-1801268-1 7-1 0-2177367-0 2-4 0-2177588-2 2-12 1-0953264-1 4-45 0-1801269-1 7-1 0-2177367-1 2-4 0-2177588-3 2-4 1-0953119-4 5-40 0-1801269-1 7-1 0-2177367-2 2-4 0-2177588-3 2-4 1-0953264-1 4-45 0-1801269-1 7-1 0-2177367-3 2-4 0-2177588-3 2-4 1-0953264-1 4-45 0-1801317-1 5-45 0-2177367-3 2-4 0-2177588-3 2-12 1-0953264-1 4-23 0-1801317-6 5-45 0-2177370-3 2-12 0-2177588-4 2-4 1-0953282-1 4-23 0-1801317-6 5-45 0-2177370-1 2-3 0-2177588-4 2-4 1-0953892-1 4-23 0-1801434-1 4-15 0-2177370-2 2-3 0-2177588-4 2-4 1-0953893-1 4-23 0-1801434-2 4-15 0-2177370-3 2-3 0-2177748-3 2-13 1-0953893-1 4-25 0-1807344-2 5-8 0-2177370-3 2-3 0-2177766-0 2-8 1-0962692-2 4-30 0-1897355-2 5-8 0-2177372-3 2-2 0-2177766-1 2-8 1-0963539-1 4-30 0-1976156-1 1-4 0-2177372-3 2-2 0-2177766-3 2-8 1-0963539-1 4-30 0-1976156-1 1-4 0-2177372-3 2-2 0-2177766-3 2-8 1-0963539-1 4-38 0-2063041-1 1-5 0-2177372-3 2-10 0-2177766-3 2-8 1-0963539-1 4-38 0-2063041-1 1-5 0-2177419-3 2-5 0-2177766-3 2-7 1-096750-1 6-9 0-2063041-1 1-10 0-2177419-3 2-5 0-2177768-3 2-6 1-0967584-1 6-16 0-2063525-1 1-5 0-2177586-1 2-6 0-2177768-3 2-6 1-0967584-1 6-16 0-2063525-1 1-5 0-2177586-2 2-6 0-2177768-3 2-6 1-0967584-1 6-16 0-2063563-1 1-14 0-2177586-3 2-2 0-2177768-3 2-6 1-0967584-1 6-16 0-2063563-1 1-10 0-2177586-3 2-2 1-0085188-5 5-20 1-0967584-1 5-2 0-20635676-1 1-5 0-2177586-3 2-6 0-0085188-5 5-20 1-0967588-4 5-27	0-1745060-1	5-43	0-2141576-3	2-5	0-2177587-4	II.	1-0953118-4	5-38
0-1801041-1 5-10 0-2141576-3 2-9 0-2177588-1 2-8 1-0953119-3 5-38 0-1801065-2 4-44 0-2141576-4 2-5 0-2177588-2 2-4 1-0953119-3 5-40 0-1801263-1 7-1 0-2141576-4 2-9 0-2177588-2 2-8 1-0953119-4 5-38 0-1801263-1 7-1 0-2177367-0 2-4 0-2177588-2 2-8 1-0953119-4 5-40 0-1801268-1 7-1 0-2177367-0 2-4 0-2177588-3 2-4 1-0953264-1 4-45 0-1801269-2 7-1 0-2177367-1 2-4 0-2177588-3 2-8 1-0953264-1 4-45 0-1801269-2 7-1 0-2177367-3 2-4 0-2177588-3 2-8 1-0953264-2 4-45 0-1801317-1 5-45 0-2177367-3 2-4 0-2177588-3 2-8 1-0953264-2 4-45 0-1801317-6 5-45 0-2177367-3 2-4 0-2177588-3 2-12 1-0953264-2 4-23 0-1801317-9 5-45 0-2177370-0 2-3 0-2177588-4 2-8 1-0953892-1 4-23 0-1801317-9 5-45 0-217730-1 2-3 0-2177588-4 2-12 1-0953893-1 4-25 0-1801434-1 4-15 0-217730-2 2-3 0-2177748-3 2-13 1-0953893-1 4-25 0-1801434-2 4-15 0-2177370-3 2-3 0-2177766-0 2-8 1-0963539-1 4-30 0-1897344-2 5-8 0-2177372-0 2-2 0-2177766-1 2-8 1-0963539-1 4-30 0-1897355-3 5-8 0-2177372-3 2-10 0-2177766-3 2-8 1-0963539-1 4-38 0-1976156-1 1-4 0-2177372-3 2-2 0-2177766-3 2-8 1-0963539-1 4-38 0-1976156-1 1-4 0-2177372-3 2-2 0-2177766-3 2-8 1-0963539-1 4-38 0-1976156-1 1-7 0-2177419-1 2-5 0-2177767-3 2-7 1-0967580-1 4-38 0-2063041-1 1-5 0-2177419-3 2-5 0-2177768-3 2-10 0-217768-3 2-10 0-2063041-1 1-7 0-2177419-3 2-5 0-2177768-3 2-6 1-0967584-1 6-14 0-2063525-1 1-5 0-2177586-2 2-6 0-2177768-3 2-6 1-0967584-3 6-16 0-2063525-1 1-5 0-2177586-3 2-2 0-2177768-3 2-6 1-0967584-3 6-16 0-2063525-1 1-5 0-2177586-3 2-2 0-2177768-3 2-6 1-0967584-3 6-16 0-2063525-1 1-5 0-2177586-3 2-2 0-2177768-3 2-6 1-0967584-3 6-16 0-2063525-1 1-5 0-2177586-3 2-2 0-2177768-3 2-6 1-0967588-5 5-2 0-2067585-	0-1801040-1	5-10	0-2141576-3	2-13	0-2177588-1	2-4	1-0953118-4	5-40
0-1801065-1 4-44 0-2141576-4 2-5 0-2177588-1 2-12 1-0953119-3 5-40 0-1801065-2 4-44 0-2141576-4 2-13 0-2177588-2 2-4 1-0953119-4 5-38 0-1801263-1 7-1 0-2177367-0 2-4 0-2177588-2 2-12 1-0953264-1 4-45 0-1801269-1 7-1 0-2177367-1 2-4 0-2177588-3 2-4 1-0953264-1 4-45 0-1801269-2 7-1 0-2177367-1 2-4 0-2177588-3 2-4 1-0953264-2 4-45 0-180137-1 5-45 0-2177367-3 2-4 0-2177588-3 2-12 1-0953264-2 4-45 0-1801317-4 5-45 0-2177367-3 2-4 0-2177588-3 2-12 1-0953472-2 5-15 0-1801317-6 5-45 0-217730-0 2-3 0-2177588-4 2-4 1-0953892-1 4-25 0-1801317-9 5-45 0-2177370-1 2-3 0-2177588-4 2-8 1-0953892-1 4-25 0-1801434-1 4-15 0-2177370-2 2-3 0-2177748-3 2-12 1-0953893-1 4-25 0-1801434-2 4-15 0-2177370-3 2-3 0-2177766-0 2-8 1-0962692-2 4-30 0-1897355-3 5-8 0-2177372-1 2-2 0-2177766-3 2-8 1-0963539-1 4-38 0-1976156-1 1-4 0-2177372-3 2-10 0-2177766-3 2-8 1-0963539-1 4-38 0-1976156-1 1-4 0-2177372-3 2-10 0-2177767-3 2-7 1-0967570-1 6-9 0-2063041-1 1-5 0-2177419-3 2-5 0-2177768-3 2-1 1-0967570-1 6-9 0-2063041-1 1-10 0-2177419-3 2-5 0-21777768-3 2-6 1-0967584-1 6-16 0-2063525-1 1-5 0-2177586-2 2-6 0-2177768-3 2-6 1-0967584-1 6-16 0-2063529-1 1-5 0-2177586-2 2-6 0-2177768-3 2-6 1-0967587-3 6-22 0-2063563-1 1-14 0-2177419-3 2-5 0-2177768-3 2-6 1-0967588-1 6-16 0-2063529-1 1-5 0-2177586-2 2-6 0-2177768-3 2-6 1-0967588-3 6-20 0-2063529-1 1-5 0-2177586-2 2-6 0-2177768-3 2-6 1-0967588-3 6-20 0-2063526-1 1-7 0-2177586-2 2-6 1-0085188-5 5-20 1-0967598-5 5-21 0-2063576-1 1-10 0-2177586-3 2-10 1-0085188-5 5-20 1-0967598-5 5-21 0-2063576-1 1-10 0-2177586-3 2-10 1-0085188-9 5-20 1-0967598-5 5-21 0-2063576-1 1-10 0-2177586-3 2-10 1-0085788-5 5-20 1-0967598-5 5						2-8		5-38
0-1801065-2	1					II.		
0-1801263-1 7-1								
0-1801268-1 7-1								
0-1801269-1						II.		
0-1801269-2		7-1		2-4				
0-1801317-1								
0-1801317-4 5-45 0-2177367-3 2-12 0-2177588-4 2-4 1-0953892-1 4-23 0-1801317-6 5-45 0-2177370-0 2-3 0-2177588-4 2-8 1-0953892-1 4-25 0-1801317-9 5-45 0-2177370-1 2-3 0-2177588-4 2-12 1-0953893-1 4-23 0-1801434-1 4-15 0-2177370-2 2-3 0-2177748-3 2-13 1-0953893-1 4-25 0-1801434-2 4-15 0-2177370-3 2-3 0-2177748-3 2-9 1-0962692-2 4-30 0-1897344-2 5-8 0-2177370-3 2-11 0-2177766-0 2-8 1-0962692-2 4-33 0-1897352-2 5-8 0-2177372-0 2-2 0-2177766-1 2-8 1-0963539-1 4-38 0-1897355-3 5-8 0-2177372-1 2-2 0-2177766-2 2-8 1-0963539-1 4-38 0-1976156-1 1-4 0-2177372-2 2-2 0-2177766-3 2-8 1-0963539-1 4-38 0-1976157-1 1-4 0-2177372-3 2-2 0-2177766-3 2-12 1-0963540-1 4-38 0-2063041-1 1-5 0-2177372-3 2-10 0-2177767-0 2-7 1-0967570-1 6-5 0-2063041-1 1-9 0-2177419-0 2-5 0-2177767-2 2-7 1-0967570-1 6-9 0-2063041-1 1-10 0-2177419-2 2-5 0-2177767-3 2-7 1-0967570-1 6-9 0-2063433-1 1-14 0-2177419-3 2-5 0-2177768-0 2-6 1-0967584-1 6-14 0-2063525-1 1-5 0-2177586-1 2-2 0-2177768-3 2-6 1-0967584-3 6-16 0-2063525-1 1-5 0-2177586-1 2-2 0-2177768-3 2-6 1-0967587-3 6-20 0-2063503-1 1-5 0-2177586-2 2-2 0-2177768-3 2-6 1-0967587-3 6-20 0-2063503-1 1-5 0-2177586-2 2-2 0-2177768-3 2-6 1-0967587-3 6-20 0-2063503-1 1-5 0-2177586-2 2-6 1-0085188-1 5-20 1-0967598-5 5-27 0-2063563-1 1-14 0-2177586-3 2-6 1-0085188-9 5-20 1-0967598-5 5-21 0-2063563-1 1-15 0-2177586-3 2-6 1-0085188-9 5-20 1-0967598-5 5-21 0-2063563-1 1-15 0-2177586-3 2-6 1-0085188-9 5-20 1-0967598-5 5-21 0-2063563-1 1-10 0-2177586-3 2-6 1-0085188-9 5-20 1-0967598-5 5-21 0-2063563-1 1-10 0-2177586-3 2-6 1-0085188-9 5-20 1-0967598-5 5-27 0-2063563-1 1-10 0-2177586-3 2-6 1-0085188-9 5-20 1-0967598-5 5-2	1					II.		
0-1801317-6 5-45 0-2177370-0 2-3 0-2177588-4 2-8 1-0953892-1 4-25 0-1801317-9 5-45 0-2177370-1 2-3 0-2177588-4 2-12 1-0953893-1 4-23 0-1801434-1 4-15 0-2177370-2 2-3 0-2177748-3 2-13 1-0953893-1 4-25 0-1897344-2 5-8 0-2177370-3 2-3 0-2177766-0 2-8 1-0962692-2 4-33 0-1897355-2 5-8 0-2177372-0 2-2 0-2177766-1 2-8 1-0963539-1 4-30 0-1987355-3 5-8 0-2177372-1 2-2 0-2177766-2 2-8 1-0963539-1 4-38 0-1976156-1 1-4 0-2177372-3 2-2 0-2177766-3 2-8 1-0963539-1 4-38 0-1976157-1 1-4 0-2177372-3 2-2 0-2177766-3 2-8 1-0963539-2 4-38 0-2063041-1 1-5 0-2177372-3 2-10 0-2177766-3 2-7 1-0967501-3 6-21 0-2063041-1 1-7								
0-1801317-9 5-45 0-2177370-1 2-3 0-2177588-4 2-12 1-0953893-1 4-23 0-1801434-1 4-15 0-2177370-2 2-3 0-2177748-3 2-13 1-0953893-1 4-25 0-1807344-2 5-8 0-2177370-3 2-3 0-2177766-0 2-8 1-0962692-2 4-30 0-1897352-2 5-8 0-2177372-0 2-2 0-2177766-1 2-8 1-0963539-1 4-30 0-1897355-3 5-8 0-2177372-1 2-2 0-2177766-2 2-8 1-0963539-1 4-38 0-1976156-1 1-4 0-2177372-3 2-2 0-2177766-3 2-8 1-0963539-1 4-38 0-1976157-1 1-4 0-2177372-3 2-2 0-2177766-3 2-8 1-0963540-1 4-38 0-2063041-1 1-5 0-21777419-0 2-5 0-2177767-0 2-7 1-0967570-1 6-5 0-2063041-1 1-9 0-2177419-1 2-5 0-2177767-2 2-7 1-0967582-1 4-16 0-2063433-1 1-14								
0-1801434-1 4-15 0-2177370-2 2-3 0-2177748-3 2-13 1-0953893-1 4-25 0-1807344-2 5-8 0-2177370-3 2-3 0-2177766-0 2-8 1-0962692-2 4-30 0-1897352-2 5-8 0-2177372-0 2-2 0-2177766-1 2-8 1-0963539-1 4-30 0-1897355-3 5-8 0-2177372-1 2-2 0-2177766-2 2-8 1-0963539-1 4-30 0-1976156-1 1-4 0-2177372-2 2-2 0-2177766-3 2-8 1-0963539-1 4-38 0-1976157-1 1-4 0-2177372-3 2-2 0-2177766-3 2-8 1-0963539-2 4-38 0-1976157-1 1-4 0-2177372-3 2-2 0-2177766-3 2-8 1-0963539-1 4-38 0-2063041-1 1-5 0-2177372-3 2-10 0-2177760-3 2-7 1-096750-1 6-5 0-2063041-1 1-7 0-2177419-1 2-5 0-2177767-1 2-7 1-096750-1 6-5 0-2063041-1 1-10						II.		
0-1801434-2 4-15 0-2177370-3 2-3 0-2177748-3 2-9 1-0962692-2 4-30 0-1897344-2 5-8 0-2177370-3 2-11 0-2177766-0 2-8 1-0962692-2 4-33 0-1897352-2 5-8 0-2177372-0 2-2 0-2177766-1 2-8 1-0963539-1 4-30 0-1976156-1 1-4 0-2177372-2 2-2 0-2177766-2 2-8 1-0963539-1 4-38 0-1976157-1 1-4 0-2177372-3 2-2 0-2177766-3 2-8 1-0963539-2 4-38 0-1976157-1 1-4 0-2177372-3 2-2 0-2177766-3 2-8 1-0963539-2 4-38 0-2063041-1 1-5 0-2177372-3 2-10 0-2177767-0 2-7 1-0967361-3 6-21 0-2063041-1 1-9 0-2177419-1 2-5 0-2177767-1 2-7 1-0967570-1 6-5 0-2063043-3 1-14 0-2177419-2 2-5 0-2177767-3 2-7 1-0967582-1 4-16 0-2063433-1 1-15								
0-1897344-2 5-8 0-2177370-3 2-11 0-2177766-0 2-8 1-0962692-2 4-33 0-1897352-2 5-8 0-2177372-0 2-2 0-2177766-1 2-8 1-0963539-1 4-30 0-1897355-3 5-8 0-2177372-1 2-2 0-2177766-2 2-8 1-0963539-1 4-38 0-1976156-1 1-4 0-2177372-3 2-2 0-2177766-3 2-8 1-0963539-2 4-38 0-1976157-1 1-4 0-2177372-3 2-2 0-2177766-3 2-8 1-0963539-2 4-38 0-2063041-1 1-5 0-2177372-3 2-10 0-2177767-0 2-7 1-0967361-3 6-21 0-2063041-1 1-9 0-2177419-0 2-5 0-2177767-1 2-7 1-0967570-1 6-5 0-2063041-1 1-10 0-2177419-1 2-5 0-2177767-2 2-7 1-0967570-1 6-9 0-2063433-1 1-14 0-2177419-3 2-5 0-2177767-3 2-1 1-0967584-1 6-16 0-2063525-1 1-5								
0-1897352-2 5-8 0-2177372-0 2-2 0-2177766-1 2-8 1-0963539-1 4-30 0-1897355-3 5-8 0-2177372-1 2-2 0-2177766-2 2-8 1-0963539-1 4-38 0-1976156-1 1-4 0-2177372-2 2-2 0-2177766-3 2-8 1-0963539-2 4-38 0-1976157-1 1-4 0-2177372-3 2-2 0-2177767-0 2-7 1-0963540-1 4-38 0-2063041-1 1-5 0-2177419-0 2-5 0-2177767-1 2-7 1-0967570-1 6-5 0-2063041-1 1-9 0-2177419-1 2-5 0-2177767-2 2-7 1-0967570-1 6-9 0-2063433-1 1-14 0-2177419-3 2-5 0-2177767-3 2-7 1-0967582-1 4-16 0-2063525-1 1-5 0-2177419-3 2-5 0-2177768-0 2-6 1-0967584-1 6-15 0-2063525-1 1-5 0-2177586-1 2-2 0-2177768-0 2-6 1-0967584-3 6-16 0-2063529-1 1-5								
0-1897355-3 5-8 0-2177372-1 2-2 0-2177766-2 2-8 1-0963539-1 4-38 0-1976156-1 1-4 0-2177372-2 2-2 0-2177766-3 2-8 1-0963539-2 4-38 0-1976157-1 1-4 0-2177372-3 2-2 0-2177766-3 2-12 1-0963540-1 4-38 0-2063041-1 1-5 0-2177419-0 2-5 0-2177767-1 2-7 1-0967570-1 6-5 0-2063041-1 1-9 0-2177419-1 2-5 0-2177767-2 2-7 1-0967570-1 6-9 0-2063041-1 1-10 0-2177419-1 2-5 0-2177767-2 2-7 1-0967570-1 6-9 0-2063433-1 1-14 0-2177419-3 2-5 0-2177767-3 2-7 1-0967582-1 4-16 0-2063525-1 1-5 0-2177419-3 2-13 0-2177768-0 2-6 1-0967584-1 6-15 0-2063525-1 1-5 0-2177586-1 2-2 0-2177768-0 2-6 1-0967584-3 6-16 0-2063529-1 1-5								
0-1976156-1 1-4 0-2177372-2 2-2 0-2177766-3 2-8 1-0963539-2 4-38 0-1976157-1 1-4 0-2177372-3 2-2 0-2177766-3 2-12 1-0963540-1 4-38 0-2063041-1 1-5 0-2177372-3 2-10 0-2177767-0 2-7 1-0967570-1 6-5 0-2063041-1 1-7 0-2177419-0 2-5 0-2177767-1 2-7 1-0967570-1 6-5 0-2063041-1 1-9 0-2177419-1 2-5 0-2177767-2 2-7 1-0967570-1 6-9 0-2063433-1 1-14 0-2177419-3 2-5 0-2177767-3 2-11 1-0967584-1 6-14 0-2063433-1 1-15 0-2177419-3 2-13 0-2177768-0 2-6 1-0967584-1 6-15 0-2063525-1 1-5 0-2177586-1 2-2 0-2177768-1 2-6 1-0967584-3 6-16 0-2063529-1 1-5 0-2177586-1 2-6 0-2177768-2 2-6 1-0967587-3 6-20 0-2063529-1 1-10							I	
0-1976157-1 1-4 0-2177372-3 2-2 0-2177766-3 2-12 1-0963540-1 4-38 0-2063041-1 1-5 0-2177372-3 2-10 0-2177767-0 2-7 1-0967361-3 6-21 0-2063041-1 1-7 0-2177419-0 2-5 0-2177767-1 2-7 1-0967570-1 6-5 0-2063041-1 1-9 0-2177419-1 2-5 0-2177767-2 2-7 1-0967570-1 6-9 0-20630433-1 1-14 0-2177419-3 2-5 0-2177767-3 2-11 1-0967584-1 6-14 0-2063433-1 1-15 0-2177419-3 2-13 0-2177768-0 2-6 1-0967584-1 6-15 0-2063525-1 1-5 0-2177586-1 2-2 0-2177768-1 2-6 1-0967584-3 6-16 0-2063529-1 1-5 0-2177586-1 2-6 0-2177768-2 2-6 1-0967584-3 6-16 0-2063529-1 1-5 0-2177586-1 2-6 0-2177768-3 2-6 1-0967587-3 6-20 0-2063529-1 1-10								
0-2063041-1 1-5 0-2177372-3 2-10 0-2177767-0 2-7 1-0967361-3 6-21 0-2063041-1 1-7 0-2177419-0 2-5 0-2177767-1 2-7 1-0967570-1 6-5 0-2063041-1 1-9 0-2177419-2 2-5 0-2177767-3 2-7 1-0967582-1 4-16 0-2063433-1 1-14 0-2177419-3 2-5 0-2177768-0 2-6 1-0967584-1 6-15 0-2063525-1 1-5 0-2177586-1 2-2 0-2177768-0 2-6 1-0967584-1 6-16 0-2063529-1 1-5 0-2177586-1 2-6 0-2177768-2 2-6 1-0967584-3 6-16 0-2063529-1 1-5 0-2177586-1 2-6 0-2177768-3 2-6 1-0967587-3 6-20 0-2063530-1 1-5 0-2177586-2 2-2 0-2177768-3 2-6 1-0967587-3 6-20 0-2063530-1 1-10 0-2177586-2 2-2 0-2177768-3 2-10 1-0967587-3 6-22 0-2063530-1 1-10						II.		
0-2063041-1 1-7 0-2177419-0 2-5 0-2177767-1 2-7 1-0967570-1 6-5 0-2063041-1 1-9 0-2177419-1 2-5 0-2177767-2 2-7 1-0967570-1 6-9 0-2063041-1 1-10 0-2177419-2 2-5 0-2177767-3 2-7 1-0967582-1 4-16 0-2063433-1 1-14 0-2177419-3 2-5 0-2177768-0 2-6 1-0967584-1 6-14 0-2063525-1 1-5 0-2177586-1 2-2 0-2177768-0 2-6 1-0967584-1 6-16 0-2063525-1 1-7 0-2177586-1 2-6 0-2177768-2 2-6 1-0967584-3 6-16 0-2063529-1 1-5 0-2177586-1 2-10 0-2177768-3 2-6 1-0967587-3 6-20 0-2063529-1 1-10 0-2177586-2 2-2 0-2177768-3 2-10 1-0967587-3 6-20 0-2063530-1 1-5 0-2177586-2 2-6 1-0085188-1 5-20 1-0967598-1 5-27 0-2063563-1 1-14		1-5		2-10				
0-2063041-1 1-9 0-2177419-1 2-5 0-2177767-2 2-7 1-0967570-1 6-9 0-2063041-1 1-10 0-2177419-2 2-5 0-2177767-3 2-7 1-0967582-1 4-16 0-2063433-1 1-14 0-2177419-3 2-5 0-2177768-0 2-6 1-0967584-1 6-14 0-2063525-1 1-5 0-2177586-1 2-2 0-2177768-0 2-6 1-0967584-1 6-16 0-2063525-1 1-7 0-2177586-1 2-2 0-2177768-2 2-6 1-0967584-3 6-16 0-2063529-1 1-5 0-2177586-1 2-6 0-2177768-3 2-6 1-0967587-3 6-20 0-2063529-1 1-10 0-2177586-1 2-10 0-2177768-3 2-6 1-0967587-3 6-20 0-2063530-1 1-5 0-2177586-2 2-2 0-2177768-3 2-10 1-0967598-1 5-27 0-2063530-1 1-10 0-2177586-2 2-6 1-0085188-1 5-20 1-0967598-5 5-21 0-2063576-1 1-5								
0-2063041-1 1-10 0-2177419-2 2-5 0-2177767-3 2-7 1-0967582-1 4-16 0-2063433-1 1-14 0-2177419-3 2-5 0-2177768-0 2-6 1-0967584-1 6-14 0-2063525-1 1-5 0-2177586-1 2-2 0-2177768-0 2-6 1-0967584-1 6-16 0-2063525-1 1-7 0-2177586-1 2-2 0-2177768-2 2-6 1-0967584-3 6-16 0-2063529-1 1-5 0-2177586-1 2-10 0-2177768-3 2-6 1-0967587-3 6-20 0-2063529-1 1-10 0-2177586-2 2-2 0-2177768-3 2-10 1-0967587-3 6-20 0-2063530-1 1-5 0-2177586-2 2-2 0-2177768-3 2-10 1-0967598-1 5-27 0-2063530-1 1-10 0-2177586-2 2-6 1-0085188-1 5-20 1-0967598-4 5-27 0-2063576-1 1-5 0-2177586-3 2-2 1-0085188-9 5-20 1-0967598-5 5-21 0-2063576-1 1-10<	0-2063041-1		0-2177419-1			II.	I	
0-2063433-1 1-14 0-2177419-3 2-5 0-2177767-3 2-11 1-0967584-1 6-14 0-2063433-1 1-15 0-2177419-3 2-13 0-2177768-0 2-6 1-0967584-1 6-15 0-2063525-1 1-5 0-2177586-1 2-2 0-2177768-1 2-6 1-0967584-1 6-16 0-2063525-1 1-7 0-2177586-1 2-6 0-2177768-2 2-6 1-0967584-3 6-16 0-2063529-1 1-5 0-2177586-1 2-10 0-2177768-3 2-6 1-0967587-3 6-20 0-2063529-1 1-10 0-2177586-2 2-2 0-2177768-3 2-10 1-0967587-3 6-22 0-2063530-1 1-5 0-2177586-2 2-6 1-0085188-1 5-20 1-0967598-1 5-27 0-2063563-1 1-14 0-2177586-3 2-2 1-0085188-5 5-20 1-0967598-5 5-21 0-2063576-1 1-5 0-2177586-3 2-6 1-0085188-9 5-20 1-0967598-5 5-27 0-2063576-1 1-1	0-2063041-1					II.		
0-2063433-1 1-15 0-2177419-3 2-13 0-2177768-0 2-6 1-0967584-1 6-15 0-2063525-1 1-5 0-2177586-1 2-2 0-2177768-1 2-6 1-0967584-1 6-16 0-2063525-1 1-7 0-2177586-1 2-6 0-2177768-2 2-6 1-0967584-3 6-16 0-2063529-1 1-5 0-2177586-1 2-10 0-2177768-3 2-6 1-0967587-3 6-20 0-2063529-1 1-10 0-2177586-2 2-2 0-2177768-3 2-10 1-0967587-3 6-22 0-2063530-1 1-5 0-2177586-2 2-6 1-0085188-1 5-20 1-0967598-1 5-27 0-2063563-1 1-14 0-2177586-3 2-2 1-0085188-5 5-20 1-0967598-5 5-21 0-2063576-1 1-5 0-2177586-3 2-6 1-0085188-9 5-20 1-0967598-5 5-27 0-2063576-1 1-10 0-2177586-3 2-6 1-0085188-9 5-20 1-0967598-5 5-27 0-2063576-1 1-1			0-2177419-3					
0-2063525-1 1-5 0-2177586-1 2-2 0-2177768-1 2-6 1-0967584-1 6-16 0-2063525-1 1-7 0-2177586-1 2-6 0-2177768-2 2-6 1-0967584-3 6-16 0-2063529-1 1-5 0-2177586-1 2-10 0-2177768-3 2-6 1-0967587-3 6-20 0-2063529-1 1-10 0-2177586-2 2-2 0-2177768-3 2-10 1-0967587-3 6-22 0-2063530-1 1-5 0-2177586-2 2-6 1-0085188-1 5-20 1-0967598-1 5-27 0-2063563-1 1-14 0-2177586-3 2-2 1-0085188-5 5-20 1-0967598-5 5-21 0-2063576-1 1-5 0-2177586-3 2-6 1-0085188-9 5-20 1-0967598-5 5-27 0-2063576-1 1-10 0-2177586-3 2-6 1-0085188-9 5-20 1-0967598-5 5-27 0-2063576-1 1-10 0-2177586-3 2-10 1-0185226-3 5-12 1-0967616-1 6-20	0-2063433-1	1-15	0-2177419-3	2-13	0-2177768-0		1-0967584-1	6-15
0-2063525-1 1-7 0-2177586-1 2-6 0-2177768-2 2-6 1-0967584-3 6-16 0-2063529-1 1-5 0-2177586-1 2-10 0-2177768-3 2-6 1-0967587-3 6-20 0-2063529-1 1-10 0-2177586-2 2-2 0-2177768-3 2-10 1-0967587-3 6-22 0-2063530-1 1-5 0-2177586-2 2-6 1-0085188-1 5-20 1-0967598-1 5-27 0-2063530-1 1-10 0-2177586-2 2-10 1-0085188-2 5-20 1-0967598-4 5-27 0-2063563-1 1-14 0-2177586-3 2-2 1-0085188-5 5-20 1-0967598-5 5-21 0-2063576-1 1-5 0-2177586-3 2-6 1-0085188-9 5-20 1-0967598-5 5-27 0-2063576-1 1-10 0-2177586-3 2-10 1-0185226-3 5-12 1-0967616-1 6-20	1		0-2177586-1			II.		
0-2063529-1 1-5 0-2177586-1 2-10 0-2177768-3 2-6 1-0967587-3 6-20 0-2063529-1 1-10 0-2177586-2 2-2 0-2177768-3 2-10 1-0967587-3 6-22 0-2063530-1 1-5 0-2177586-2 2-6 1-0085188-1 5-20 1-0967598-1 5-27 0-2063530-1 1-10 0-2177586-2 2-10 1-0085188-2 5-20 1-0967598-4 5-27 0-2063563-1 1-14 0-2177586-3 2-2 1-0085188-5 5-20 1-0967598-5 5-21 0-2063576-1 1-5 0-2177586-3 2-6 1-0085188-9 5-20 1-0967598-5 5-27 0-2063576-1 1-10 0-2177586-3 2-10 1-0185226-3 5-12 1-0967616-1 6-20	0-2063525-1	1-7	0-2177586-1	2-6			1-0967584-3	6-16
0-2063529-1 1-10 0-2177586-2 2-2 0-2177768-3 2-10 1-0967587-3 6-22 0-2063530-1 1-5 0-2177586-2 2-6 1-0085188-1 5-20 1-0967598-1 5-27 0-2063530-1 1-10 0-2177586-2 2-10 1-0085188-2 5-20 1-0967598-4 5-27 0-2063563-1 1-14 0-2177586-3 2-2 1-0085188-5 5-20 1-0967598-5 5-21 0-2063576-1 1-5 0-2177586-3 2-6 1-0085188-9 5-20 1-0967598-5 5-27 0-2063576-1 1-10 0-2177586-3 2-10 1-0185226-3 5-12 1-0967616-1 6-20								
0-2063530-1 1-10 0-2177586-2 2-10 1-0085188-2 5-20 1-0967598-4 5-27 0-2063563-1 1-14 0-2177586-3 2-2 1-0085188-5 5-20 1-0967598-5 5-21 0-2063576-1 1-5 0-2177586-3 2-6 1-0085188-9 5-20 1-0967598-5 5-27 0-2063576-1 1-10 0-2177586-3 2-10 1-0185226-3 5-12 1-0967616-1 6-20			0-2177586-2	2-2		II.	1-0967587-3	6-22
0-2063530-1 1-10 0-2177586-2 2-10 1-0085188-2 5-20 1-0967598-4 5-27 0-2063563-1 1-14 0-2177586-3 2-2 1-0085188-5 5-20 1-0967598-5 5-21 0-2063576-1 1-5 0-2177586-3 2-6 1-0085188-9 5-20 1-0967598-5 5-27 0-2063576-1 1-10 0-2177586-3 2-10 1-0185226-3 5-12 1-0967616-1 6-20	0-2063530-1	1-5	0-2177586-2	2-6	1-0085188-1	5-20	1-0967598-1	5-27
0-2063563-1 1-14 0-2177586-3 2-2 1-0085188-5 5-20 1-0967598-5 5-21 0-2063576-1 1-5 0-2177586-3 2-6 1-0085188-9 5-20 1-0967598-5 5-27 0-2063576-1 1-10 0-2177586-3 2-10 1-0185226-3 5-12 1-0967616-1 6-20								
0-2063576-1 1-5 0-2177586-3 2-6 1-0085188-9 5-20 1-0967598-5 5-27 0-2063576-1 1-10 0-2177586-3 2-10 1-0185226-3 5-12 1-0967616-1 6-20								
0-2063576-1 1-10 0-2177586-3 2-10 1-0185226-3 5-12 1-0967616-1 6-20								
						II.		
	0-2112593-1				1-0185226-4	5-12		6-20
0-2112593-2 6-4 0-2177586-4 2-6 1-0185740-2 4-12 1-0967616-3 6-22								



Part Number	Page	Part Number	Page	Part Number	Page	Part Number	Page
1-0967640-1	6-14	1-1452350-1	1-15	1-1743386-3	3-62	2-0968700-1	3-7
1-0967640-1	6-16	1-1452368-1	5-30	1-1743386-6	3-62	2-0968700-1	3-10
1-0967640-1	6-17	1-1452368-4	5-30	1-1801065-1	4-44	2-0968720-2	5-29
1-0967640-1	6-18	1-1534013-1	3-55	1-1801065-2	4-44	2-1241370-3	3-36
1-0967640-1	6-19	1-1534095-1	4-47	1-1801263-1	7-1	2-1355154-1	4-30
1-0967642-1	6-10	1-1534096-1	4-1	1-2112449-1	1-4	2-1355154-1	4-37
1-0967644-1	6-6	1-1534096-2	4-1	1-2112449-2	1-4	2-1355350-1	4-30
1-0967646-1	4-18	1-1534097-1	4-24	1-2177367-3	2-12	2-1394067-1	4-50
1-0967657-1	6-14	1-1534097-2	4-24	1-2177367-3	2-4	2-1418939-1	5-49
1-0967657-1	6-19	1-1534099-1	4-47	1-2177370-3	2-11	2-1418939-9	5-49
1-0967658-1	3-60	1-1534113-1	3-1	1-2177370-3	2-3	2-1534229-1	6-23
1-0967742-1	5-31	1-1534113-1	3-3	1-2177372-3	2-10	2-1534229-2	6-23
1-0968291-2	3-34	1-1534150-1	3-17	1-2177372-3	2-2	2-1564011-2	3-42
1-0968322-1	5-42	1-1534150-1	3-23	1-2177419-3	2-13	2-1703930-1	1-4
1-0968325-3	5-9	1-1534155-1	3-1	1-2177419-3	2-5	2-1703930-2	1-4
1-0968326-1	5-9	1-1534155-1	3-3	1-2177748-3	2-13	2-1703938-1	5-51
1-0968636-2	3-66	1-1534157-1	3-17	1-2177748-3	2-9	2-1703938-1	5-52
1-0968684-1	4-49	1-1534157-1	3-23	1-2177766-3	2-12	2-1703941-1	5-51
1-0968696-3	3-21	1-1534171-1	3-64	1-2177766-3	2-8	2-1718333-1	3-2
1-0968699-1	3-2	1-1534229-1	6-23	1-2177767-3	2-11	2-1718333-1	3-4
1-0968699-1	3-4	1-1534840-1	4-7	1-2177767-3	2-7	2-1718346-1	3-7
1-0968700-1	3-7	1-1563872-1	6-21	1-2177768-3	2-10	2-1718346-1	3-10
1-0968700-1	3-10	1-1564011-2	3-42	1-2177768-3	2-6	2-1743336-1	5-52
1-0968720-1	5-29	1-1564012-3	3-55	2-0085188-1	5-20	2-1743336-9	5-52
1-0968720-2	5-29	1-1564012-3	3-59	2-0085188-9	5-20	2-2112449-1	1-4
1-0968720-3	5-29	1-1564013-1	3-59	2-0284272-0	7-8	2-2112449-2	1-4
1-0968811-4	6-17	1-1703930-1	1-4	2-0284272-3	7-8	2-2112594-1	6-3
1-1241370-3	3-36	1-1703930-2	1-4	2-0284272-7	7-8	2-2112594-2	6-3
1-1355035-1	5-41	1-1703938-1	5-51	2-0284272-9	7-8	2-2177367-3	2-12
1-1355154-1	4-30	1-1703938-1	5-52	2-0953892-1	4-23	2-2177367-3	2-4
1-1355154-1	4-37	1-1703941-1	5-51	2-0953892-1	4-25	2-2177370-3	2-11
1-1355350-1	4-30	1-1703942-1	5-51	2-0953893-1	4-23	2-2177370-3	2-3
1-1355897-1	3-28	1-1718333-1	3-2	2-0953893-1	4-25	2-2177372-3	2-10
1-1379165-3 1-1379165-5	3-27 3-27	1-1718333-1 1-1718346-1	3-4	2-0962692-2	4-30 4-33	2-2177372-3 2-2177419-3	2-2
1-1379165-6	3-27	1-1718346-1	3-7 3-10	2-0962692-2 2-0967361-3	6-21	2-2177419-3	2-13 2-5
1-1379913-1	3-27 4-48	1-1718346-1	3-10	2-0967587-3	6-22	2-2177419-3	2-3 2-13
1-1379913-1	4-46 4-48	1-1718346-3	3-11	2-0967616-1	6-22	2-2177748-3	2-13 2-9
1-1394067-1	4-46	1-1719039-7	4-17	2-0967640-1	6-14	2-2177746-3	2- 9 2-12
1-1394155-4	5-42	1-1743218-3	3-26	2-0967642-1	6-10	2-2177766-3	2-12
1-1394172-1	3-42	1-1743210-3	3-20	2-0967642-2	6-10	2-2177767-3	2-0 2-11
1-1418463-9	6-5	1-1743282-3	3-57	2-0967644-1	6-6	2-2177767-3	2-7
1-1418463-9	6-9	1-1743282-6	3-57	2-0968291-2	3-34	2-2177768-3	2-10
1-1418775-1	3-30	1-1743284-2	3-61	2-0968322-1	5-42	2-2177768-3	2-10
1-1418778-1	3-30	1-1743284-3	3-61	2-0968326-1	5-9	3-0284272-0	7-8
1-1418784-1	3-40	1-1743284-6	3-61	2-0968636-2	3-66	3-0284272-7	7-8
1-1418939-1	5-49	1-1743234-0	5-52	2-0968696-3	3-00	3-0254272-7	4-23
1-1418939-9	5-49	1-1743336-9	5-52	2-0968699-1	3-21	3-0953892-1	4-25 4-25
1-1452058-1	1-15	1-1743386-2	3-62	2-0968699-1	3-4	3-0953893-1	4-23
	. 10		3 02		0 7	0 0000000 1	7 20




Part Number	Page
3-0953893-1	4-25
3-0967616-1	6-20
3-0967618-1	4-43
3-0967618-2	4-43
3-0967644-1	6-6
3-0968636-2	3-66
3-0968696-2	3-18
3-0968696-2	3-21
3-0968700-1	3-7
3-0968700-1	3-10
3-1355154-1	4-30
3-1355154-1	4-37
3-1355397-3	3-18
3-1355397-3	3-21
3-1418939-1	5-49
3-1418939-9	5-49
3-1534903-1	7-7
3-1534903-2	7-7
3-1534903-3	7-7
3-1534903-5	7-7
3-1534904-1	7-15
3-1534904-2	7-15
3-1534904-3	7-15
3-1534904-4	7-15
3-1534904-5	7-15
3-1579001-5	1-5
3-1579001-5	1-7
3-1718333-1	3-2
3-1718346-1	3-7
3-1718346-1	3-10
3-1743336-1	5-52
3-1743336-9	5-52
3-2112594-1	6-3
3-2112594-2	6-3
3-2177367-3	2-12
3-2177367-3	2-4
3-2177370-3	2-11
3-2177370-3	2-3
3-2177372-3	2-10
3-2177372-3	2-2
3-2177419-3	2-13
3-2177419-3	2-5
3-2177748-3	2-13
3-2177766-3	2-12
3-2177766-3	2-8
3-2177767-3	2-11
3-2177767-3	2-7
3-2177768-3	2-10
3-2177768-3	2-6

Part Number	Page
4-0284272-0	7-8
4-0953892-1	4-23
4-0953892-1	4-25
4-0953893-1	4-23
4-0953893-1	4-25
4-0968636-2	3-66
4-0968696-3	3-18
4-0968696-3	3-21
4-1718333-1	3-2
4-1718346-1	3-7
4-1718346-1	3-11
4-1743336-1	5-52
4-1743336-9	5-52
4-2112594-1	6-3
4-2112594-2	6-3
5-0928999-1	1-5
5-0928999-5	1-5
5-0928999-6	1-5
5-0962885-1	1-5
5-0962885-5	1-5
5-0962885-6	1-5
5-0962886-1	1-10
5-0962886-2	1-10
5-0963715-1	1-10
5-0963715-5	1-5
5-0963715-6	1-5
5-0963716-1	1-10
5-0963716-2	1-10
5-0965906-1	1-10
5-0965906-5	1-5
5-0965906-6	1-5
5-0965908-1	1-10
5-0965908-2	1-10
5-0967642-1	6-10
5-0968220-1	1-7
5-0968220-5	
	1-7
5-0968221-1	1-7
5-0968221-5	1-7
5-0968696-3	3-21
5-1241918-1	1-9
5-1241920-1	1-9
5-1355397-3	3-18
5-1355397-3	3-21
5-1355730-1	3-13
5-1579001-1	1-5
5-1579001-1	1-10
5-1579001-2	1-10
5-1743336-1	5-52
5-1743336-9	5-52

Page
6-3
6-3
1-10
1-10
6-22
4-35
4-35
5-52
5-52
6-9
6-16
6-22
6-16
6-6
5-52
5-52
3-56
5-29
7-15
3-2
3-7



Engineering Notes



Catalog 1307999-3 Revised 10-2012



Disclaimer and Trademarks

Disclaimer

While TE has made every reasonable effort to ensure the accuracy of the information in this catalog, TE does not guarantee that it is error-free, nor does TE make any other representation, warranty or guarantee that the information is accurate, correct, reliable or current. TE reserves the right to make any adjustments to the information contained herein at any time without notice. TE expressly disclaims all implied warranties regarding the information contained herein, including, but not limited to, any implied warranties of merchantability or fitness for a particular purpose. The dimensions in this catalog are for reference purposes only and are subject to change without notice. Specifications are subject to change without notice. Consult TE for the latest dimensions and design specifications.

www.te.com www.te.com/automotive www.te.com/automotive/most

AMP, AMP 3/K-40, AMP 5/K-40, MQS, NanoMQS, Raychem, SOLARLOK, TE Connectivity and TE connectivity (logo) are trademarks.


MOST, TopWin, ALPHA and ZETA are trademarks.

Other products, logos and company names mentioned herein may be trademarks of their respective owners.

Copyright 2012. Tyco Electronics AMP GmbH a TE Connectivity Ltd. company, AMPèrestr. 12–14, 64625 Bensheim / Germany



Engineering Notes





AUTOMOTIVE

Americas

Argentina - Buenos Aires Phone: +54-11-4733-2202 +54-11-4733-2250

Brasil - São Paulo Phone: +55-11-2103-6105 +55-11-2103-6204

Chile - Santiago Phone: +56-2-345-0300 +56-2-223-1477

Canada - Toronto Phone: +1-905-475-6222 Fax: +1-905-474-5520 Product Information Center: Phone: +1-905-470-4425 Fax: +1-905-474-5525

Colombia - Bogotá (Venezuela/Ecuador) Phone: +57-1-319-8999 +57-1-319-8989 Mexico - Mexico City Phone: +52-55-1106-0800 +01-800-733-8926 +52-55-1106-0910

For Latin/South American Countries not shown

Phone: +54-11-4733-2015 Fax: +54-11-4733-2083 **United States**

Harrisburg, PA Phone: +1-717-564-0100 +1-717-986-7575 **Product Information Center:** Phone: +1-800-522-6752 Fax: +1-717-986-7575

Asia/Pacific

Australia - Sydney Phone: +61-2-9554-2600 +61-2-9502-2556 **Product Information Center:** Phone: +61-2-9840-8200 +61-2-9634-6188

Indonesia - Jakarta Phone: +65-6482-0311 +65-6482-1012

Japan - Kawasaki, Kanagawa Phone: +81-44-844-8111 +81-44-812-3207 Fax:

Korea - Seoul

Phone: +82-2-3415-4500 +82-2-3486-3810 Fax:

Malaysia - Kuala Lumpur Phone: +60-3-7805-3055 +60-3-7805-3066

New Zealand - Auckland Phone: +64-9-634-4580 +64-9-634-4586 Fax:

Philippines - Makati City Phone: +632-848-0171 +632-867-8661 Fax:

People's Republic of China

Hong Kong

Phone: +852-2738-8731 +852-2735-0243

Shanghai

Phone: +86-21-2407-1588 +86-21-2407-1599

Singapore - Singapore Phone: +65-6482-0311 +65-6482-1012

Taiwan - Taipei

Phone: +886-2-8768-2788 +886-2-8768-2268 Fax:

Thailand - Bangkok Phone: +66-2-955-0500 +66-2-955-0505

Vietnam - Ho Chi Minh City Phone: +84-8-930-5546 Fax: +84-8-930-3443

Europe/Middle East/Africa

Austria - Vienna Phone: +43-1-905-60-0 +43-1-905-60-1333 **Product Information Center:** Phone: +43-1-905-60-1228 +43-1-905-60-1333

Belarus - Minsk Phone: +375-17-237-47-94 +375-17-237-47-94 Fax: **Product Information Center:** Phone: +7-495-790-7902 +7-495-721-1893

Belgium - Kessel-I o Phone: +31-73-6246-246 +31-73-6212-365 Fax. Product Information Center: Phone: +31-73-6246-999 Fax: +31-73-6246-998

Bulgaria - Sofia Phone: +359-2-971-2152 +359-2-971-2153

Czech Republic and Slovakia Czech Republic - Kurim

Phone: +420-541-162-108 +420-541-162-104 Fax: **Product Information Center:** Phone: +420-541-162-113 +420-541-162-104

Denmark - Glostrup Phone: +45-43-48-04-00 +46-8-50-72-50-01 Fax. Product Information Center: Phone: +46-8-50-72-50-20 +46-8-50-72-52-20 Fax:

Egypt - Cairo Phone: +20-2417-7647 +20-2419-2334

Estonia - Tartu Phone: +372-5138-274 Fax: +372-7400-779 Finland - Helsinki Phone: +358-95-12-34-20 +46-8-50-72-50-01 **Product Information Center:**

Phone: +46-8-50-72-50-20 +46-8-50-72-52-20

France - Cergy-Pontoise Cedex Phone: +33-1-3420-8888 +33-1-3420-8800 Fax: Product Information Center: Phone: +33-1-3420-8686 +33-1-3420-8623

France Export Divisions -Cergy-Pontoise Cedex Phone: +33-1-3420-8866 +33-1-3420-8300 Fax:

Germany - Bensheim Phone: +49-6251-133-0 +49-6251-133-1600 Product Information Center: Phone: +49-6251-133-1999 +49-6251-133-1988

Greece - Athens Phone: +30-210-9370-396/397 +30-210-9370-655

Fax:

Hungary - Budapest Phone: +36-1-289-1000 Fax: +36-1-289-1010 Fax: Product Information Center: Phone: +36-1-289-1016 +36-1-289-1017 Fax:

India - Bangalore Phone: +91-80-2854-0800 +91-80-2854-0814

Italy - Collegno (Torino) Phone: +39-011-4012-111 +39-011-4031-116 Fax: Product Information Center: Phone: +39-011-4012-632 +39-011-4028-7632 Fax:

Lithuania and Latvia

Lithuania - Vilnius Phone: +370-5-213-1402 +370-5-213-1403

Netherlands – 's-Hertogenbosch Phone: +31-73-6246-246 Fax: +31-73-6212-365 Product Information Center: Phone: +31-73-6246-999 +31-73-6246-998

Norway - Nesbru Phone: +47-66-77-88-50 +46-8-50-72-50-01 Product Information Center: Phone: +46-8-50-72-50-20 +46-8-50-72-52-20 Fax:

Poland - Warsaw Phone: +48-22-4576-700 Fax: +48-22-4576-720 Product Information Center: Phone: +48-22-4576-704 +48-22-4576-720

Romania - Bucharest Phone: +40-21-311-3479/3596 +40-21-312-0574 Fax:

Russia - Moscow Phone: +7-495-790-7902 +7-495-721-1893 Fax: Product Information Center: Phone: +7-495-790-7902 +7-495-721-1893 Fax:

Russia - Yekaterinburg Phone: +7-343-2531-153 +7-343-2531-152

Russia - Nizhniy Novgorod Phone: +7-831-220-33-05/-06 Fax: +7-831-220-33-39/-40

Slovenia - Ljubljana Phone: +386-1561-3270 +386-1561-3240 Fax:

South Africa - Port Elizabeth Phone: +27-41-503-4500 +27-41-581-0440 Fax:

Spain - Barcelona Phone: +34-93-291-0330 +34-93-201-7879 Product Information Center: Phone: +34-93-291-0366 +34-93-209-1030

Sweden - Upplands Väsby

(Switchboard) Phone: +46-8-50-72-50-00 Fax: +46-8-50-72-50-01 Product Information Center: Phone: +46-8-50-72-50-20 +46-8-50-72-52-20 Fax:

Switzerland - Steinach Phone: +41-71-447-0447 Fax: +41-71-447-0444 **Product Information Center:** Phone: +41-71-447-0447 +41-71-447-0400 Fax:

Turkey - Istanbul

Phone: +90-212-281-8181/2/3 +90-212-282-5130/5430

+90-212-281-8184

Ukraine - Kiev

Phone: +380-44-206-2265 Fax: +380-44-206-2264 **Product Information Center:** Phone: +380-44-206-2265 +380-44-206-2264 Fax:

United Kingdom and Ireland - Swindon

Phone: +44-8706-080208 +44-208-954-6234 Product Information Center: Phone: +44-800-267-666 +44-208-420-8095



Tyco Electronics AMP GmbH a TE Connectivity Ltd. company

AMPèrestrasse 12-14 64625 Bensheim/Germany Phone: +49 (0)6251 133-0 Fax: +49 (0)6251 133-1600

www.te.com www.te.com/automotive www.te.com/automotive/most

Tyco Electronics AMP GmbH certified acc. ISO 14001 and ISO/TS 16949:2002

© 2012 Tyco Electronics AMP GmbH 1307999-3 | Revised 10-2012 | 4M \cdot ST

